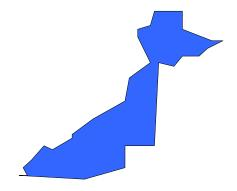
# 2006 Annual Report



# Fulton County Medical Examiner's Office



Prepared by:

Geroncio C. Fajardo, MD,MBA,MS,MS Medical Epidemiologist

Randy L. Hanzlick, MD Chief Medical Examiner

July 1, 2007

#### **Preface**

This Annual Report would not be possible without the dedication and professionalism of the employees who work for the Fulton County Medical Examiner in Atlanta, Georgia. They are:

#### Administrative and Support Personnel

John M. Cross, Deputy Director
Paul Desamours, Operations Manager
Barbara Pringle-Smalls, Administrative Coordinator
Simone Murphy, Medicolegal Transcriptionist
Lynnette Redding, Medicolegal Transcriptionist
Angela Wright, Records and Documents Supervisor
Karleshia Bentley, Administrative Assistant
Dumonder "Reda" Dawson, Administrative Assistant
Shirley Gleaton, Customer Service
Patricia Mossenicas, Customer Service

#### Medical Examiners

Randy Hanzlick, MD, Chief Medical Examiner
Eric Kiesel, MD, PhD, Deputy Chief Medical Examiner
Geoffrey P. Smith, MD, Associate Medical Examiner
Michael Heninger, MD, Associate Medical Examiner
Michele Stauffenberg, MD, Associate Medical Examiner
Karen Sullivan, MD, Forensic Pathologist
Stacey Smith, MD Forensic Pathology Resident
Jason Graham, MD Forensic Pathology Resident

#### **Investigative Staff**

Mark Guilbeau, PhD, DABMDI, Senior ME Investigator/Forensic Anthropologist
Tami Schroder, DABMDI, Senior ME Investigator
Mike Alsip, DABMDI, ME Investigator
Meredith Galloway, ME Investigator
Mary Beth Hauptle, DDS, DABMDI, ME Investigator, Forensic Odontologist
Betty Honey, DABMDI, ME Investigator
Teresa Price, ME Investigator
Mark Ruffin, ME Investigator
Jon Hager, ME Investigator
Laura Salm, ME Investigator
Carrie Notch, ME Investigator
Leon Harrison, ME Investigator

#### Forensic Technical Support

Carlos Evans, Forensic Technician
Charles Love, Technician Supervisor
Angie Fuller, Technician Assistant Supervisor
Candice Russell, Forensic Technician
Tarris Gaskins, Forensic Technician
Kathy Washington, Forensic Technician
Charri Hill, Forensic Technician
Joe Glass, Morgue Attendant
Glenda Buchek, Medical Lab Technician
Mary Burgess, Medicolegal Photographer

#### **Custodial Services**

Walter Williams Tia Baynes Without the above individuals, quality investigation of deaths in Fulton County would not occur, and neither would professional communication with the many agencies and members of the public who are impacted when a death occurs. These employees also care for and maintain a modern facility in which death investigations may be professionally conducted with respect for the dead and at which members of the public, legal, and law enforcement communities can effectively conduct their business.

I thank the Fulton County Medical Examiner employees— each and every one— for their dedication, excellence, and professional quality death investigations conducted for the citizens of Fulton County. We are proud to be a death investigation center fully accredited by the National Association of Medical Examiners.

It is hoped that the information in this report may be useful to public health, public safety, and other policy and program planners who strive to improve the safety and quality of life. Additional data may be available for specialized studies that go beyond the general data presented in this report.

The medical examiner's office and its personnel "speak for the dead" and our office is a place where "death delights to serve the living." It is with a true sense of civic duty and public service that we conduct our death investigations for the community.

It is now 2007 and this Annual report is for calendar year 2006. It is not uncommon for some death cases to take many months to finalize because of extensive testing or the need for investigative information that takes time to obtain. The Report itself takes time to prepare, and must be done while we carry on our usual activities and death investigations, which also take the time of our staff. We hope to continue preparing our annual report by July of each year.

Randy Hanzlick, MD Chief Medical Examiner July 1, 2007

# TABLE OF CONTENTS

| Preface  | 2    |
|--|------|
| Section I. Introduction  | 6    |
| Budget and Staff   | 7    |
| General Response   |      |
| Data Source and Analyses   |      |
| Race/Ethnicity Categories of 2006 Cases  | 8    |
| Section II. All Reported Cases   | . 9  |
| Table 1. Number of cases Accepted (AJ) and Declined (DJ) by Manner of death                | . 9  |
| Table 2. Manner of death by Procedure cross-tabulation for Accepted (Certified) Cases only | 9    |
| Figure 1. Manner of death by Year reported, 1988-2006 certified cases only                 | 10   |
| Figure 2. Number of all deaths reported by month   | 10   |
| Figure 3. Number of all deaths reported by day of the week                                 | . 11 |
| Figure 4. Number of all deaths reported by Time of day                                     | . 11 |
| Figure 5. Number of all deaths reported by Age group                                       |      |
| Figure 6. Number and percentage of all deaths reported by Sex                              | 12   |
| Figure 7. Number of all deaths reported by Race  |      |
| Figure 8. Number and percentage of all deaths reported by Hispanic/Latino ethnicity        | 13   |
| Table 3. Police Jurisdiction by Manner of death cross-tabulation for all reported deaths   | . 14 |
| Section III. Manner of Death: Accident (Non-Traffic)                                       | 15   |
| Figure 9. Number and percentage of certified deaths by Sex                                 |      |
| Figure 10. Number of certified deaths by Age group   | 15   |
| Table 4. Race by Sex Cross-Tabulation of certified deaths                                  | 16   |
| Table 5. Race by Ethnicity Cross-Tabulation of certified deaths                            | 16   |
| Table 6. Number of certified deaths for each Zip Code (Incident)                           | 17   |
| Table 7. Number of certified deaths for each cause of death                                | 18   |
| Table 8. Circumstances for non-traffic accidental deaths, certified deaths                 | 19   |
| Section IV. Manner of Death: Accident (Traffic)  | 26   |
| Figure 11. Number and percentage of certified deaths by Sex                                |      |
| Figure 12. Number of certified deaths by Age group   | 26   |
| Table 9. Race by Sex Cross-Tabulation of certified deaths                                  | 27   |
| Table 10. Race by Ethnicity Cross-Tabulation of certified deaths                           |      |
| Table 11. Number of certified deaths for each Zip Code (Incident)                          | 28   |
| Table 12. Number of certified deaths for each Case Code                                    |      |
| Table 13. Circumstances for road traffic fatalities in 2006, certified deaths              | 29   |
| Section V. Manner of Death: Homicide   | 34   |
| Figure 13. Number and percentage of certified deaths by Sex                                |      |
| Figure 14. Number of certified deaths by Age group   |      |
| Table 14. Race by Sex Cross-Tabulation of certified deaths                                 |      |
| Table 15. Race by Ethnicity Cross-Tabulation of certified deaths                           |      |

| Table 16. Number of certified deaths for each Zip code (Incident)                          | 36 |
|--|----|
| Table 17. Number of certified deaths for each cause of homicide death investigated in 2006 |    |
| Section VI. Manner of Death :Suicide   | 38 |
| Figure 15. Number and percentage of certified deaths by Sex                                |    |
| Figure 16. Number of certified deaths by Age group   |    |
| Table 18. Race by Sex cross-tabulation of certified deaths                                 |    |
| Table 19. Race by Ethnicity cross-tabulation of certified deaths                           |    |
| Table 20. Number of certified deaths for each Zip Code (Incident)                          |    |
| Table 21. Number of certified deaths for each method of suicide                            |    |
| Section VII. Manner of Death: Undetermined   | 42 |
| Figure 17. Number and percentage of certified deaths by                                    |    |
| Figure 18. Number of certified deaths by Age group   |    |
| Table 22. Race by Sex cross-tabulation of certified deaths                                 |    |
| Table 23. Race by Ethnicity cross-tabulation of certified deaths                           |    |
| Table 24. Number of certified deaths for each Zip Code (Incident)                          |    |
| Table 25. Number of certified deaths for each case code                                    |    |
| Section VIII. Manner of Death: Natural   | 45 |
| Figure 19. Number and percentage of certified deaths by Sex                                |    |
| Figure 20. Number of certified deaths by Age group   |    |
| Table 26. Race by Sex cross-tabulation of certified deaths                                 |    |
| Table 27. Race by Ethnicity cross-tabulation of certified deaths                           |    |
| Table 28. Number of certified deaths for each Zip code (Incident)                          |    |
| Table 29. Number of certified deaths for each cause of natural death investigated in 2006  |    |
| Section IX. Special Topics   | 49 |
| Table 30. Deaths among the Homeless.   |    |
| Table 31. Deaths among persons of Old Age.   |    |
| Table 32. Deaths among Children  |    |
| Table 33. Deaths caused by Drugs and Poisons   |    |
| Commentary: Summary, Trends and Emerging issues  |    |
| Section X: Appendices  | 55 |
| Appendix A. Map of Fulton County   | 55 |
| Appendix B. Fulton County Demographic Characteristics: 2005                                |    |
| Appendix C. FCME Mission Statement   |    |
| Appendix D. FCMED-X  |    |

#### SECTION I. INTRODUCTION

The Fulton County Medical Examiner (FCME) serves all non-federal, incorporated and unincorporated areas within Fulton County. In 2006, these areas include nearly all of the City of Atlanta, Alpharetta, College Park, East Point, Fairburn, Hapeville, Mountain Park, Palmetto, Roswell, Sandy Springs, Union City, Unincorporated Fulton County, and other areas served by special law enforcement agencies such as MARTA and college police forces (Appendix A). On December 1, 2006, two new cities were created in Fulton County: Milton and Johns Creek; new data will be made available for the 2007 Annual Report. The FCME does not serve the few areas of Federal property within the county such as the Federal Penitentiary which arranges for its own investigations. Under the provisions of the Georgia Death Investigation Act, FCME investigates deaths that are suspected or known as having resulted from external causes such as injury or poisoning, and deaths that are sudden, unexpected, and not explained with a reasonable degree of medical probability. Other selected types of death are also investigated such as those occurring while a person is in custody of law enforcement agencies.

The County covers 529 square miles and has a 2005 estimated population of 884,079 (Appendix B). Countywide, the population is about 48.4% white, 42.3% black, and 8.3% other minorities. The Hispanic population is increasing and amounts to about 7.5% in 2005.

The laws describing the duties of medical examiners in Georgia are contained mostly in Official Code of Georgia Annotated, Title 45, Chapter 16, the "Georgia Death Investigations Act." The types of death required to be reported to the medical examiner include:

- Violence (injury)
- Casualty (accident)
- Suicide
- Suddenly when in apparent good health
- When unattended by physician (no doctor who can sign the death certificate)
- Suspicious or unusual
- Children under 7 if death is unexpected or unexplained
- Executions pursuant to death penalty (these do not occur in Fulton County)
- Inmate of state hospital or state, county, or city penal institution
- Admitted to hospital unconscious and dying within 24 hours without regaining consciousness

Decisions about autopsies are not mandated and are left to the discretion of the medical examiner. As can be seen, the laws are general enough that jurisdiction may be accepted in a wide variety of cases that are not otherwise specified in law, such as sudden death while under anesthesia, which may be considered to be "sudden and unexpected" or "unusual."

When a death is reported to FCME, the case is either **accepted** (AJ) or **declined** (DJ). If a case is accepted, it means that the medical examiner will be signing the death certificate (certifying the death). A case is **declined** for one of two reasons:

- The incidents leading to death did not occur in Fulton County
- The death need not have been reported and there is a physician who is willing to sign the death certificate A case is **accepted** if:
- It meets the criteria specified by law as described above, and
- The incident leading to death occurred in Fulton County, or
- If the place of incident or onset of fatal events is unknown, the death occurred or the dead body was found in Fulton County

The case medical examiner (forensic pathologist) generally uses one of four approaches to certify a death (obtain information to complete the death certificate):

- **Signout**. The death certificate is signed without examining the body.
- **View**. A cursory examination is performed to further evaluate the case and rule out trauma or the need for further in-depth examination. A few simple case notes may be prepared.
- **External examination**. Formal external examination with a dictated report of the examination, usually including toxicology or chemistry tests as well.
- **Autopsy**. Complete autopsy with dictated report. A **limited dissection** (partial autopsy) is sometimes performed if:
  - -there is expressed objection to autopsy or significant health or safety risks exists for staff, and, -a complete autopsy need not be performed.

There are basic general "rules" for classifying manner of death (© 2006 College of American Pathologists):

- Natural deaths are due solely or nearly totally to disease and/or the aging process.
- Accident applies when an injury or poisoning causes death and there is little or no evidence that the injury or poisoning occurred with intent to harm or cause death. In essence, the fatal outcome was unintentional.
- **Suicide** results from an injury or poisoning as a result of an intentional self-inflicted act committed to do self harm or cause the death of one's self.
- **Homicide** occurs when death results from a volitional act committed by another person to cause fear, harm, or death. Intent to cause death is a common element but is not required for classification as homicide (more below). It is to be emphasized that the classification of homicide for the purposes of death certification is a "neutral" term and neither indicates nor implies *criminal* intent, which remains a determination within the province of legal processes.
- Undetermined or "could not be determined" is a classification used when the information pointing to one
  manner of death is no more compelling than one or more other competing manners of death, in thorough
  consideration of all available information.

In general, when death involves a combination of natural processes and external factors, such as injury or poisoning, preference is given to the non-natural manner of death.

#### **Budget and Staff**

The annual operating budget for 2006 was approximately \$3.4 million. The FCME staff consisted of approximately 40 employees including 5 physician medical examiners, 12 investigators, 10 clerical staff, 3 administrators, 8 forensic technicians and support staff, 2 custodians, and 1 forensic pathology physician in training.

#### **General Response**

When a death is reported to FCME, the case is assigned a sequential case number. Basic information is obtained on all cases reported. Investigators, in consultation with the on-call medical examiner as needed, make decisions about whether the case should be accepted or declined, if death scene investigation is required, and whether or not the body need be transported to the Fulton County Medical Examiner's Center. The on-call medical examiner then makes decisions about the type of examination to be conducted and the extent of additional testing to be performed. Usually, bodies transported to FCME are returned to the family and funeral home within 24 hours or less if the body has been officially identified.

For further information about FCME, please see our website at www.fcmeo.org

For further information about medical examiners and death investigation, please see the website of the National Association of Medical Examiners at **www.TheNAME.org** 

#### **Data Source and Analyses**

The data herein are derived from the HOMER (Has Our Medical Examiner Records) Access database. In 2006, there were 2212 case reports. Eight of these records were non-human remains, and three death records were noted to be duplicate records. In addition, three records were relics: a human digit found by children while cleaning their yard; a bone found by woman, possibly human (head of femur); and adult human ulna found near edge of street. Thus, after excluding these 14 records from data analysis, there were a total of 2198 unique human death cases for this report. Dr. Fajardo analyzed the data using SPSS v14.0, Access 2003 and Excel 2003.

#### **Race/Ethnicity Categories of 2006 Cases**

Categorizing Race/Ethnicity of decedents has become more difficult because of a growing mixed-race population and because of personal preferences in how Race/Ethnicity is reported by family members.

The federal government considers race and Hispanic origin to be two separate and distinct concepts. For the United States Census 2000, the questions on race and Hispanic origin were asked of every individual living in the United States. Hispanics may be of any race. The terms "Hispanic" and "Latino" are used interchangeably in this report.

This report uses the six categories of the Census 2000 for people indicating only one race:

- 1) White
- 2) Black or African American
- 3) American Indian and Alaska Native
- 4) Asian
- 5) Native Hawaiian and Other Pacific Islander
- 6) Some other race

## SECTION II. ALL REPORTED CASES

Table 1. Number of cases Accepted (AJ) and Declined (DJ) by Manner of death (n=2,198)

| Jurisdiction | Manner of Death | Frequency | Percent |
|--------------|-----------------|-----------|---------|
| AJ           | ACCIDENT        | 245       | 17.51   |
|              | ACCIDENT (T)    | 132       | 9.44    |
|              | HOMICIDE        | 149       | 10.65   |
|              | NATURAL         | 761       | 54.40   |
|              | STILLBORN       | 1         | 0.07    |
|              | SUICIDE         | 77        | 5.50    |
|              | UNDETERMINED    | 34        | 2.43    |
|              | Total =         | 1,399     | 100.00  |
|              |                 |           |         |
| DJ           | Not applicable  | 799       | 100.00  |
|              | Total =         | 799       | 100.00  |

Table 2. Manner of death by Procedure cross-tabulation for Accepted (Certified) Cases only (n=1,399)

|                |         | PROCEDURE        |         |      |       |  |  |
|----------------|---------|------------------|---------|------|-------|--|--|
| MANNER         | Autopsy | External PM Exam | Signout | View |       |  |  |
| ACCIDENT*      | 162     | 28               | 53      | 2    | 245   |  |  |
| ACCIDENT (T)** | 118     | 9                | 5       | 0    | 132   |  |  |
| HOMICIDE       | 148     | 0                | 1       | 0    | 149   |  |  |
| NATURAL        | 380     | 184              | 71      | 126  | 761   |  |  |
| STILLBORN      | 1       | 0                | 0       | 0    | 1     |  |  |
| SUICIDE        | 76      | 1                | 0       | 0    | 77    |  |  |
| UNDETERMINED   | 34      | 0                | 0       | 0    | 34    |  |  |
| Total =        | 919     | 222              | 130     | 128  | 1,399 |  |  |

<sup>\*</sup> Non Traffic-related accidents
\*\* Traffic-related accidents

Figure 1. Manner of death by Year reported, 1988-2006 certified cases only. This shows that there is a decreasing trend for homicide cases but there is an increasing trend for accidents other than traffic fatalities.

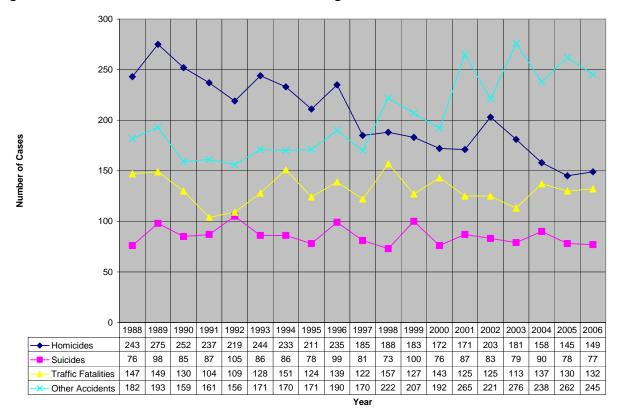


Figure 2. Number of all deaths reported by month (n=2,198)

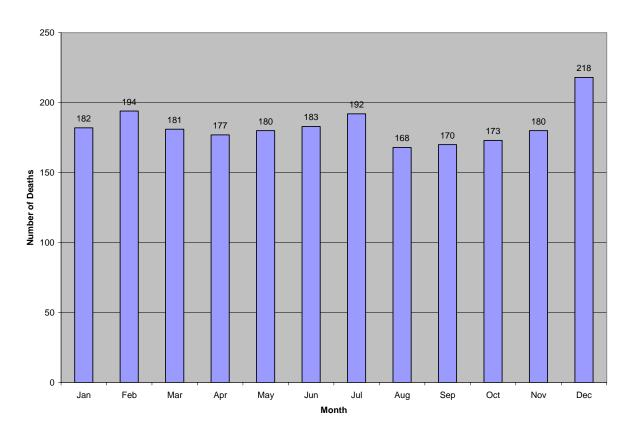


Figure 3. Number of all deaths reported by day of the week (n=2,198)

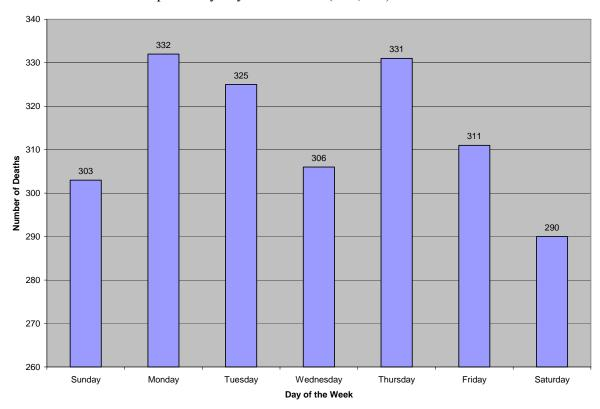


Figure 4. Number of all deaths reported by Time of day (n=2,198)

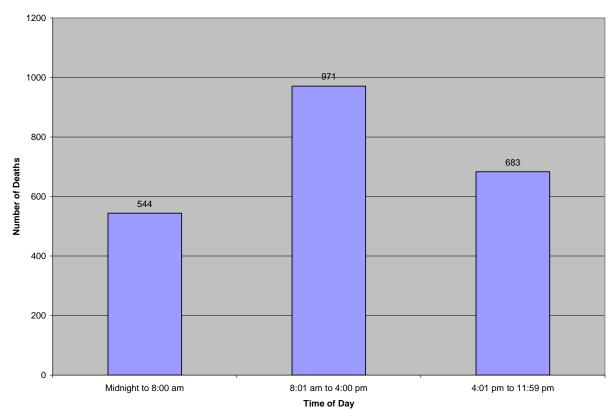


Figure 5. Number of all deaths reported by Age group (n=2,198)

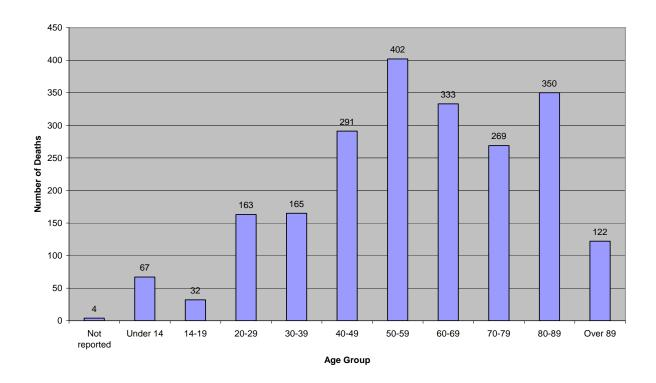


Figure 6. Number and percentage of all deaths reported by Sex (n=2,198)

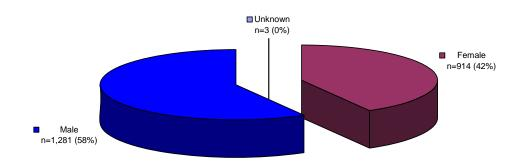


Figure 7. Number of all deaths reported by Race (n=2,198)

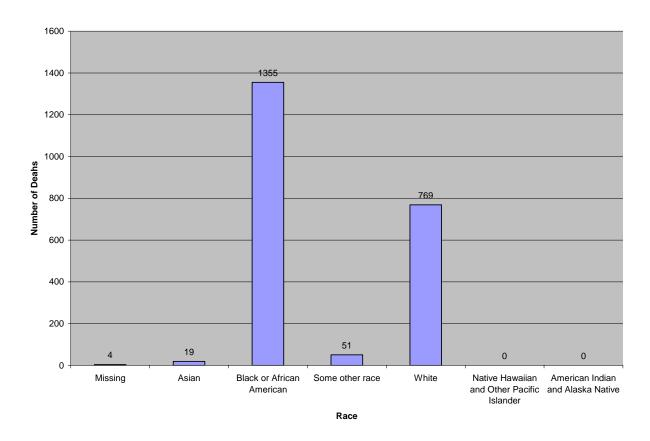


Figure 8. Number and percentage of all deaths reported by Hispanic/Latino ethnicity (n=2,198)

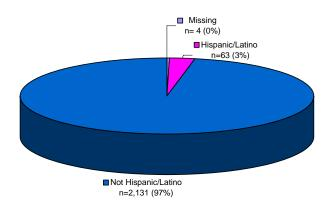


Table 3. Police Jurisdiction by Manner of death cross-tabulation for all reported deaths (n=2,198)

|                      | MANNER  |          |                 |          |         |           |         |              | TOTAL DEATHS |          |               |
|----------------------|---------|----------|-----------------|----------|---------|-----------|---------|--------------|--------------|----------|---------------|
| Police Jurisdiction* | NA/DJ** | ACCIDENT | ACCIDENT<br>(T) | HOMICIDE | NATURAL | STILLBORN | SUICIDE | UNDETERMINED | Reported     | Accepted | %<br>Accepted |
| Alpharetta           | 19      | 7        | 2               | 0        | 21      | 0         | 2       | 0            | 51           | 32       | 62.7          |
| Atlanta              | 474     | 154      | 65              | 113      | 460     | 0         | 42      | 24           | 1332         | 858      | 64.4          |
| College Park         | 12      | 7        | 1               | 4        | 32      | 0         | 4       | 2            | 62           | 50       | 80.6          |
| East Point           | 29      | 10       | 3               | 9        | 46      | 0         | 1       | 0            | 98           | 69       | 70.4          |
| Fairburn             | 14      | 1        | 3               | 1        | 7       | 0         | 1       | 0            | 27           | 13       | 48.1          |
| Fulton County        | 101     | 36       | 37              | 18       | 95      | 0         | 14      | 3            | 304          | 203      | 66.8          |
| Hapeville            | 4       | 0        | 1               | 0        | 18      | 0         | 0       | 1            | 24           | 20       | 83.3          |
| Palmetto             | 5       | 3        | 0               | 0        | 5       | 0         | 0       | 0            | 13           | 8        | 61.5          |
| Roswell              | 48      | 18       | 7               | 0        | 30      | 0         | 6       | 2            | 111          | 63       | 56.8          |
| Sandy Springs        | 24      | 4        | 4               | 2        | 16      | 1         | 7       | 1            | 59           | 35       | 59.3          |
| Union City           | 21      | 2        | 1               | 1        | 23      | 0         | 0       | 1            | 49           | 28       | 57.1          |
| Other*               | 48      | 3        | 8               | 1        | 8       | 0         | 0       | 0            | 68           | 20       | 29.4          |
| All Cases =          | 799     | 245      | 132             | 149      | 761     | 1         | 77      | 34           | 2,198        | 1,399    | 63.6          |

<sup>\*</sup>Includes special police jurisdictions such as Morehouse Police Department, MARTA, Atlanta Corrections, Georgia State Patrol, Ft. McPherson Police Department, case reported from other counties, and cases with police jurisdiction unspecified.

<sup>\*\*</sup>NA/DJ=Not applicable/Declined jurisdiction

# SECTION III. MANNER OF DEATH: ACCIDENT (NON-TRAFFIC)

Figure 9. Number and percentage of certified deaths by Sex (n=245)

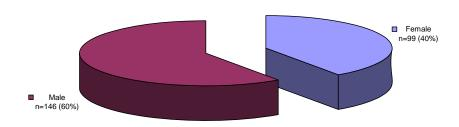


Figure 10. Number of certified deaths by Age group (n=245)

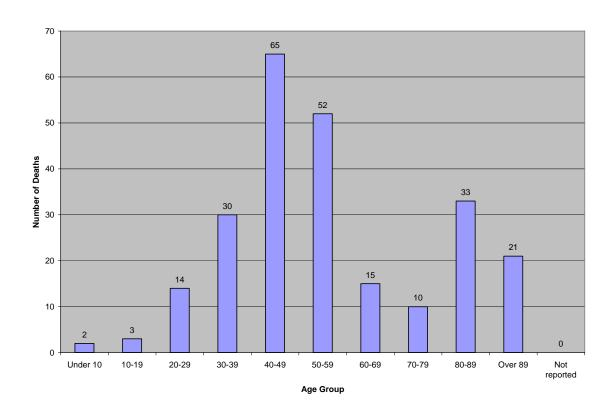


Table 4. Race by Sex Cross-Tabulation of certified deaths (n=245) for Accidental Deaths

|                            | SI     | SEX  |       |  |
|----------------------------|--------|------|-------|--|
| RACE                       | Female | Male | Total |  |
| Black or African- American | 40     | 74   | 114   |  |
| White                      | 58     | 65   | 123   |  |
| Asian                      | 0      | 1    | 1     |  |
| Some other race            | 1      | 6    | 7     |  |
| Total =                    | 99     | 146  | 245   |  |

Table 5. Race by Ethnicity Cross-Tabulation of certified deaths (n=245) for Accidental Deaths

|                            | HISF | PANIC |       |
|----------------------------|------|-------|-------|
| RACE                       | YES  | NO    | Total |
| Black or African- American | 0    | 114   | 114   |
| White                      | 2    | 121   | 123   |
| Asian                      | 0    | 1     | 1     |
| Some other race            | 7    | 0     | 7     |
| Total =                    | 9    | 236   | 245   |

Table 6. Number of certified deaths for each Zip Code (Incident) (n=245) for Accidental Deaths

| ZIP CODE | Number of Victims | Percent |
|----------|-------------------|---------|
| 30004-   | 5                 | 2.04    |
| 30022-   | 10                | 4.08    |
| 30075-   | 7                 | 2.86    |
| 30076-   | 14                | 5.71    |
| 30126-   | 1                 | 0.41    |
| 30213-   | 4                 | 1.63    |
| 30268-   | 4                 | 1.63    |
| 30291-   | 1                 | 0.41    |
| 30303-   | 6                 | 2.45    |
| 30305-   | 5                 | 2.04    |
| 30306-   | 1                 | 0.41    |
| 30308-   | 10                | 4.08    |
| 30309-   | 5                 | 2.04    |
| 30310-   | 9                 | 3.67    |
| 30311-   | 7                 | 2.86    |
| 30312-   | 14                | 5.71    |
| 30313-   | 5                 | 2.04    |
| 30314-   | 9                 | 3.67    |
| 30315-   | 15                | 6.12    |
| 30316-   | 1                 | 0.41    |
| 30318-   | 20                | 8.16    |
| 30319-   | 4                 | 1.63    |
| 30324-   | 9                 | 3.67    |
| 30326-   | 3                 | 1.22    |
| 30327-   | 6                 | 2.45    |
| 30328-   | 3                 | 1.22    |
| 30331-   | 14                | 5.71    |
| 30336-   | 4                 | 1.63    |
| 30337-   | 3                 | 1.22    |
| 30339-   | 1                 | 0.41    |
| 30342-   | 8                 | 3.27    |
| 30344-   | 10                | 4.08    |
| 30349-   | 11                | 4.49    |
| 30350-   | 6                 | 2.45    |
| 30354-   | 1                 | 0.41    |
| 30363-   | 1                 | 0.41    |
| 37210-   | 1                 | 0.41    |
| Unknown  | 7                 | 2.86    |
| Total =  | 245               | 100.00  |

Table 7. Number of certified deaths for each cause of death (n=245) for Accidental Deaths

| CaseCode                     | Number of Deaths | Per cent |
|------------------------------|------------------|----------|
| Anaphylaxis-Insect           | 1                | 0.41     |
| Asphyxia-Café Coronary       | 4                | 1.63     |
| Asphyxia-Compression         | 2                | 0.82     |
| Asphyxia-Strangulation       | 1                | 0.41     |
| Asphyxia-Suffocation         | 1                | 0.41     |
| Blunt Force                  | 4                | 1.63     |
| Burn-Clothing Fire           | 1                | 0.41     |
| Cardiac-ASCVD-IHD            | 1                | 0.41     |
| Cardiac-Hypertension         | 2                | 0.82     |
| Crushed-Pinned               | 1                | 0.41     |
| Drowning-Pool/Spa            | 1                | 0.41     |
| Drowning-Tub                 | 1                | 0.41     |
| Drug Death-Adverse Effect    | 1                | 0.41     |
| Drug Death-Poisoning         | 48               | 19.59    |
| Drug Death-Poisoning+Disease | 62               | 25.31    |
| Drug Death-Poisoning+Injury  | 1                | 0.41     |
| Electrical                   | 2                | 0.82     |
| Fall                         | 1                | 0.41     |
| Fall- Down Steps             | 9                | 3.67     |
| Fall- From bed               | 1                | 0.41     |
| Fall-From Height             | 6                | 2.45     |
| Fall-From moving object      | 2                | 0.82     |
| Fall-Sporting                | 1                | 0.41     |
| Fall-Standing Height         | 64               | 26.12    |
| Fire death                   | 11               | 4.49     |
| Hypothermia-Exogenous        | 4                | 1.63     |
| MVA-ATV                      | 1                | 0.41     |
| MVA-Driver                   | 1                | 0.41     |
| MVA-Off Road                 | 1                | 0.41     |
| MVA-Pedestrian               | 2                | 0.82     |
| Poisoning-CO with no fire    | 1                | 0.41     |
| Pregnancy-Complication       | 1                | 0.41     |
| Skeletal Disorder            | 1                | 0.41     |
| Thromboemboli                | 1                | 0.41     |
| Treatment Complication       | 3                | 1.22     |
| Total =                      | 245              | 100.00   |

<sup>\*</sup>These cases involved natural disease in combination with injury. In such cases, injury is given preference and the manner of death is considered to be accident.

Table 8. Circumstances for non-traffic accidental deaths, 2006 certified deaths (n=245)

| INCIDENT | AGE  | RACE                              | SEX      | CAUSE                             | PLACE INJURED      | HOW INJURY OCCURRED  |
|----------|------|-----------------------------------|----------|-----------------------------------|--------------------|--|
|          |      | Black or African-                 |          |                                   |                    |  |
| 1        | 66   | American                          | M        | Anaphylaxis-Insect                | Yard at home       | Stung by insect while working in yard  |
|          |      | Black or African-                 |          | Asphyxia-Café                     |                    | Choked while eating; food obstructed the   |
| 2        | 50   | American                          | F        | Coronary                          | Nursing home       | airway   |
| _        |      | Black or African-                 |          | Asphyxia-Café                     |                    | Large bolus of cooked meat inadvertently   |
| 3        | 66   | American                          | M        | Coronary                          | Own residence      | lodged in upper airway   |
|          | 0.4  | 180 %                             | ١.,      | Asphyxia-Café                     |                    | Choked while eating; food became lodged in   |
| 4        | 31   | White                             | М        | Coronary                          | Own residence      | trachea  |
| _        | 00   | \A/I <sub>2</sub> 'C =            | _        | Asphyxia-Café                     | Destaurant         | Almost about the first book and book a   |
| 5        | 93   | White                             | F        | Coronary                          | Restaurant         | Airway obstruction by food bolus   |
| 6        | 17   | Como othor ross                   | N.4      | Asphyxia-                         | Outside of home    | Pinned under back bumper of car on embankment next to driveway   |
| 6        | 17   | Some other race                   | М        | Compression                       | Outside of home    | Decedent under car, which rolled off jack  |
| 7        | 47   | White                             | М        | Asphyxia-<br>Compression          | Salvage yard       | onto chest   |
|          | 47   | Black or African-                 | IVI      | Asphyxia-                         | MARTA train        | Fell from wheelchair at top of escalator;  |
| 8        | 81   | American                          | М        | Strangulation                     | station            | clothing then entrapped in escalator treads  |
| 0        | 01   | Black or African-                 | IVI      | Asphyxia-                         | Station            | Covered head with numerous plastic grocery   |
| 9        | 28   | American                          | М        | Suffocation                       | Apartment          | bags   |
|          |      |                                   | 1        |                                   |                    |  |
| 10       | 56   | White                             | F        | Blunt Force                       | Beach              | Landed head first into sand while surfing  |
|          | 4-   | Black or African-                 | l        | D                                 |                    |  |
| 11       | 17   | American                          | М        | Blunt Force                       | Construction site  | Struck by construction equipment   |
| 40       |      | Black or African-                 | _        | Divet Cana                        | 0-/                | Introduction of the state of th |
| 12       | 55   | American                          | F        | Blunt Force                       | On/near roadway    | Injured left ankle while ambulating  |
| 40       | 00   | 0                                 |          | Discret Faces                     | Discontinue        | Clothing became entrapped in machinery;  |
| 13       | 20   | Some other race Black or African- | M        | Blunt Force                       | Place of business  | struck head on machinery   |
| 1.1      | 59   |                                   | N.4      | Dura Clathina Fire                | Vacant building    | Inadvantantly impited plathing   |
| 14       | 59   | American Black or African-        | М        | Burn-Clothing Fire Cardiac-ASCVD- | vacant building    | Inadvertently ignited clothing  Consumed ethanol which aggravated heart  |
| 15       | 61   | American                          | М        | IHD                               | Own residence      | disease  |
| 13       | 01   | Black or African-                 | IVI      | Cardiac-                          | Own residence      | uisease  |
| 16       | 49   | American                          | F        | Hypertension                      | Own residence      | Use of illicit drug  |
| 10       | 49   | Black or African-                 | <u> </u> | Cardiac-                          | Own residence      | Ose of filler drug   |
| 17       | 45   | American                          | М        | Hypertension                      | Park               | Ingested ethanol   |
| 17       | 70   | Black or African-                 | IVI      | Турспологі                        | Taik               | Head struck by the trailer of an 18 wheel  |
| 18       | 59   | American                          | М        | Crushed-Pinned                    | Warehouse          | truck driven in reverse at a loading dock  |
|          | - 00 | 71110110411                       |          | Drowning-                         | Traionouco         | Suffered cardiac dysrhythmia while   |
| 19       | 49   | White                             | М        | Pool/Spa                          | Swimming pool      | swimming; face became immersed in water  |
| -        |      |                                   |          |                                   | 31                 | Probable acute cardiac event causing   |
| 20       | 56   | White                             | F        | Drowning-Tub                      | Home               | collapse into tub containing water   |
|          |      | Black or African-                 |          | Drug Death-                       |                    | Adverse reaction to prescription medication  |
| 21       | 30   | American                          | F        | Adverse Effect                    | Apartment          | (either sulfur drug or antiepileptic drug)   |
|          |      |                                   |          | Drug Death-                       | Another's          |  |
| 22       | 39   | White                             | M        | Poisoning                         | residence          | Used multiple controlled substances  |
|          |      |                                   |          | Drug Death-                       | Another's          |  |
| 23       | 49   | White                             | M        | Poisoning                         | residence          | Used multiple controlled medications   |
|          |      | Black or African-                 |          | Drug Death-                       | Another's          |  |
| 24       | 42   | American                          | М        | Poisoning                         | residence          | Use of ethyl alcohol and illicit drug  |
|          |      | Black or African-                 | <b> </b> | Drug Death-                       | Another's          | Used cocaine and had toxic effects with  |
| 25       | 31   | American                          | M        | Poisoning                         | residence          | sudden cardiac arrest  |
|          | 4-   | Black or African-                 | l        | Drug Death-                       | Another's          |  |
| 26       | 42   | American                          | M        | Poisoning                         | residence          | Use of controlled drug and ethanol   |
| 07       | 40   | Black or African-                 |          | Drug Death-                       | Another's          | Hand assiss and assessed to the set  |
| 27       | 48   | American                          | М        | Poisoning                         | residence          | Used cocaine and consumed ethanol  |
| 00       |      | 1A (1-1)                          | _        | Drug Death-                       | Another's          | On a support of the soul   |
| 28       | 44   | White                             | F        | Poisoning                         | residence          | Consumed ethanol   |
| 00       | 00   | \\/hito                           | _        | Drug Death-                       | Condorsisis        | Ingested prescription medications and  |
| 29       | 33   | White                             | F        | Poisoning                         | Condominium        | ethanol  |
| 20       | E2   | Black or African-                 | N4       | Drug Death-                       | Found in cor       | Used illicit substance   |
| 30       | 53   | American                          | M        | Poisoning<br>Drug Dooth           | Found in car       | USEC IIIICII SUDSIANCE   |
| 24       | 40   | Black or African-                 |          | Drug Death-                       | Found in parked    | Illigit upp of appoint   |
| 31       | 48   | American                          | М        | Poisoning<br>Drug Dooth           | car                | Illicit use of cocaine   |
| 22       | 27   | Some other rece                   | N4       | Drug Death-                       | Found in pool hall | Indested acetaminanhon   |
| 32       | 37   | Some other race                   | М        | Poisoning<br>Drug Dooth           | Found in pool hall | Ingested acetaminophen   |
| 22       | E7   | \//hito                           | F        | Drug Death-<br>Poisoning          | Homo               | ingested multiple (8 detected) prescription medications  |
| 33       | 57   | White                             | F        |                                   | Home               | medicalions  |
| 24       | //1  | White                             | N4       | Drug Death-                       | Homo               | Ingested multiple illigit substances   |
| 34       | 41   | White                             | M        | Poisoning                         | Home               | Ingested multiple illicit substances   |

| 1 1  |           | İ                             | ı   | Drug Death-                      | ı                  | Used excessive pain medication for                   |
|------|-----------|-------------------------------|-----|----------------------------------|--------------------|--|
| 35   | 36        | White                         | М   | Poisoning                        | Home               | headache while using alcohol                         |
|      |           |                               |     | Drug Death-                      |                    | <b>3</b>   |
| 36   | 22        | White                         | М   | Poisoning                        | Home               | Used controlled drug                                 |
|      |           |                               |     | Drug Death-                      |                    | Ingested multiple prescription medications           |
| 37   | 44        | White                         | F   | Poisoning                        | Home               | including methadone and clorazepate                  |
| 00   | 00        | 10/15 to -                    | _   | Drug Death-                      | 11                 | The of West exhauses                                 |
| 38   | 38        | White<br>Black or African-    | F   | Poisoning Drug Death-            | Home               | Use of illicit substance                             |
| 39   | 57        | American                      | М   | Poisoning                        | Home               | Use of controlled drugs and prescription medications |
| - 55 | 01        | Timenoan                      | 101 | Drug Death-                      | Tionic             | mediations   |
| 40   | 45        | White                         | М   | Poisoning                        | Hotel              | Used alcohol with controlled drug                    |
|      |           |                               |     | Drug Death-                      |                    |  |
| 41   | 47        | White                         | М   | Poisoning                        | Hotel room         | Used multiple controlled substances                  |
|      |           | Black or African-             | ١   | Drug Death-                      |                    |  |
| 42   | 35        | American                      | M   | Poisoning                        | Motel              | Used controlled substances                           |
| 43   | 49        | Black or African-<br>American | М   | Drug Death-<br>Poisoning         | On/noor roadway    | Inadvertent toxicity of enjete and othyl clockel     |
| 43   | 49        | Black or African-             | IVI | Drug Death-                      | On/near roadway    | Inadvertent toxicity of opiate and ethyl alcohol     |
| 44   | 57        | American                      | М   | Poisoning                        | On/near roadway    | Use of Illicit drug                                  |
|      |           | Black or African-             |     | Drug Death-                      |                    | - Coo or mion arang                                  |
| 45   | 36        | American                      | М   | Poisoning                        | On/near roadway    | Used cocaine   |
|      |           |                               |     | Drug Death-                      |                    | Inadvertent toxicity of multiple prescription        |
| 46   | 47        | White                         | F   | Poisoning                        | Own residence      | drugs  |
| 47   | 00        | 10/10 to -                    |     | Drug Death-                      | 0                  | Observation was a Citizate description               |
| 47   | 26        | White                         | М   | Poisoning                        | Own residence      | Chronic use of illicit drug                          |
| 48   | 37        | White                         | F   | Drug Death-<br>Poisoning         | Own residence      | Used multiple controlled medications                 |
| 40   | 31        | vviiite                       | Г   | Drug Death-                      | Own residence      | Osed Multiple controlled Medications                 |
| 49   | 54        | White                         | l F | Poisoning                        | Own residence      | Inadvertent toxicity of alcoholic beverage(s)        |
|      |           |                               |     | Drug Death-                      |                    |  |
| 50   | 30        | White                         | F   | Poisoning                        | Own residence      | Used diazepam and propoxyphene                       |
|      |           |                               |     | Drug Death-                      |                    | Inadvertent toxic effect(s) of opiate and            |
| 51   | 28        | White                         | М   | Poisoning                        | Own residence      | alcohol  |
| 50   | 40        | \\/\ \-:+-                    | _   | Drug Death-                      | O                  | Head weath adores consists and always law            |
| 52   | 48        | White                         | F   | Poisoning Drug Death-            | Own residence      | Used methadone, cocaine, and alprazolam              |
| 53   | 42        | White                         | М   | Poisoning                        | Own residence      | Used cocaine and consumed ethanol                    |
| - 50 | 72        | Black or African-             | 141 | Drug Death-                      | OWITTOSIGOTIOG     | Cood occarre and ochodined culation                  |
| 54   | 58        | American                      | М   | Poisoning                        | Own residence      | Consumed ethanol                                     |
|      |           |                               |     | Drug Death-                      |                    |  |
| 55   | 38        | Asian                         | М   | Poisoning                        | Own residence      | Used methamphetamine and Ketamine                    |
|      |           | Black or African-             | _   | Drug Death-                      |                    |  |
| 56   | 53        | American                      | F   | Poisoning                        | Own residence      | Ingested multiple prescription medications           |
| 57   | 53        | White                         | F   | Drug Death-<br>Poisoning         | Own residence      | Ingested prescription medications and ethanol        |
| 37   | 33        | vviiite                       | + - | Drug Death-                      | Own residence      | etianoi  |
| 58   | 44        | White                         | М   | Poisoning                        | Own residence      | Ingested medication containing oxycodone             |
|      |           |                               |     | Drug Death-                      |                    | g  |
| 59   | 28        | White                         | F   | Poisoning                        | Parking lot        | Use of controlled drug                               |
|      |           | Black or African-             |     | Drug Death-                      |                    | Ingested solid cocaine when approached by            |
| 60   | 27        | American                      | М   | Poisoning                        | Parking lot        | police officer                                       |
| 61   | 45        | Black or African-<br>American | М   | Drug Death-<br>Poisoning         | Physician's office | Used methadone and morphine                          |
| 01   | 40        | Black or African-             | IVI | Drug Death-                      | i Hysician s Unice | OSCU METHAGONE AND MOTPHINE                          |
| 62   | 53        | American                      | F   | Poisoning                        | Residence          | Used controlled substance                            |
|      |           |                               |     | Drug Death-                      |                    |  |
| 63   | 44        | White                         | М   | Poisoning                        | Residence          | Used methadone and alprazolam                        |
|      | -         |                               |     | Drug Death-                      |                    |  |
| 64   | 23        | White                         | М   | Poisoning                        | Residence          | Used opiates and alprazolam                          |
| 65   | 33        | White                         | N.4 | Drug Death-<br>Poisoning         | Residence          | Llood opiotos and othered                            |
| 65   | <u>აა</u> | VVIIILE                       | M   | Drug Death-                      | VESIGELICE         | Used opiates and ethanol                             |
| 66   | 57        | White                         | М   | Poisoning                        | Rooming house      | Used controlled substances                           |
|      |           | Black or African-             | 1   | Drug Death-                      |                    |  |
| 67   | 41        | American                      | М   | Poisoning                        | Temporary habitat  | Use of illicit drug and ethanol                      |
|      |           | Black or African-             |     | Drug Death-                      |                    |  |
| 68   | 48        | American                      | М   | Poisoning                        | Temporary habitat  | Use of illicit drug                                  |
| 00   | 25        | Black or African-             | _   | Drug Death-                      | Tomporemble        | Lies of enjoyee and asserted                         |
| 69   | 35        | American                      | F   | Poisoning<br>Drug Dooth          | Temporary habitat  | Use of opiates and cocaine                           |
| 70   | 34        | White                         | М   | Drug Death-<br>Poisoning+Disease | Another's home     | Used illicit substances                              |
| 70   | 54        | VVIIILE                       | IVI | i olaolillig=Dlacase             | VIIONIEI 9 HONE    | USEU IIIIUI SUDSIAITUES                              |

| 1 1  |      | L Diaglace African            | 1            | l D D                            | LAcordonale                             | 1   |
|------|------|-------------------------------|--------------|----------------------------------|---|---|
| 71   | 48   | Black or African-<br>American | М            | Drug Death-<br>Poisoning+Disease | Another's residence                     | Llood cooping   |
| 7 1  | 40   | Black or African-             | IVI          | Drug Death-                      | Another's                               | Used cocaine  |
| 72   | 53   | American                      | М            | Poisoning+Disease                | residence                               | Used cocaine and consumed ethanol   |
| 12   | - 00 | Black or African-             | 101          | Drug Death-                      | Another's                               | Coca occame and consumed emaner   |
| 73   | 50   | American                      | F            | Poisoning+Disease                | residence                               | Used cocaine which aggravated pneumonia                                   |
|      |      |                               |              | Drug Death-                      | Another's                               | Used cocaine, methadone, and  |
| 74   | 37   | White                         | M            | Poisoning+Disease                | residence                               | benzodiazepines   |
|      |      | Black or African-             |              | Drug Death-                      |   | Use of controlled drug aggravating natural                                |
| 75   | 45   | American                      | M            | Poisoning+Disease                | Apartment                               | disease processes   |
|      |      |                               |              | Drug Death-                      |   |   |
| 76   | 66   | White                         | F            | Poisoning+Disease                | Apartment                               | Ingested prescription medications   |
|      |      |                               |              | Drug Death-                      |   |   |
| 77   | 56   | White                         | M            | Poisoning+Disease                | Apartment                               | Misuse of controlled drug   |
| 70   | 40   | \\/\lain_i+_                  |              | Drug Death-                      | A = = = = = = = = = = = = = = = = = = = | Deventeral was of southelled drives                                       |
| 78   | 40   | White Black or African-       | M            | Poisoning+Disease Drug Death-    | Apartment                               | Parenteral use of controlled drugs  Natural disease process aggravated by |
| 79   | 57   | American                      | М            | Poisoning+Disease                | Apartment                               | cocaine use   |
| 79   | 51   | American                      | IVI          | Drug Death-                      | Apartment                               | cocame use  |
| 80   | 36   | Some other race               | М            | Poisoning+Disease                | Apartment                               | Use of controlled drug  |
| - 00 |      | Como otrior raco              | 1            | Drug Death-                      | ripartinone                             | Coo or controlled drug  |
| 81   | 50   | White                         | M            | Poisoning+Disease                | Apartment                               | Ingested ethanol  |
|      |      |                               |              | Drug Death-                      | ,                                       | Toxicity of prescription and non-prescription                             |
| 82   | 42   | White                         | F            | Poisoning+Disease                | At home                                 | drugs   |
|      |      | Black or African-             |              | Drug Death-                      |   |   |
| 83   | 49   | American                      | F            | Poisoning+Disease                | At or near hospital                     | Used controlled substance   |
| 0.4  |      | Black or African-             | _            | Drug Death-                      |   | Probable toxic effects of multiple medicines                              |
| 84   | 52   | American                      | F            | Poisoning+Disease Drug Death-    | At own home                             | being taken for pain  |
| 85   | 43   | White                         | М            | Poisoning+Disease                | Found in car by road                    | Used illicit substance  |
| 00   | 70   | VVIIIC                        | IVI          | Drug Death-                      | Todu                                    | Osca mich substance   |
| 86   | 40   | White                         | М            | Poisoning+Disease                | Freeway                                 | Used illicit substance  |
|      |      |                               |              | Drug Death-                      | ,                                       |   |
| 87   | 52   | White                         | F            | Poisoning+Disease                | Group home facility                     | Ingested prescription medications   |
|      |      | Black or African-             |              | Drug Death-                      |   |   |
| 88   | 47   | American                      | F            | Poisoning+Disease                | Home                                    | Used illicit substance  |
| 00   | 40   | Black or African-             |              | Drug Death-                      | Hama                                    | Lie ed illieit euskataure   |
| 89   | 48   | American Black or African-    | M            | Poisoning+Disease Drug Death-    | Home                                    | Used illicit substance  |
| 90   | 58   | American                      | М            | Poisoning+Disease                | Home                                    | Used illicit substance  |
|      |      |                               |              | Drug Death-                      |   |   |
| 91   | 61   | White                         | F            | Poisoning+Disease                | Home                                    | Ingested excessive prescription medications                               |
|      |      | Black or African-             |              | Drug Death-                      |   | Natural disease process aggravated by use                                 |
| 92   | 51   | American                      | F            | Poisoning+Disease                | Home                                    | of controlled drug  |
| 00   | 40   | Black or African-             | _            | Drug Death-                      |   | Natural disease process aggravated by drug                                |
| 93   | 40   | American                      | F            | Poisoning+Disease                | Home                                    | use   |
| 94   | 47   | White                         | F            | Drug Death-<br>Poisoning+Disease | Home                                    | Used multiple prescription medications                                    |
| 34   | 41   | Black or African-             |              | Drug Death-                      | Tionie                                  | Natural disease process aggravated by                                     |
| 95   | 53   | American                      | М            | Poisoning+Disease                | Home                                    | recent cocaine and ethanol use  |
| 33   |      | Black or African-             | † · · ·      | Drug Death-                      |   | 2.2. / 2.2  |
| 96   | 47   | American                      | М            | Poisoning+Disease                | Home                                    | Smoked crack cocaine  |
|      |      |                               |              | Drug Death-                      |   |   |
| 97   | 57   | White                         | M            | Poisoning+Disease                | House                                   | Parenteral use of controlled drug   |
| 00   | 40   | Mhito                         | F            | Drug Death-                      | Motol                                   | Lload coveral properintian nain mediantians                               |
| 98   | 48   | White Black or African-       | +-           | Poisoning+Disease Drug Death-    | Motel Other's home                      | Used several prescription pain medications                                |
| 99   | 55   | American                      | М            | Poisoning+Disease                | (found)                                 | Used controlled substance   |
| 33   |      | Black or African-             | <del> </del> | Drug Death-                      | ()                                      |   |
| 100  | 49   | American                      | F            | Poisoning+Disease                | Own residence                           | Use of illicit drug   |
|      |      | Black or African-             |              | Drug Death-                      |   | Illicit drug use exacerbating cardiovascular                              |
| 101  | 63   | American                      | M            | Poisoning+Disease                | Own residence                           | disease   |
| 400  | 27   | Mhito                         | _            | Drug Death-                      | Our regidence                           | Lload agains and sons   |
| 102  | 37   | White                         | F            | Poisoning+Disease                | Own residence                           | Used cocaine and consumed ethanol   |
| 103  | 45   | White                         | М            | Drug Death-<br>Poisoning+Disease | Own residence                           | Use of cocaine and ethanol  |
| 100  | 70   | Black or African-             | 171          | Drug Death-                      | C WIT TOOLGOTIOG                        | 555 57 600dino dna otnano   |
| 104  | 46   | American                      | M            | Poisoning+Disease                | Own residence                           | Used cocaine  |
| -    |      | Black or African-             |              | Drug Death-                      |   | Used cocaine which aggravated congestive                                  |
| 105  | 57   | American                      | M            | Poisoning+Disease                | Own residence                           | heart failure   |
|      | _    | Black or African-             | 1_           | Drug Death-                      |   | Suffered asthma exacerbation following use                                |
| 106  | 42   | American                      | F            | Poisoning+Disease                | Own residence                           | of cocaine and ethanol  |

| İ    | 1  | Black or African-             | ı   | Drug Death-                     | I                   | Used cocaine which aggravated pre-existing                            |
|------|----|-------------------------------|-----|---------------------------------|---------------------|---|
| 107  | 41 | American                      | М   | Poisoning+Disease               | Own residence       | ischemic heart disease  |
| -    |    | Black or African-             |     | Drug Death-                     |                     |   |
| 108  | 44 | American                      | F   | Poisoning+Disease               | Own residence       | Use of illicit drug   |
|      |    |                               |     | Drug Death-                     |                     | Use of illicit substance exacerbating chronic                         |
| 109  | 47 | White<br>Black or African-    | М   | Poisoning+Disease Drug Death-   | Own residence       | cardiac valvular disease  |
| 110  | 70 | American                      | М   | Poisoning+Disease               | Own residence       | Use of illicit drug aggravating preexisting heart disease             |
| 110  | 70 | Black or African-             | IVI | Drug Death-                     | Own residence       | Use of illicit drug exacerbating pre-existing                         |
| 111  | 51 | American                      | М   | Poisoning+Disease               | Own residence       | cardiovascular disease  |
|      |    | Black or African-             |     | Drug Death-                     |                     |   |
| 112  | 67 | American                      | M   | Poisoning+Disease               | Own residence       | Used controlled substance   |
|      |    |                               |     | Drug Death-                     |                     |   |
| 113  | 36 | White                         | М   | Poisoning+Disease               | Own residence       | Use of illicit drug and prescription opiates                          |
| 114  | 40 | Black or African-             | М   | Drug Death-                     | Own residence       | Llos of Illigit Drug  |
| 114  | 40 | American                      | IVI | Poisoning+Disease Drug Death-   | Own residence       | Use of Illicit Drug   |
| 115  | 53 | White                         | F   | Poisoning+Disease               | Own residence       | Use of illicit drug   |
|      |    | Black or African-             | 1   | Drug Death-                     |                     | Use of illicit drug aggravating pre-existing                          |
| 116  | 56 | American                      | M   | Poisoning+Disease               | Own residence       | cardiac disease   |
|      |    |                               |     | Drug Death-                     |                     | Used methamphetamine which aggravated                                 |
| 117  | 49 | White                         | M   | Poisoning+Disease               | Parking lot         | coronary artery thrombosis  |
|      |    | Black or African-             | 1   | Drug Death-                     | Diagram (I)         | Used cocaine which aggravated   |
| 118  | 41 | American                      | М   | Poisoning+Disease Drug Death-   | Place of business   | atherosclerotic coronary artery disease                               |
| 119  | 54 | White                         | М   | Poisoning+Disease               | Residence           | Used cocaine, morphine and ethanol                                    |
| 119  | 34 | vviiite                       | IVI | Drug Death-                     | Residence           | Osed cocaine, morphine and emanor                                     |
| 120  | 27 | White                         | М   | Poisoning+Disease               | Residence           | Inadvertent opiate toxicity   |
|      |    | Black or African-             |     | Drug Death-                     |                     |   |
| 121  | 48 | American                      | M   | Poisoning+Disease               | Residence           | Used illicit substance  |
|      |    |                               |     | Drug Death-                     |                     | Used controlled substances without                                    |
| 122  | 63 | White                         | M   | Poisoning+Disease               | Residence           | prescription for chronic pain and paralysis                           |
| 400  | 50 | Black or African-             |     | Drug Death-                     | Desidence           | Used controlled substance with severe                                 |
| 123  | 50 | American Black or African-    | М   | Poisoning+Disease Drug Death-   | Residence           | natural disease   |
| 124  | 40 | American                      | F   | Poisoning+Disease               | Residence           | Used controlled substance with precarious medical condition           |
| 127  | 70 | Black or African-             | 1   | Drug Death-                     | residence           | medical condition   |
| 125  | 58 | American                      | М   | Poisoning+Disease               | Roadway             | Used controlled substance   |
|      |    | Black or African-             |     | Drug Death-                     |                     | Natural disease process aggravated by use                             |
| 126  | 47 | American                      | M   | Poisoning+Disease               | Shelter             | of controlled drugs   |
|      |    | Black or African-             |     | Drug Death-                     |                     |   |
| 127  | 51 | American                      | М   | Poisoning+Disease Drug Death-   | Temporary habitat   | Used controlled substance   |
| 128  | 47 | Black or African-<br>American | F   | Poisoning+Disease               | Temporary habitat   | Used controlled substance   |
| 120  | 47 | American                      | + ' | Drug Death-                     | Temporary nabitat   | Inadvertent toxicity of multiple prescription                         |
| 129  | 39 | White                         | М   | Poisoning+Disease               | Temporary habitat   | medications   |
|      |    | Black or African-             |     | Drug Death-                     | , ,                 |   |
| 130  | 46 | American                      | M   | Poisoning+Disease               | Vacant building     | Used illicit substance  |
|      |    | Black or African-             |     | Drug Death-                     |                     |   |
| 131  | 46 | American                      | М   | Poisoning+Disease               | Vehicle             | Used controlled substance   |
| 132  | 48 | White                         | F   | Drug Death-<br>Poisoning+Injury | Own residence       | Used cocaine; plastic bag became entrapped in trachea                 |
| 132  | 40 | VVIIILE                       | Г   | i disdring+injury               | Own residence       | Contact with high voltage electrical wire(s)                          |
| 133  | 45 | White                         | М   | Electrical                      | Construction site   | while operating machinery   |
|      |    |                               | 1   |                                 |                     | Electrocuted while working on electrical sign                         |
| 134  | 32 | Some other race               | М   | Electrical                      | Restaurant          | outside of business   |
|      |    |                               |     |                                 | Assisted living     |   |
| 135  | 87 | White                         | F   | Fall                            | home                | Probable fall   |
| 400  |    | Black or African-             |     | Fall David Cr                   | I lala acces        | Fall on steps aggravated by natural disease                           |
| 136  | 58 | American                      | M   | Fall- Down Steps                | Unknown             | processes+ perisurgical complications                                 |
| 137  | 43 | White                         | М   | Fall- Down Steps                | Another's residence | Fell while walking down a flight of stairs and sustained head trauma. |
|      |    |                               |     |                                 |                     |   |
| 138  | 65 | White                         | F   | Fall- Down Steps                | Condominium         | Reportedly fell down stairs and hit head                              |
| 139  | 86 | White                         | М   | Fall- Down Steps                | Home                | Fell down flight of stairs following syncopal episode                 |
| 138  | OU | Black or African-             | IVI | i ali- Down Steps               | TIOTHE              | opisoue   |
| 140  | 49 | American                      | F   | Fall- Down Steps                | Home                | Fell down stairs while descending                                     |
| 1.10 | .0 | Black or African-             | 1   | 20 0.000                        |                     | - In Island In the december of  |
| 141  | 56 | American                      | М   | Fall- Down Steps                | Home                | Fell down stairs  |
|      |    | Black or African-             |     |                                 |                     |   |
| 142  | 48 | American                      | М   | Fall- Down Steps                | Own home            | Fell down/on stairs   |
| 143  | 47 | White                         | F   | Fall- Down Steps                | Own home            | Fell down steps in home in 2005. Pulmonary                            |
|      | _  |                               |     |                                 |                     |   |

|      |      |   |          |                         | 1                             | emboli formed during corrective surgery.   |
|------|------|---|----------|-------------------------|-------------------------------|--|
| 144  | 67   | Black or African-<br>American                 | М        | Fall- Down Steps        | Own residence                 | Fell down stairs in his home. Injured head.                                      |
| 145  |      | White   | F        |                         |                               | ,  |
| 145  | 99   | vvnite  | <u> </u> | Fall- From bed          | Healthcare facility Another's | Fell out of bed Fell off ladder from height of 10-20 feet;                       |
| 146  | 27   | Some other race                               | М        | Fall-From Height        | residence                     | suffered head and torso injuries.  Fell several feet onto head where face rested |
| 147  | 34   | White   | М        | Fall-From Height        | Electrical room               | in puddle of water   |
| 148  | 41   | White   | М        | Fall-From Height        | Hotel                         | Fell down elevator shaft   |
|      |      |   |          |                         |                               | Fell from height while doing home  |
| 149  | 53   | White<br>Black or African-                    | M        | Fall-From Height        | Own residence                 | maintenance Fell from cab of parked tractor trailer truck                        |
| 150  | 66   | American                                      | М        | Fall-From Height        | Parking lot                   | landing on head against pavement   |
| 151  | 23   | White   | М        | Fall-From Height        | Residence                     | Fell from 8th floor balcony  |
|      |      |   |          | Fall-From moving        |                               | Fell from standing height while ambulating                                       |
| 152  | 86   | White   | M        | object                  | Nursing home                  | with wheeled walker  |
| 153  | 15   | White   | F        | Fall-From moving object | Place of business             | Fell while riding horse; sustained closed head injury                            |
| 154  | 71   | White   | M        | Fall-Sporting           | Outdoors                      | Injured leg while skiing   |
| 134  | / 1  | vviiite                                       | IVI      | Fall-Standing           | Outdoors                      | Fell from standing height associated with  |
| 155  | 50   | White   | М        | Height                  | Apartment                     | seizure  |
| 450  | 0.4  | NAME 'C.                                      | _        | Fall-Standing           | A t                           | Fall of the embodation   |
| 156  | 81   | White   | F        | Height Fall-Standing    | Apartment                     | Fall while ambulating  |
| 157  | 90   | White   | М        | Height                  | Apartment                     | Fall from standing height  |
|      |      | Black or African-                             |          | Fall-Standing           | Assisted living               |  |
| 158  | 90   | American                                      | M        | Height Fall-Standing    | home                          | Apparent ground level fall   |
| 159  | 86   | White   | F        | Height                  | Asst. living center           | Slipped while doing laundry  |
|      |      |   |          | Fall-Standing           |                               | Multiple medical problems and dementia   |
| 160  | 82   | White   | F        | Height                  | Asst. living facility         | complicated by a fall  |
| 161  | 89   | White   | F        | Fall-Standing<br>Height | Bathroom                      | Slipped and fell from standing height  |
| 101  | - 00 | VVIIICO                                       | +'       | Fall-Standing           | Batilloom                     | Fell while walking, striking head; had   |
| 162  | 92   | White   | F        | Height                  | High rise dwelling            | underlying cardiac disease   |
| 163  | 83   | White   | М        | Fall-Standing<br>Height | Home                          | Fell from standing height while using walker                                     |
| 103  | 03   | vviiite                                       | IVI      | Fall-Standing           | Tionie                        | reil from standing neight while using walker                                     |
| 164  | 79   | White   | F        | Height                  | Home                          | Ground level fall  |
| 165  | 00   | Black or African-                             |          | Fall-Standing           | Llomo                         | Droboble ground level fell   |
| 165  | 89   | American Black or African-                    | M        | Height Fall-Standing    | Home                          | Probable ground level fall   |
| 166  | 86   | American                                      | F        | Height                  | Home                          | Fell and hit head on marble table top  |
| 407  | 00   | \\ \/\  \  \  \  \  \  \  \  \  \  \  \  \  \ | _        | Fall-Standing           | 110000                        | Fall while ambulation  |
| 167  | 93   | White<br>Black or African-                    | F        | Height Fall-Standing    | Home                          | Fell while ambulating Presumed unwitnessed ground level fall                     |
| 168  | 95   | American                                      | М        | Height                  | Home                          | walking up a curb near his home  |
| 400  | 0.4  | NA 11 - 1                                     |          | Fall-Standing           |                               |  |
| 169  | 84   | White<br>Black or African-                    | M        | Height Fall-Standing    | Home                          | Apparent fall from standing height   |
| 170  | 94   | American                                      | F        | Height                  | Home                          | Fell from standing height  |
|      | 0.5  | NAME :  |          | Fall-Standing           | Henry                         | Fall form at an illinois late.   |
| 171  | 85   | White   | M        | Height Fall-Standing    | Home                          | Fell from standing height  |
| 172  | 82   | White   | М        | Height                  | Home                          | Fell in closet   |
|      |      |   |          | Fall-Standing           |                               |  |
| 173  | 83   | White   | F        | Height Fall-Standing    | Home                          | Fell from standing height  |
| 174  | 83   | White   | М        | Height                  | Home                          | Ground level fall in bathroom  |
|      |      | Black or African-                             |          | Fall-Standing           |                               |  |
| 175  | 31   | American                                      | F        | Height                  | Home                          | Fell on head on floor during horseplay   |
| 176  | 83   | White   | М        | Fall-Standing<br>Height | Home                          | Probable multiple ground level falls   |
| 1,13 |      |   | 1.71     | Fall-Standing           |                               | Fall while ambulating aggravated by  |
| 177  | 74   | White   | F        | Height                  | Home                          | coumadin therapy for cardiac arrhythmia  |
| 178  | 83   | Black or African-<br>American                 | F        | Fall-Standing<br>Height | Home                          | Apparent fall while attempting to ambulate                                       |
| 170  | 00   | , anonoan                                     | +'       | Fall-Standing           | TIOTIC                        | Apparent fair write attempting to ambulate                                       |
| 179  | 84   | White   | М        | Height                  | Home                          | Fell while ambulating  |
| 100  | O.S  | White   | F        | Fall-Standing           | Home                          | Fell at home in bathroom while getting out of                                    |
| 180  | 93   | White   | l L      | Height                  | Home                          | her wheelchair   |

| i i   |            | leu acc                       | 1        | le "o "                 | Í               | I  |
|-------|------------|-------------------------------|----------|-------------------------|-----------------|--|
| 101   | 02         | Black or African-             | F        | Fall-Standing           | Homo            | Foll down stairs while ambulating                          |
| 181   | 92         | American                      | Г        | Height Fall-Standing    | Home            | Fell down stairs while ambulating                          |
| 182   | 93         | White                         | F        | Height                  | Home            | Fell in bathtub  |
| 102   | - 50       | VVIIICO                       | 1        | Fall-Standing           | Tiomo           | 1 on 11 ballitab   |
| 183   | 82         | White                         | l F      | Height                  | Home            | Ground level fall while answering phone                    |
|       |            |                               |          | Fall-Standing           |                 |  |
| 184   | 90         | White                         | F        | Height                  | Home            | Tripped over vacuum cleaner and fell                       |
|       |            | Black or African-             |          | Fall-Standing           |                 |  |
| 185   | 59         | American                      | F        | Height                  | Home            | Fell while ambulating                                      |
|       |            |                               | l _      | Fall-Standing           |                 |  |
| 186   | 82         | White                         | F        | Height                  | Home            | Fell while ambulating                                      |
| 187   | 80         | Black or African-<br>American | М        | Fall-Standing<br>Height | Hospital        | Fell while getting out of bed                              |
| 107   | 80         | Black or African-             | IVI      | Fall-Standing           | Поэрна          | Fall from standing height while attempting to              |
| 188   | 79         | American                      | F        | Height                  | Hospital        | ambulate   |
| 100   |            |                               |          | Fall-Standing           |                 |  |
| 189   | 90         | White                         | F        | Height                  | Movie theater   | Fell while ambulating with walker                          |
|       |            |                               |          | Fall-Standing           |                 | _  |
| 190   | 92         | White                         | F        | Height                  | Nursing home    | Fell from standing height                                  |
|       |            | Black or African-             |          | Fall-Standing           |                 | Probable unwitnessed fall from standing                    |
| 191   | 83         | American                      | F        | Height                  | Nursing home    | height while ambulating                                    |
| 400   | 0.4        | 100                           | _        | Fall-Standing           |                 |  |
| 192   | 91         | White                         | F        | Height                  | Nursing home    | Apparent fall, found on floor of nursing home              |
| 193   | 88         | Black or African-<br>American | F        | Fall-Standing<br>Height | Nursing home    | Fall from had height to floor                              |
| 193   | 00         | American                      | Г        | Fall-Standing           | Nursing home    | Fell from bed height to floor                              |
| 194   | 101        | White                         | F        | Height                  | Nursing home    | Fell in bathroom   |
| 104   | 101        | VVIIIC                        | <u> </u> | Fall-Standing           | Training Home   | 1 on in battiroom  |
| 195   | 98         | White                         | М        | Height                  | Nursing home    | Fell from standing height while dressing                   |
|       |            |                               |          | Fall-Standing           |                 | Tripped and fell, fracturing ribs; injury                  |
| 196   | 77         | White                         | M        | Height                  | Office building | exacerbated heart disease                                  |
|       |            | Black or African-             |          | Fall-Standing           |                 |  |
| 197   | 59         | American                      | M        | Height                  | Out-of-doors    | Ground level fall from standing position                   |
| 400   | 00         | Black or African-             | _        | Fall-Standing           |                 |  |
| 198   | 63         | American                      | F        | Height                  | Own residence   | Fell from standing height                                  |
| 199   | 86         | White                         | F        | Fall-Standing<br>Height | Own residence   | Fell from standing height and fractured neck of left femur |
| 199   | 00         | vviille                       | <u> </u> | Fall-Standing           | Own residence   | or left ferriul  |
| 200   | 64         | White                         | F        | Height                  | Own residence   | Probable fall at home                                      |
|       |            |                               |          | Fall-Standing           |                 |  |
| 201   | 90         | White                         | M        | Height                  | Own residence   | Unrestrained fall while ambulating                         |
|       |            |                               |          | Fall-Standing           |                 |  |
| 202   | 62         | White                         | F        | Height                  | Own residence   | Fell from a standing height while ambulating               |
|       |            |                               | l _      | Fall-Standing           |                 |  |
| 203   | 97         | White                         | F        | Height                  | Own residence   | Unrestrained ground level fall                             |
| 204   | 81         | White                         | F        | Fall-Standing           | Our residence   | Fell from standing height; fractured right                 |
| 204   | 01         | Black or African-             | Г        | Height Fall-Standing    | Own residence   | femur; developed deep venous thrombosis.                   |
| 205   | 89         | American                      | F        | Height                  | Own residence   | Probable unrestrained ground level fall(s)                 |
| 200   |            | , anonour                     | -        | Fall-Standing           | Own residence   | . Tobable afficultation ground level tail(s)               |
| 206   | 87         | White                         | М        | Height                  | Own residence   | Unrestrained fall from standing height                     |
|       |            |                               |          | Fall-Standing           |                 |  |
| 207   | 72         | White                         | М        | Height                  | Own residence   | Unrestrained fall with head trauma                         |
|       |            |                               |          | Fall-Standing           |                 | Unrestrained fall from standing height to                  |
| 208   | 88         | White                         | F        | Height                  | Parking garage  | ground   |
|       | <i>.</i> . | 14/1/2                        | 1        | Fall-Standing           | Personal care   |  |
| 209   | 81         | White                         | M        | Height                  | home            | Ground level fall from standing height                     |
| 210   | 87         | Black or African-             | F        | Fall-Standing<br>Height | Residence       | Fell from sitting or standing height                       |
| 210   | 01         | American Black or African-    | F        | Fall-Standing           | residence       | i eii iioin sitting oi standing neight                     |
| 211   | 88         | American                      | F        | Height                  | Residence       | Fall from standing height                                  |
| 211   | 50         | Black or African-             | 1        | Fall-Standing           | 130300100       | . an nom standing horgin                                   |
| 212   | 89         | American                      | F        | Height                  | Residence       | fell at home from standing height                          |
|       |            |                               |          | Fall-Standing           |                 | 3  |
| 213   | 70         | White                         | М        | Height                  | Residence       | Fall from standing height                                  |
|       |            |                               |          | Fall-Standing           |                 |  |
| 214   | 94         | White                         | М        | Height                  | Residence       | Fell and hit head on rock while herding cattle             |
| a : = | o=         | Black or African-             | 1        | Fall-Standing           | Dest.           | Ground level fall while ambulating and                     |
| 215   | 25         | American                      | M        | Height                  | Restaurant      | impacted head  |
| 046   | E0         | Black or African-             | _        | Fall-Standing           | Postourant      | Fell after leaning on furniture not fastened               |
| 216   | 59         | American                      | F        | Height                  | Restaurant      | and twisted left knee                                      |

|      |             | 1                 | ı   | L Foll Standing     | 1                   | T  |
|------|-------------|-------------------|---|---------------------|---------------------|--|
| 217  | 40          | \\/h:+a           | N4  | Fall-Standing       | Tamparary habitat   | Drahable uprostrained ground level fall        |
| 211  | 40          | White             | M   | Height              | Temporary habitat   | Probable unrestrained ground level fall        |
| 210  | EO          | \\/h:+a           | .,  | Fall-Standing       | Linkmanim           | Fall accordant to opining                      |
| 218  | 53          | White             | M   | Height              | Unknown             | Fall secondary to seizure                      |
| 040  | 20          | Black or African- | 1.,   |                     | Abandoned           | 5 June 1 Control Con-                          |
| 219  | 33          | American          | M   | Fire death          | building            | Burned while fighting fire                     |
| 000  | 0.5         | Black or African- | 1   |                     | 1                   |  |
| 220  | 35          | American          | М   | Fire death          | Apartment           | Accidental apartment fire                      |
|      |             | Black or African- |   |                     |                     | Inhalation of smoke during residential         |
| 221  | 31          | American          | М   | Fire death          | Apartment           | apartment fire                                 |
|      | <del></del> | Black or African- |   |                     |                     | Fire in decedent's residence; reportedly       |
| 222  | 56          | American          | F   | Fire death          | At own residence    | caused by lit tobacco product                  |
| 223  | 72          | White             | F   | Fire death          | Home                | Clothes caught fire while using kiln           |
| 220  | 12          | Black or African- | <del>  [</del>                                    | File uealii         | ПОПЕ                | Clothes Caught me wille using kim              |
| 224  | EE          |                   | -   | Fire death          | Llama               | A seidental barras fire                        |
| 224  | 55          | American          | F   | Fire death          | Home                | Accidental house fire                          |
|      |             |                   | _   |                     | ,                   | Inhaled products of combustion during a        |
| 225  | 49          | White             | F   | Fire death          | Own residence       | house fire                                     |
|      |             |                   |   |                     |                     | Inhalation of products of combustion from      |
| 226  | 77          | White             | М   | Fire death          | Own residence       | house fire                                     |
|      |             |                   |   |                     |                     | Inhaled products of combustion and             |
| 227  | 67          | White             | М   | Fire death          | Own residence       | sustained thermal injuries during a house fire |
|      |             | · -               |   |                     |                     | <u> </u>                                       |
| 228  | 42          | White             | F   | Fire death          | Residence           | Accidental structural fire                     |
| 229  | 34          | White             | F   | Fire death          | Residence           | Accidental structural fire                     |
|      |             | Black or African- |   | Hypothermia-        | †                   | Exposure to cold temperatures while            |
| 230  | 52          | American          | М   | Exogenous           | Driveway of house   | intoxicated                                    |
| 200  | 0_          | Black or African- | 11.   | Hypothermia-        | Dilvoway or nodes   | Natural disease aggravated by exposure to      |
| 231  | 57          | American          | М   | Exogenous           | Outdoors            | inclement weather                              |
| 201  | 31          | Black or African- | IVI   | Hypothermia-        | Outdoors            | Exposure to outdoor temperature(s) after       |
| 232  | 99          |                   | -   |                     | Own regidence       | EXPOSURE to outdoor temperature(s) arter       |
| 232  | 99          | American          | F   | Exogenous           | Own residence       | wandering from residence after nightfall       |
| 200  |             | Black or African- | l . <u></u>                                       | Hypothermia-        |                     | Exposure to cold temperatures which            |
| 233  | 55          | American          | М   | Exogenous           | Temporary habitat   | aggravated organic heart disease               |
| Г    |             | Black or African- | _   | Γ                   | Another's           | o  |
| 234  | 49          | American          | М   | MVA-ATV             | residence           | Driver flipped over on all-terrain vehicle     |
|      |             | Black or African- | $\top$  | †                   | †                   | Restrained driver of an automobile collided    |
| 235  | 32          | American          | М   | MVA-Driver          | Interstate          | with a large truck                             |
|      |             |                   |   |                     |                     |  |
| 236  | 48          | White             | М   | MVA-Off-Road        | On/near roadway     | Pedestrian struck by moving vehicle            |
|      |             | Black or African- |   |                     |                     |  |
| 237  | 9           | American          | F   | MVA-Pedestrian      | On/near roadway     | Rider of bicycle struck by motor vehicle       |
|      |             | Black or African- |   |                     |                     |  |
| 238  | 20          | American          | F   | MVA-Pedestrian      | Roadway             | Pedestrian struck by sports utility vehicle    |
|      |             | Black or African- | 1   | Poisoning-CO with   | †                   | Inadvertently inhaled carbon monoxide from     |
| 239  | 49          | American          | М   | no fire             | Own residence       | a generator operated inside of the home        |
|      |             | 7 11.101.1001.    | +   | Pregnancy-          | 0                   | d gollerator operator martin and martin        |
| 240  | W28         | Some other race   | F   | Complication        | Healthcare facility | Precipitous delivery into commode              |
| 240  | VV20        | Black or African- | <del>                                      </del> | Complication        | Healthcale facility | Reported back injury at work in ~1993-94;      |
| 244  | <b>-</b> 1  |                   | .,  | Olistatal Disparder | Tarrellia a compony |  |
| 241  | 54          | American          | M   | Skeletal Disorder   | Trucking company    | also had degenerative disc disease             |
| 242  | 31          | White             | F   | Thromboemboli       | Nightclub           | Injured left knee while dancing at nightclub   |
|      |             | Black or African- | +   | Treatment           | 1                   | mj   |
| 243  | 23          | American          | М   | Complication        | Dental surgery      | Dental surgery with general anesthesia         |
| 2-10 | 20          | Black or African- | IVI   | Treatment           | Defical surgery     | Aorta punctured during intervertebral disc     |
| 244  | 50          |                   | F   |                     | Lloopital           |  |
| 244  | 59          | American          | <del></del>                                       | Complication        | Hospital            | surgery and spinal fusion procedure            |
|      |             | Black or African- | 1.  | Treatment           |                     |  |
| 245  | 54          | American          | M   | Complication        | Hospital            | Traumatic insertion of central venous line     |

# SECTION IV. MANNER OF DEATH: ACCIDENT (TRAFFIC)

Figure 11. Number and percentage of certified deaths by Sex (n=132)

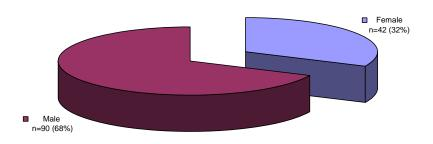


Figure 12. Number of certified deaths by Age group (n=132)

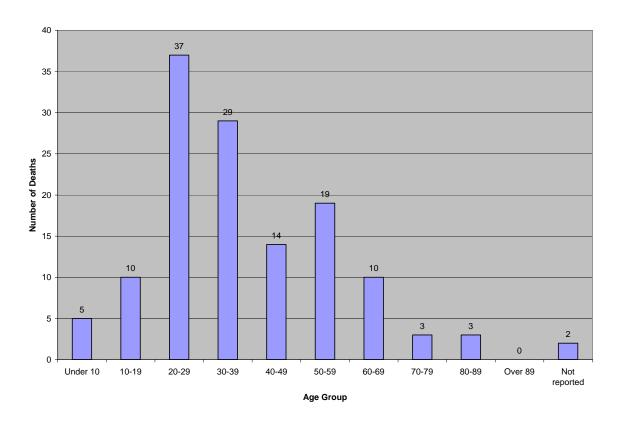


Table 9. Race by Sex Cross-Tabulation of certified deaths (n==132) for Traffic Accidents

|                           | SE     |      |       |
|---------------------------|--------|------|-------|
| RACE                      | Female | Male | Total |
| Black or African-American | 26     | 32   | 58    |
| White                     | 1      | 1    | 2     |
| Asian Pacific             | 3      | 11   | 14    |
| Some other race           | 12     | 46   | 58    |
| Total =                   | 42     | 90   | 132   |

Table 10. Race by Ethnicity Cross-Tabulation of certified deaths (n=132) for Traffic Accidents

|                           | HISPA | ANIC |       |
|---------------------------|-------|------|-------|
| RACE                      | YES   | NO   | Total |
| Black or African-American | 0     | 58   | 58    |
| White                     | 14    | 0    | 14    |
| Asian Pacific             | 0     | 2    | 2     |
| Some other race           | 2     | 56   | 58    |
| Total =                   | 16    | 116  | 132   |

Table 11. Number of certified deaths for each Zip Code (Incident) (n=132) for Traffic Accidents

| ZIP CODE | Number of Deaths | Percent |
|----------|------------------|---------|
| 30004-   | 6                | 4.55    |
| 30005-   | 1                | 0.76    |
| 30022-   | 2                | 1.52    |
| 30075-   | 2                | 1.52    |
| 30076-   | 4                | 3.03    |
| 30213-   | 5                | 3.79    |
| 30268-   | 5                | 3.79    |
| 30291-   | 2                | 1.52    |
| 30303-   | 2                | 1.52    |
| 30305-   | 1                | 0.76    |
| 30308-   | 1                | 0.76    |
| 30309-   | 2                | 1.52    |
| 30310-   | 4                | 3.03    |
| 30311-   | 4                | 3.03    |
| 30312-   | 5                | 3.79    |
| 30314-   | 1                | 0.76    |
| 30315-   | 17               | 12.88   |
| 30316-   | 2                | 1.52    |
| 30318-   | 9                | 6.82    |
| 30319-   | 1_               | 0.76    |
| 30324-   | 3                | 2.27    |
| 30328-   | 3                | 2.27    |
| 30331-   | 4                | 3.03    |
| 30336-   | 4                | 3.03    |
| 30337-   | 1                | 0.76    |
| 30342-   | 2                | 1.52    |
| 30344-   | 3                | 2.27    |
| 30349-   | 6                | 4.55    |
| 30350-   | 3                | 2.27    |
| 30354-   | 1                | 0.76    |
| Unknown  | 26               | 19.70   |
| Total =  | 132              | 100.00  |

Table 12. Number of certified deaths for each Case Code (n=132) for Traffic Accidents

| Case Code               | Number of Deaths | Per cent |
|-------------------------|------------------|----------|
| MVA-Bicyclist           | 4                | 3.03     |
| MVA-Motorcyclist Driver | 16               | 12.12    |
| MVA-Pedestrian          | 18               | 13.64    |
| MVA-Occupant            | 27               | 20.45    |
| MVA-Driver              | 67               | 50.76    |
| Total =                 | 132              | 100.00   |

Table 13. Circumstances for road traffic fatalities in 2006, certified deaths (n=132)

|          |       |              |          |              | 710         |             |   |
|----------|-------|--------------|----------|--------------|-------------|-------------|---|
| INCIDENT | AGE   | RACE         | SEX      | CATEGORY     | ZIP<br>CODE | PLACE       | ADDRESS/LOCATION                            |
| INCIDENT | AGL   | Black or     | JLA      | CATEGORI     | CODE        | FLACE       | ADDRESS/ECCATION                            |
|          |       | African-     |          | MVA-         |             |             | Intersection of Oak Street, NE and Green    |
| 1        | SBN   | American     | F        | Occupant     | 30213-      | City street | Street, NE Fairburn, GA                     |
| '        | ODIV  | Some other   | + -      | MVA-         | 30213       | Oity Street | Street, IVE Fairbarn, GA                    |
| 2        | M22   | race         | М        | Pedestrian   | 30354-      | Parking lot | 480 King Arnold Street, Hapeville, GA       |
|          | IVIZZ | Black or     | IVI      | i edesiliali | 30334-      | Faiking lot | 480 King Amold Street, Hapeville, GA        |
|          |       | African-     |          | MVA-         |             |             | Intersection of Woods Rd, NW and Baker      |
| 3        | 5     | American     | М        | Bicyclist    | 30318-      | Street      | Road, NW Atlanta, GA                        |
| 3        | 3     | Black or     | IVI      | Dicyclist    | 30310-      | Street      | Road, NW Atlanta, OA                        |
|          |       | African-     |          | MVA-         |             | State       | Roosevelt Hwy near Wilkerson Mill Rd.       |
| 4        | 6     | American     | F        | Occupant     | 30268-      | highway     | 30268                                       |
|          | 0     | Black or     | <u> </u> | Оссирант     | 30200       | riigiiway   | 30200                                       |
|          |       | African-     |          | MVA-         |             | State       | Wilkerson Road at Roosevelt Hwy,            |
| 5        | 7     | American     | F        | Occupant     | 30268-      | highway     | Palmetto, GA, 30268                         |
| •        |       | Black or     | + '      | Ообирин      | 00200       | nignway     | 1 difficito, 671, 66266                     |
|          |       | African-     |          | MVA-         |             |             | I-85 Southbound and Hwy 74 Union City,      |
| 6        | 11    | American     | F        | Occupant     | Unknown     | Freeway     | Georgia                                     |
|          | - ' ' | Timorioan    | + '      | Ообирин      | OTIKIOWII   | Ticoway     | 12780 New Providence Road Alpharetta,       |
| 7        | 16    | White        | М        | MVA-Driver   | 30004-      | Road        | Georgia                                     |
| ,        | 10    | Some other   | IVI      | MVA-         | 30004       | Interstate  | Interstate 75 South at Interstate 85 North- |
| 8        | 16    | race         | F        | Occupant     | 30305-      | roadway     | Split. Atlanta. Ga.                         |
| Ŭ        | -     | Black or     | 1        | MVA-         | 00000       | Todaway     | Opin, Atlanta, Ca.                          |
|          |       | African-     |          | Motorcyclist |             | On/near     | James Jackson Pkwy & Donald Lee             |
| 9        | 17    | American     | F        | Driver       | 30318-      | roadway     | Hollowell Pkwy, Atlanta, GA 30318           |
| J        | - ''  | 7 tillolloan | 1        | Dilvei       | 00010       | Todaway     | 3755 Peachtree Road, NE, Atlanta,           |
| 10       | 17    | White        | М        | MVA-Driver   | 30319-      | Street      | Georgia                                     |
|          |       | VVIIICO      | 100      | MVA-         | 00010       | Interstate  | I85N & 1/2 mile South of Buford Highway     |
| 11       | 17    | White        | М        | Occupant     | 30324-      | highway     | Atlanta, GA 30324                           |
|          | - ''  | Black or     | 101      | Ообирин      | 00024       | nignway     | rtianta, ort oooz-                          |
|          |       | African-     |          | MVA-         |             | On/near     | Fulton Industrial Blvd & Wendell Dr.        |
| 12       | 18    | American     | F        | Pedestrian   | 30336-      | roadway     | Atlanta, GA 30336                           |
|          |       | Black or     | †        | . ododinan   | 00000       | . caa.ray   | ritaria, cricosos                           |
|          |       | African-     |          | MVA-         |             | Interstate  |   |
| 13       | 19    | American     | F        | Occupant     | 30309-      | system      | I75S & Moores Mill Atlanta, GA 30309        |
| -        |       |              |          |              |             | State       | 13580 Birmingham Hwy, Alpharetta,           |
| 14       | 19    | White        | М        | MVA-Driver   | 30004-      | highway     | Georgia                                     |
|          |       |              |          | -            |             | J - 7       | 400 NB at Old Milton Parkway Overpass       |
| 15       | 19    | White        | М        | MVA-Driver   | 30022-      | Expressway  | Alpharetta, GA 30022                        |
|          |       | Some other   |          | MVA-         |             | , ,         |   |
| 16       | 20    | race         | М        | Occupant     | 30315-      | Roadway     | 2161 Moreland Avenue, Atlanta, Georgia      |
|          |       | Black or     |          | MVA-         |             | •           |   |
|          |       | African-     |          | Motorcyclist |             | On/near     |   |
| 17       | 20    | American     | М        | Driver       | 30310-      | roadway     | 1366 Graymont Dr. SW Atlanta, GA 30310      |
|          |       |              |          |              |             |             | Holcomb Bridge Road @ Scott Road            |
| 18       | 20    | White        | F        | MVA-Driver   | 30076-      | Road        | Roswell, GA                                 |
|          |       | Black or     |          |              |             |             |   |
|          |       | African-     |          | MVA-         |             | On/near     | I85S & Flatshoals Rd. College Park, GA      |
| 19       | 20    | American     | М        | Pedestrian   | 30349-      | roadway     | 30349                                       |
|          |       | Black or     |          |              |             |             |   |
|          |       | African-     |          |              |             | Interstate  |   |
| 20       | 20    | American     | М        | MVA-Driver   | 30314-      | highway     | I20W & MLK Dr. Atlanta, GA 30314            |
| 21       | 21    | White        | F        | MVA-         | Unknown     | Interstate  | I20 Westbound between H.E. Holmes Dr.       |
| = · I    |       | 1            |          | l .          |             |             |   |

|          |          |             |       | Occupant          |            | roadway     | and I285                                   |
|----------|----------|-------------|-------|-------------------|------------|-------------|--|
|          |          | Some other  |       | MVA-              |            |             |  |
| 22       | 21       | race        | M     | Occupant          | 30315-     | Roadway     | 2161 Moreland Avenue, Atlanta, Georgia     |
|          |          | Some other  |       | MVA-              |            |             |  |
| 23       | 21       | race        | M     | Occupant          | 30315-     | Roadway     | 2161 Moreland Avenue, Atlanta, Georgia     |
|          |          |             |       |                   |            | On/near     | Windward Parkway & 1,000ft West of         |
| 24       | 21       | White       | М     | MVA-Driver        | 30005-     | roadway     | Clubhouse Dr. Alph GA 30005                |
|          |          |             |       |                   |            | On/near     | Wendell Drive & Fulton Industrial Blvd.,   |
| 25       | 21       | White       | М     | MVA-Driver        | 30336-     | roadway     | Atlanta, Ga.                               |
|          |          | Some other  | 100   | WWW Billon        | 00000      | Todaway     | Arnall Mill Road & Green Road, Alpharetta, |
| 26       | 21       | race        | М     | MVA-Driver        | 30004-     | Roadway     | Ga.  |
| 20       | <u> </u> | Black or    | IVI   | WWADIIVCI         | 30004      | rtoauway    | Ga.  |
|          |          | African-    |       |                   |            | Interstate  | 120 Westbound at Paulovard Atlanta CA      |
| 27       | 21       | American    | F     | MVA-Driver        | 20212      |             | I20 Westbound at Boulevard, Atlanta, GA    |
| 21       | 21       |             | Г     |                   | 30312-     | roadway     | 30312                                      |
| 00       | 20       | Some other  |       | MVA-              | 20245      | Daaduusu    | 24 C4 Manaland Avanua Atlanta Cassia       |
| 28       | 22       | race        | М     | Occupant          | 30315-     | Roadway     | 2161 Moreland Avenue, Atlanta, Georgia     |
| 29       | 22       | White       | M     | MVA-Driver        | 30076-     | Road        | 1370 Riverside Rd. Roswell, GA 30076       |
|          |          |             |       | MVA-              |            |             |  |
|          |          |             |       | Motorcyclist      |            |             | I-75/I-85 Off Ramp at Piedmont Road,       |
| 30       | 22       | White       | M     | Driver            | 30324-     | Highway     | Atlanta, GA                                |
| 31       | 22       | White       | F     | MVA-Driver        | 30076-     | Street      | 11507 Alpharetta Hwy. Roswell, Ga.         |
|          |          |             |       |                   |            |             |  |
| 32       | 22       | White       | М     | MVA-Driver        | 30350-     | Roadway     | 7650 Nesbit Ferry Road Sandy Springs, GA   |
|          |          | Black or    |       |                   |            |             |  |
|          |          | African-    |       |                   |            |             | Jonesboro Rd. & McWilliam Rd, Atlanta,     |
| 33       | 22       | American    | M     | MVA-Driver        | Unknown    | City street | GA   |
|          | _        |             |       |                   |            | On/near     | Roswell Rd. & Riverside Rd. Roswell, GA    |
| 34       | 22       | White       | M     | MVA-Driver        | 30075-     | roadway     | 30075                                      |
| 35       | 23       | White       | F     | MVA-Driver        | 30318-     | Freeway     | I75 southbound @ Howell Mill Rd, Atlanta   |
| 33       | 20       | VVIIILE     | + '   | MVA-Briver        | 30310-     | On/near     | Champion Green Pkwy. & Nesbit Ferry Rd.    |
| 36       | 23       | White       | F     | Occupant          | Linknown   | roadway     | Roswell, Ga.                               |
| 30       | 23       |             | Г     | Occupant          | Unknown    | Toauway     | Roswell, Ga.                               |
|          |          | Black or    |       | N 43 / A          |            | 0-/         | JOEC & Flatabasia Dd. Callaga Dayl. CA     |
| 0.7      | 00       | African-    | _     | MVA-              | 00040      | On/near     | I85S & Flatshoals Rd. College Park, GA     |
| 37       | 23       | American    | F     | Pedestrian        | 30349-     | roadway     | 30349                                      |
|          |          |             |       | MVA-              |            |             |  |
| 38       | 24       | White       | M     | Occupant          | 30076-     | Road        | 1370 Riverside Rd. Roswell, GA 30076       |
|          |          |             |       | MVA-              |            |             |  |
|          |          |             |       | Motorcyclist      |            | Interstate  | I-85 North at Cleveland Avenue, Atlanta,   |
| 39       | 25       | Asian       | M     | Driver            | 30315-     | highway     | Georgia                                    |
|          |          | Black or    |       |                   |            |             |  |
|          |          | African-    |       |                   |            |             |  |
| 40       | 25       | American    | M     | MVA-Driver        | 30349-     | Road        | 3845 Thaxton Rd., Atlanta, GA              |
|          |          | Black or    |       |                   |            |             |  |
|          |          | African-    |       | MVA-              |            |             | 2604 Campbellton Road, Atlanta, Georgia    |
| 41       | 26       | American    | F     | Occupant          | 30311-     | Street      | 30311                                      |
|          |          |             |       | MVA-              |            | 0001        |  |
| 42       | 26       | White       | М     | Occupant          | 30309-     | City street | 2200 Peachtree St. Atlanta, GA 30309       |
|          |          | TTIMO       |       | Осоцран           | 00000      | On/near     | Champion Green Pkwy. & Nesbit Ferry Rd.    |
| 43       | 26       | White       | М     | MVA-Driver        | Unknown    | roadway     | Roswell. Ga.                               |
| 40       | 20       | AALIIIC     | IVI   | MVA-DIIVei        | OTIVITOWIT | Toauway     | Noswell, Ca.                               |
|          |          |             |       | Motorcyclist      |            | Another's   |  |
| 4.4      | 20       | \\/bito     | NA    | ,                 | 20245      |             | 624 Poulouard Stroot CE Atlanta Commit     |
| 44       | 26       | White       | М     | Driver            | 30315-     | residence   | 634 Boulevard Street, SE, Atlanta, Georgia |
|          | 00       | 14 (b. 16 - | 1.,   | NA) (A B :        | 00001      | D I         | Haygood Road & Bethany Way Alpharetta,     |
| 45       | 26       | White       | М     | MVA-Driver        | 30004-     | Road        | GA 30004                                   |
|          |          | Some other  | 1_    | MVA-              |            | Interstate  | I-285 W at GA. 400, Sandy Springs, Ga.     |
| 46       | 26       | race        | F     | Occupant          | 30328-     | roadway     | 30328                                      |
|          |          | Some other  |       |                   |            |             | Roswell Road At Land O Lakes Drive,        |
| 47       | 27       | race        | M     | MVA-Driver        | 30342-     | Street      | Atlanta, Georgia                           |
|          |          | Black or    |       | MVA-              |            |             |  |
|          |          | African-    |       | Motorcyclist      |            |             | 2950 Stone Hogan Connector, Atlanta,       |
| 48       | 27       | American    | M     | Driver            | 30331-     | Street      | Georgia                                    |
|          | _        | Black or    |       |                   |            |             |  |
|          |          | African-    |       |                   |            |             | McDonough Blvd. SE & Gault St. SE          |
| 49       | 27       | American    | М     | MVA-Driver        | 30315-     | City street | Atlanta, GA 30315                          |
| -        |          | Some other  |       | MVA-              |            | ,           | In front of 836 McDonough Blvd, SE         |
| 50       | 27       | race        | М     | Occupant          | 30315-     | Street      | Atlanta, Georgia 30315                     |
|          |          |             | T     |                   | 1          |             | Intersection of Weymon Avenue, SW and      |
| 51       | 28       | White       | М     | MVA-Driver        | 30315-     | City street | Hank Aaron Drive, SE                       |
| <u> </u> | 0        | Black or    | 1     | 511101            | 200.0      | 2, 3301     |  |
|          |          | African-    |       |                   |            |             | Stonewall Tell Rd. (bridge) at Camp Creek, |
| 52       | 29       | American    | F     | MVA-Driver        | Unknown    | Road        | Union City, GA                             |
| 52       | 23       | American    | +'    | INI A V-PIIIACI   | CHRIDWII   | On/near     | Interstate 85 Southbound near Flat Shoals  |
|          | 30       | White       | М     | MVA-Driver        | 30349-     | roadway     | exit College Park, Ga.                     |
| 53       |          |             | 1 (V) | I IVI V A-LJIIVEI | .30.345    | 10000000    | LEAU COURCE FAIR CIA                       |

| 1              | ı              | Black or             | 1           | MVA-               | ı                          | I                                     | 1   |
|----------------|----------------|----------------------|-------------|--------------------|----------------------------|---------------------------------------|---|
|                |                | African-             |             | Motorcyclist       |                            |                                       | 1468 Chattahoochee Ave., NW, Atlanta,               |
| 54             | 30             | American             | М           | Driver             | 30318-                     | Street                                | GA.   |
| -              |                | Black or             |             | MVA-               |                            |                                       |   |
|                |                | African-             |             | Motorcyclist       |                            | On/near                               | 1670 Lakewood Avenue, SE, Atlanta,                  |
| 55             | 30             | American             | M           | Driver             | 30315-                     | roadway                               | Georgia   |
|                |                | Black or             |             | MVA-               |                            |                                       |   |
|                |                | African-             |             | Motorcyclist       |                            | On /near                              |   |
| 56             | 30             | American             | M           | Driver             | 30312-                     | roadway                               | I75S & I20E Ramp Atlanta, GA 30312                  |
|                |                | Black or             |             |                    |                            |                                       |   |
|                |                | African-             | _           |                    |                            | On/near                               | DeFoors Ferry and Warren Court, Atlanta,            |
| 57             | 31             | American             | F           | MVA-Driver         | 30318-                     | roadway                               | Ga. 30318   |
|                |                | Black or<br>African- |             | MVA-               |                            | On/near                               |   |
| 58             | 31             | American             | F           | Occupant           | 30303-                     | roadway                               | Ellis And Fort St. Atl. Ga.                         |
| 36             | 31             | American             | -           | Occupant           | 30303-                     | Toauway                               | South Fulton Parkway & Campbellton                  |
| 59             | 31             | White                | F           | MVA-Driver         | 30268-                     | Road                                  | Redwine Road  |
| - 00           | 0.             | VVIIICO              | ·           | WWW BING           | 00200                      | rtoud                                 | I-20 at Fulton Industrial Blvd, Atlanta,            |
| 60             | 32             | White                | М           | MVA-Driver         | 30336-                     | Interstate                            | Georgia   |
|                |                | Black or             |             |                    |                            |                                       |   |
|                |                | African-             |             |                    |                            |                                       | I-75 North, one mile north of Cleveland             |
| 61             | 33             | American             | M           | MVA-Driver         | 30315-                     | On roadway                            | Ave., Atlanta, GA                                   |
|                |                | Black or             |             |                    |                            |                                       |   |
|                |                | African-             | 1           |                    |                            |                                       | Hwy 166 EB in between Maxwell Rd and                |
| 62             | 33             | American             | М           | MVA-Driver         | Unknown                    | Roadway                               | Delowe Drive Atlanta, GA                            |
| 63             | 34             | White                | F           | MIVA Driver        | Unknown                    | Road                                  | Hamby Rd. in between Southside Dr. and              |
| 03             | 34             | Black or             | Г           | MVA-Driver         | Unknown                    | Road                                  | Hopewell Rd Alpharetta, GA                          |
|                |                | African-             |             |                    |                            |                                       | Pryor Road at Ridge Avenue, Atlanta,                |
| 64             | 34             | American             | М           | MVA-Driver         | 30315-                     | Street                                | Georgia, 30315                                      |
|                |                | Some other           |             | MVA-               |                            |                                       |   |
| 65             | 34             | race                 | M           | Pedestrian         | Unknown                    | Roadway                               | MLK @ National Dr., Atlanta, GA                     |
|                |                | Black or             |             |                    |                            |                                       |   |
|                |                | African-             |             |                    |                            |                                       |   |
| 66             | 34             | American             | M           | MVA-Driver         | 30344-                     | Roadway                               | 951 Dunlap Ave. East Point, Ga. 30344               |
|                |                |                      |             | MVA-               |                            |                                       |   |
| 67             | 24             | \ \                  |             | Motorcyclist       | Links access               | City at a st                          | N. Himblead 9 Messymton Atlanta Ca                  |
| 67             | 34             | White                | М           | Driver             | Unknown                    | City street                           | N. Highland & Wessynton Atlanta, Ga.                |
|                |                | Black or<br>African- |             | MVA-               |                            | On/near                               | Highway 92 @ Butner Rd., Fairburn, GA               |
| 68             | 35             | American             | F           | Pedestrian         | 30312-                     | roadway                               | 30312   |
| - 00           | - 00           | Black or             | +           | i cacoman          | 00012                      | Todaway                               | 00012   |
|                |                | African-             |             |                    |                            |                                       | South Fulton Parkway @ Derrick Road,                |
| 69             | 35             | American             | F           | MVA-Driver         | 30349-                     | Roadway                               | College Park, GA                                    |
|                |                | Black or             |             |                    |                            |                                       |   |
|                |                | African-             |             | MVA-               |                            |                                       | State Rd 9 (Hwy 195) and Palmcoast                  |
| 70             | 36             | American             | F           | Occupant           | Unknown                    | Interstate                            | Parkway Palmcoast, Florida                          |
|                |                | Black or             |             | MVA-               |                            | 01-1-                                 | Loo and the second at One it all Assessment Atlanta |
| 74             | 26             | African-             | N.4         | Motorcyclist       | Unknown                    | State                                 | I-20 eastbound at Capitol Avenue, Atlanta,          |
| 71             | 36             | American             | M           | Driver             | Unknown                    | highway<br>On/near                    | Georgia 400 Southbound just before Sidney Marcus    |
| 72             | 37             | White                | М           | MVA-Driver         | Unknown                    | roadway                               | Blvd Exit   |
| 12             | , J,           | Black or             |             | W.V. Dilvoi        | CHARLOWIT                  | Todaway                               |   |
|                |                | African-             |             |                    |                            |                                       |   |
| 73             | 37             | American             | F           | MVA-Driver         | 30311-                     | Street                                | 820 Beecher St. S/W, Atlanta, Ga.                   |
|                |                | Black or             |             |                    |                            |                                       |   |
|                |                | African-             |             | MVA-               |                            | On/near                               | Intersection of Northside Drive, NW &               |
| 74             | 37             | American             | M           | Pedestrian         | 30312-                     | roadway                               | Larkin Street,SW Atlanta,GA                         |
|                | 0.0            | ) A //- 'r           | 1           | NAV/A 5 :          | 00004                      | County                                | Dodson Rd. near Highpoint Rd, Union City,           |
| 75             | 38             | White                | М           | MVA-Driver         | 30291-                     | road                                  | GA  |
|                |                | Black or<br>African- |             | MVA-               |                            | Interstate                            | 75/85 Southbound 1/2 mile South of                  |
| 76             | 38             | African-<br>American | F           | Occupant           | Unknown                    | roadway                               | University Avenue                                   |
| 7.0            | 30             | Some other           | +'          | MVA-               | CHRIOWII                   | Todoway                               | 5555 Roswell Rd. Sandy Springs, GA                  |
| 77             | 38             | race                 | F           | Pedestrian         | 30342-                     | Roadway                               | 30342   |
|                | - 55           |                      | 1           | MVA-               | 000.2                      | On/near                               | Peachtree Road & Peachtree Battle, NE,              |
| 78             | 39             | White                | М           | Bicyclist          | 30324-                     | roadway                               | Atlanta, GA 30324                                   |
|                |                | Black or             |             |                    |                            | , , , , , , , , , , , , , , , , , , , |   |
|                |                |                      | 1           | MVA-               | 1                          | 1                                     | 4485 Fulton Industrial Blvd. Atlanta, GA            |
|                |                | African-             |             |                    |                            |                                       | •   |
| 79             | 39             | African-<br>American | F           | Pedestrian         | 30331-                     | City street                           | 30331   |
|                |                | American             |             | Pedestrian<br>MVA- |                            | ,                                     | 30331  Roswell Road @ Sugarmill Road Sandy          |
| 79<br>80<br>81 | 39<br>39<br>39 |                      | F<br>F<br>M | Pedestrian         | 30331-<br>30350-<br>30315- | Street Front yard                     | 30331   |

| 1   |            | African-             |     |                    |            | of house                  | Georgia 30315  |
|-----|------------|----------------------|-----|--------------------|------------|---------------------------|--|
|     |            | American             | +   | MVA-               |            |                           |  |
|     |            |                      |     | Motorcyclist       |            |                           | Campbellton-Redwine Rd and Woodruff                                  |
| 82  | 40         | White                | М   | Driver             | 30268-     | Road                      | Rd., Palmetto, Ga. 30268   |
|     |            | Black or             | 1   |                    | 00200      | 11000                     | rtar, ramotto, gar cozco   |
|     |            | African-             |     |                    |            | Interstate                |  |
| 83  | 41         | American             | M   | MVA-Driver         | 30213-     | highway                   | I-85 South at Senoia Road, Fairburn, GA                              |
|     |            | Black or             |     |                    |            |                           |  |
| 0.4 |            | African-             | _   | 10/A D :           | 00040      |                           | D 14 II  |
| 84  | 41         | American             | F   | MVA-Driver         | 30316-     | Street                    | DeKalb and Elizabeth Ave. Atl Ga. 30316                              |
| 85  | 42         | White                | М   | MV/A Driver        | 30331-     | Road                      | 3600 blk of Camp Creek Pkwy near Market<br>Place Blvd, Atl, GA 30331 |
| 65  | 42         | Black or             | IVI | MVA-Driver         | 30331-     | Roau                      | Flace Bivu, Ali, GA 30331  |
|     |            | African-             |     | MVA-               |            | On/near                   |  |
| 86  | 43         | American             | М   | Occupant           | 30344-     | roadway                   | 951 Dunlap Ave. East Point, Ga. 30344                                |
|     |            |                      |     |                    |            | State                     | Hwy SC 130 (lat. 34.545580; long.                                    |
| 87  | 44         | White                | М   | MVA-Driver         | Unknown    | highway                   | 82.590770) (Oconee Co, SC)   |
|     |            | Black or             |     |                    |            |                           |  |
|     |            | African-             |     | MVA-               |            | On/near                   | 166 Westbound West of Delowe Drive                                   |
| 88  | 44         | American             | М   | Pedestrian         | 30311-     | roadway                   | Atlanta, Georgia 30311   |
|     |            |                      |     | MVA-               |            | Interstate                | I-75 Northbound at University Avenue SW,                             |
| 89  | 45         | White                | M   | Pedestrian         | 30315-     | highway                   | Atlanta, Georgia 30315   |
|     |            | Black or             |     |                    |            |                           |  |
| 90  | 45         | African-<br>American | М   | MVA-Driver         | 30336-     | Road                      | Huny 70 8 Westgete Berkway 20226                                     |
| 90  | 40         | American             | IVI | WVA-DIIVEI         | 30330-     | State                     | Hwy 70 & Westgate Parkway 30336  Campbellton-Fairburn Road @ Rataree |
| 91  | 45         | White                | М   | MVA-Driver         | Unknown    | highway                   | Road Fairburn, Georgia   |
| 31  | 40         | VVIIILE              | IVI | MVA-Dilvei         | OTIKITOWIT | Highway                   | Road Fairburn, Georgia   |
|     |            |                      |     | Motorcyclist       |            |                           |  |
| 92  | 45         | White                | М   | Driver             | Unknown    | Interstate                | Interstate 85 near Senoia Rd.  |
|     |            |                      |     |                    |            |                           | Intersection of Monroe Drive, NE and 8th                             |
| 93  | 46         | White                | M   | MVA-Driver         | 30308-     | Street                    | Street, NE Atlanta, GA   |
|     |            |                      |     | MVA-               |            |                           |  |
| 94  | 47         | White                | M   | Pedestrian         | 30311-     | Interstate                | I285S & Cascade Rd. Atlanta, GA 30311                                |
|     |            | Black or             |     |                    |            |                           |  |
| 0.5 | 40         | African-             |     | 10/A D :           | 00040      |                           | N. 4. 1. 5. 14. 1. 0. A4. 0.   |
| 95  | 49         | American             | M   | MVA-Driver         | 30318-     | Roadway                   | Northside Dr. and Kennedy St. Atl. Ga.                               |
| 00  | <b>50</b>  | \\/\langle_i+_       |     | M// Dair           | 20220      | Davida a lat              | Abernathy Rd and Roswell Rd., Sandy                                  |
| 96  | 50         | White                | M   | MVA-Driver<br>MVA- | 30328-     | Parking lot<br>Interstate | Springs, GA 30328 I285N, North of Bolton Road, Atlanta,              |
| 97  | 50         | White                | М   | Pedestrian         | 30331-     | highway                   | Georgia  |
| 51  | - 30       | VVIIIC               | IVI | 1 Cucstilaii       | 30331      | Interstate                | Georgia  |
| 98  | 50         | White                | М   | MVA-Driver         | 30213-     | roadway                   | I-85 South at Senoia Road, Fairburn, GA                              |
|     |            |                      |     | MVA-               |            |                           |  |
|     |            |                      |     | Motorcyclist       |            | Near                      | Intersection of Arnold Mill Road and Cox                             |
| 99  | 50         | White                | М   | Driver             | 30004-     | roadway                   | Road Alpharetta GA 30004   |
|     |            | Black or             |     |                    |            |                           |  |
|     |            | African-             | 1_  |                    |            |                           |  |
| 100 | 51         | American             | F   | MVA-Driver         | 30349-     | Parking lot               | 5371 Old National Hwy. Atlanta, Ga. 30349                            |
| 404 | 50         | 10/le iz -           |     | MANA Del           | 20222      | Desitivi                  | 285 E/B at Riverside, Sandy Springs, GA                              |
| 101 | 53         | White                | M   | MVA-Driver         | 30328-     | Roadway                   | 30328  |
| 102 | 53         | White                | М   | MVA-Driver         | 30004-     | On/near                   | Hamby Rd & Hopewell Rd Alpharetta, GA 30004                          |
| 102 | აა         | Black or             | IVI | ww-Dilver          | 30004-     | roadway                   | 30004  |
|     |            | African-             |     |                    |            | Freeway                   | Flat Shoals Road at Interstate I-85, Union                           |
| 103 | 53         | American             | М   | MVA-Driver         | 30291-     | onramp                    | City, GA 30291   |
| 100 |            | , J. 10ul 1          | 1   | MVA-               | 00201      | JJ.                       | 5y, 55525.   |
|     |            |                      |     | Motorcyclist       |            |                           | "I 20" East, near Fulton Ind. Blvd. entrance                         |
| 104 | 53         | White                | M   | Driver             | Unknown    | On roadway                | ramp, Atl., Ga.  |
|     |            | Black or             |     |                    |            |                           |  |
|     |            | African-             |     | MVA-               |            |                           | Northside Drive & Kennedy Street, Atlanta,                           |
| 105 | 54         | American             | F   | Occupant           | Unknown    | Roadway                   | Ga.  |
|     |            |                      |     | MVA-               |            | 0.7                       | Lifetone 20 of Cold Life 10: 5 To 1                                  |
| 400 | <b>-</b> 4 | \\ /\-:+-            |     | Motorcyclist       | 20242      | On/near                   | Highway 29 at Strickland Street, Fairburn,                           |
| 106 | 54         | White                | M   | Driver             | 30213-     | roadway                   | Ga.  |
| 107 | 56         | Asian                | F   | MVA-Driver         | 30310-     | Interstate roadway        | Interstate 20 @ MLK Jr. Dr. 30310                                    |
|     |            |                      | _   |                    |            | 1                         | †  |
| 108 | 56         | White<br>Black or    | M   | MVA-Driver         | 30075-     | Street                    | 12450 Arnold Mill Road, Roswell, GA                                  |
|     |            | African-             |     | MVA-               |            |                           |  |
| 109 | 57         | American             | F   | Occupant           | 30315-     | Freeway                   | 911 Fairburn Rd., SW Atlanta, GA, 30315                              |
|     |            | 1                    | F   | •                  |            | 1                         |  |
| 110 | 58         | Black or             | F   | MVA-Driver         | 30303-     | Street                    | Piedmont Ave. NE & Baker St. NE Atlanta,                             |

|     |                 | African-<br>American             |     |                    |         |                       | GA 30303  |
|-----|-----------------|----------------------------------|-----|--------------------|---------|-----------------------|---|
| 111 | 59              | White                            | F   | MVA-Driver         | Unknown | Interstate<br>highway | 400 Northbound, approx. 1/2 mile from Lenox Road Exit                           |
| 112 | 59              | Black or<br>African-<br>American | М   | MVA-Driver         | Unknown | Freeway               | I20 1/2 mile east of Fulton Industrial Blvd,<br>Atlanta, GA                     |
| 112 | - 55            | Black or<br>African-             | IVI | MVA-               | OHRHOWH | Treeway               | Adama, OA   |
| 113 | 59              | American                         | F   | Pedestrian<br>MVA- | Unknown | Roadway<br>Street     | Hwy 166 and Jonesboro Road, Georgia, Bolton Road & Marietta Street, Atlanta, GA |
| 114 | 59              | White                            | М   | Bicyclist          | 30318-  | intersection          | 30318   |
| 115 | 61              | Black or<br>African-<br>American | М   | MVA-<br>Pedestrian | 30337-  | Street                | Camp Creek Parkway At Conley St.,<br>College Park, GA, 30337                    |
| 116 | 62              | White                            | F   | MVA-<br>Occupant   | Unknown | Street                | Tucker, Georgia   |
| 117 | 62              | White                            | М   | MVA-Driver         | 30315-  | Freeway               | I-75 North at Pryor Street Overpass,<br>Atlanta, GA                             |
| 118 | 63              | White                            | M   | MVA-Driver         | Unknown | Interstate<br>highway | I-20 East @ I-285 North   |
| 119 | 63              | White                            | М   | MVA-<br>Bicyclist  | 30022-  | Roadway               | Medlock Bridge Road/Medlock Crossing Pkwy, Alpharetta, Ga., 30022               |
| 120 | 64              | White                            | М   | MVA-Driver         | Unknown | Highway               | Florida   |
| 121 | 66              | Black or<br>African-<br>American | М   | MVA-<br>Pedestrian | 30310-  | City street           | Manford Rd,SW & Dill Ave.,SW @<br>Metropolitan Pkwy, SW Atlanta, GA             |
| 122 | 67              | Black or<br>African-<br>American | M   | MVA-Driver         | 30312-  | Street                | Northside Dr. & Jones St. Atlanta, Ga. 30312                                    |
| 123 | 68              | Black or<br>African-<br>American | М   | MVA-<br>Pedestrian | 30315-  | Street                | 349 Cleveland Avenue, SW, Atlanta, Ga. 30315                                    |
| 124 | 69              | Black or<br>African-<br>American | М   | MVA-Driver         | 30310-  | Road                  | Campbellton Road S. W. and Wells, S. W.,<br>Atlanta, Ga. 30310                  |
| 125 | 74              | Black or<br>African-<br>American | М   | MVA-Driver         | 30213-  | On/near roadway       | Roosevelt Highway and John Rivers Road, Fairburn, Ga.                           |
| 126 | 77              | Black or<br>African-<br>American | F   | MVA-Driver         | 30318-  | Road                  | 1350 West Marietta, St. Atlanta, Ga. 30318                                      |
| 127 | 77              | White                            | F   | MVA-Driver         | Unknown | Highway               | Highway 411, 10 miles east of Centre PD station, Centre, Alabama                |
| 128 | 83              | Black or<br>African-<br>American | М   | MVA-Driver         | 30316-  | On/near roadway       | I-20 Eastbound at Moreland Ave, Atlanta,<br>GA 30316                            |
| 129 | 85              | White                            | M   | MVA-Driver         | 30268-  | On/near<br>roadway    | Cascade-Palmetto Highway, Atlanta, GA   |
| 130 | 88              | White                            | F   | MVA-<br>Occupant   | 30318-  | Street                | 1140 Marietta Blvd, Atlanta, GA   |
| 131 | Not reported    | Some other race                  | М   | MVA-Driver         | 30350-  | Street                | Across the street from 600 Morgan Falls<br>Road Atlanta, GA                     |
| 132 | Not<br>reported | Some other race                  | М   | MVA-<br>Occupant   | 30344-  | Road                  | 3505 Redwine Road East Point, Georgia<br>30344                                  |

## **SECTION V. MANNER OF DEATH: HOMICIDE**

Figure 13. Number and percentage of certified deaths by Sex (n=149)

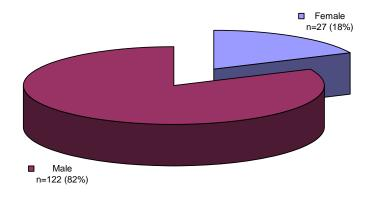


Figure 14. Number of certified deaths by Age group (n=149)

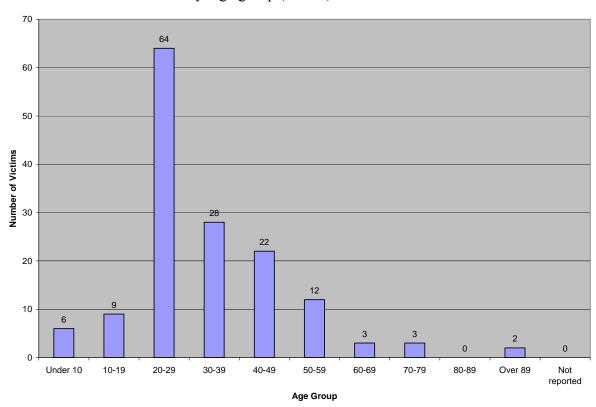


Table 14. Race by Sex Cross-Tabulation of certified deaths (n=149) for Homicides

|                            | SEX    |      |       |
|----------------------------|--------|------|-------|
| RACE                       | Female | Male | Total |
| Black or African- American | 22     | 105  | 125   |
| White                      | 2      | 9    | 11    |
| Some other race            | 3      | 8    | 11    |
| Total =                    | 27     | 122  | 149   |

Table 15. Race by Ethnicity Cross-Tabulation of certified deaths (n=149) for Homicides

|                            | HISPA |     |       |
|----------------------------|-------|-----|-------|
| RACE                       | YES   | NO  | Total |
| Black or African- American | 0     | 127 | 127   |
| White                      | 1     | 10  | 11    |
| Some other race            | 11    | 0   | 11    |
| Total =                    | 12    | 137 | 149   |

Table 16. Number of certified deaths for each Zip code (Incident) (n=149)

| ZIP CODE | Number of Victims | Percent |
|----------|-------------------|---------|
| 30022-   | 1                 | 0.67    |
| 30213-   | 1                 | 0.67    |
| 30291-   | 1                 | 0.67    |
| 30296-   | 1                 | 0.67    |
| 30303-   | 2                 | 1.34    |
| 30305-   | 2                 | 1.34    |
| 30307-   | 1                 | 0.67    |
| 30308-   | 7                 | 4.70    |
| 30309-   | 2                 | 1.34    |
| 30310-   | 13                | 8.72    |
| 30311-   | 6                 | 4.03    |
| 30312-   | 10                | 6.71    |
| 30314-   | 11                | 7.38    |
| 30315-   | 14                | 9.40    |
| 30316-   | 3                 | 2.01    |
| 30318-   | 23                | 15.44   |
| 30322-   | 1                 | 0.67    |
| 30324-   | 4                 | 2.68    |
| 30328-   | 1                 | 0.67    |
| 30330-   | 1                 | 0.67    |
| 30331-   | 10                | 6.71    |
| 30336-   | 3                 | 2.01    |
| 30337-   | 2                 | 1.34    |
| 30342-   | 4                 | 2.68    |
| 30344-   | 8                 | 5.37    |
| 30349-   | 8                 | 5.37    |
| 30350-   | 2                 | 1.34    |
| 30354-   | 4                 | 2.68    |
| Unknown  | 3                 | 2.01    |
| Total =  | 149               | 100.00  |

Table 17. Number of certified deaths for each cause of homicide death investigated in 2004 (n=149)

| Case Code              | Number of Deaths | Per cent |
|------------------------|------------------|----------|
| Altercation-Exertion   | 1                | 0.67     |
| Asphyxia-Strangulation | 4                | 2.68     |
| Blunt Force            | 15               | 10.07    |
| Blunt Force-Chop       | 1                | 0.67     |
| Drug Death-Poisoning   | 1                | 0.67     |
| Gun                    | 68               | 45.64    |
| Gun-Assault            | 3                | 2.01     |
| Gun-Handgun            | 24               | 16.11    |
| Gun-Pistol             | 8                | 5.37     |
| Gun-Revolver           | 3                | 2.01     |
| Gun-Rifle              | 2                | 1.34     |
| Gun-Shotgun            | 5                | 3.36     |
| MVA-Driver             | 1                | 0.67     |
| Restraint-Associated   | 1                | 0.67     |
| Sharp Instrument       | 5                | 3.36     |
| Sharp Instrument-Knife | 7                | 4.70     |
| Total =                | 149              | 100.00   |

### **SECTION VI: MANNER OF DEATH: SUICIDE**

Figure 15. Number and percentage of certified deaths by Sex (n=77)

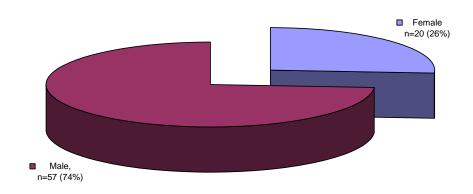


Figure 16. Number of certified deaths by Age group (n=77)

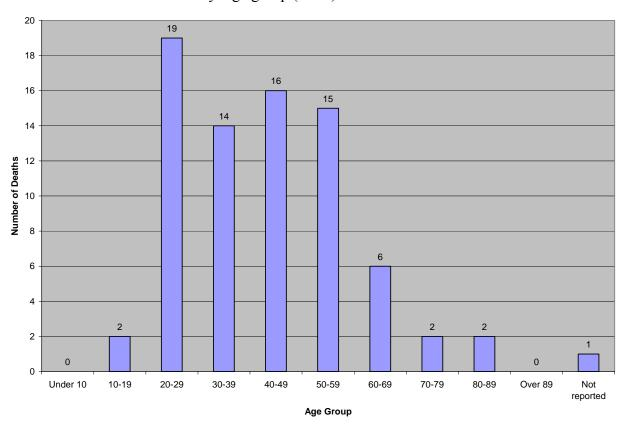


Table 18. Race by Sex cross-tabulation of certified deaths (n=77) for Suicides

|                            | SEX    |      |       |
|----------------------------|--------|------|-------|
| RACE                       | Female | Male | Total |
| Black or African- American | 4      | 16   | 20    |
| White                      | 13     | 38   | 51    |
| Asian                      | 2      | 1    | 3     |
| Some other race            | 1      | 2    | 3     |
| Total =                    | 20     | 57   | 77    |

Table 19. Race by Ethnicity cross-tabulation of certified deaths (n=77) for Suicides

|                            | HISPA |    |       |
|----------------------------|-------|----|-------|
| RACE                       | YES   | NO | Total |
| Black or African- American | 0     | 20 | 20    |
| White                      | 2     | 49 | 51    |
| Asian                      | 0     | 3  | 3     |
| Some other race            | 3     | 0  | 3     |
| Total =                    | 5     | 72 | 77    |

Table 20. Number of certified deaths for each Zip Code (Incident) (n=77) for Suicides

| ZIP CODE | Number of Deaths | Percent |
|----------|------------------|---------|
| 30004-   | 4                | 5.19    |
| 30005-   | 1                | 1.30    |
| 30022-   | 1                | 1.30    |
| 30024-   | 1                | 1.30    |
| 30075-   | 2                | 2.60    |
| 30076-   | 4                | 5.19    |
| 30090-   | 1                | 1.30    |
| 30213-   | 1                | 1.30    |
| 30303-   | 1                | 1.30    |
| 30305-   | 2                | 2.60    |
| 30306-   | 2                | 2.60    |
| 30307-   | 1                | 1.30    |
| 30308-   | 4                | 5.19    |
| 30309-   | 4                | 5.19    |
| 30310-   | 4                | 5.19    |
| 30311-   | 3                | 3.90    |
| 30312-   | 1                | 1.30    |
| 30314-   | 1                | 1.30    |
| 30315-   | 2                | 2.60    |
| 30316-   | 2                | 2.60    |
| 30318-   | 3                | 3.90    |
| 30319-   | 1                | 1.30    |
| 30324-   | 8                | 10.39   |
| 30327-   | 1                | 1.30    |
| 30328-   | 2                | 2.60    |
| 30330-   | 1                | 1.30    |
| 30331-   | 1                | 1.30    |
| 30336-   | 2                | 2.60    |
| 30337-   | 3                | 3.90    |
| 30342-   | 4                | 5.19    |
| 30344-   | 1                | 1.30    |
| 30349-   | 1                | 1.30    |
| 30350-   | 7                | 9.09    |
| Total =  | 77               | 100.00  |

Table 21. Number of certified deaths for each method of suicide (n=77) for Suicides

| Case Code                 | Number of Deaths | Per cent |
|---------------------------|------------------|----------|
| Asphyxia-Hanging          | 15               | 19.48    |
| Asphyxia-Suffocation      | 2                | 2.60     |
| Drowning-River            | 1                | 1.30     |
| Drug Death-Poisoning      | 10               | 12.99    |
| Gun                       | 3                | 3.90     |
| Gun-Handgun               | 17               | 22.08    |
| Gun-Pistol                | 2                | 2.60     |
| Gun-Revolver              | 10               | 12.99    |
| Gun-Rifle                 | 1                | 1.30     |
| Jump before vehicle       | 1                | 1.30     |
| Jump from Height          | 4                | 5.19     |
| Poisoning-CO with no fire | 4                | 5.19     |
| Poisoning-Not Drug or CO  | 3                | 3.90     |
| Sharp Instrument          | 2                | 2.60     |
| Train-Commercial          | 2                | 2.60     |
| Total =                   | 77               | 100.00   |

# **SECTION VII. MANNER OF DEATH: UNDETERMINED**

Figure 17. Number and percentage of certified deaths by Sex (n=34)

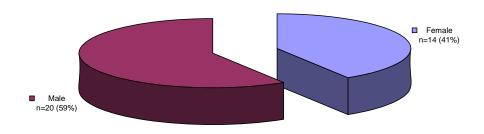


Figure 18. Number of certified deaths by Age group (n=34)

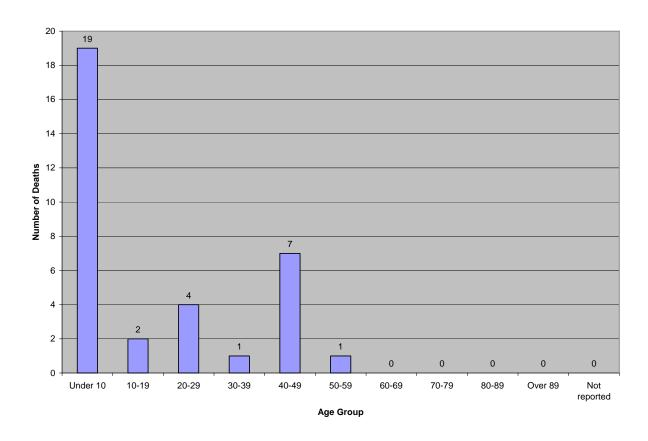


Table 22. Race by Sex cross-tabulation of certified deaths (n=34)

|                            | SEX    |      |       |
|----------------------------|--------|------|-------|
| RACE                       | Female | Male | Total |
| Black or African- American | 10     | 16   | 26    |
| White                      | 4      | 4    | 8     |
| Total =                    | 14     | 20   | 34    |

Table 23. Race by Ethnicity cross-tabulation of certified deaths (n=34)

|                            | HISPANIC |    |       |
|----------------------------|----------|----|-------|
| RACE                       | YES      | NO | Total |
| Black or African- American | 1        | 25 | 26    |
| White                      | 0        | 8  | 8     |
| Total =                    | 1        | 33 | 34    |

Table 24. Number of certified deaths for each Zip Code (Incident) (n=34) for manner Undetermined

| ZIP CODE | Number of Deaths | Percent |
|----------|------------------|---------|
| 30075-   | 2                | 5.88    |
| 30291-   | 1                | 2.94    |
| 30309-   | 3                | 8.82    |
| 30310-   | 5                | 14.71   |
| 30311-   | 1                | 2.94    |
| 30312-   | 2                | 5.88    |
| 30313-   | 1                | 2.94    |
| 30314-   | 2                | 5.88    |
| 30315-   | 4                | 11.76   |
| 30318-   | 3                | 8.82    |
| 30328-   | 1                | 2.94    |
| 30331-   | 2                | 5.88    |
| 30336-   | 1                | 2.94    |
| 30342-   | 1                | 2.94    |
| 30349-   | 3                | 8.82    |
| 30354-   | 2                | 5.88    |
| Total =  | 34               | 100.00  |

Table 25. Number of certified deaths for each case code (n=34) for manner Undetermined

| Case Code                    | Number of Deaths | Per cent |
|------------------------------|------------------|----------|
| Blunt Force                  | 1                | 2.94     |
| Cardiac-ASCVD-IHD            | 1                | 2.94     |
| Drowning-Other               | 1                | 2.94     |
| Drug Death-Poisoning         | 1                | 2.94     |
| Drug Death-Poisoning+Disease | 2                | 5.88     |
| Fall-From Height             | 2                | 5.88     |
| Gun-Handgun                  | 1                | 2.94     |
| MVA-Occupant                 | 1                | 2.94     |
| MVA-Pedestrian               | 1                | 2.94     |
| SIDSOID-Classic              | 2                | 5.88     |
| SIDSOID-Disease              | 2                | 5.88     |
| SIDSOID-Not SIDS             | 1                | 2.94     |
| SIDSOID-Stressor             | 11               | 32.35    |
| Undetermined                 | 7                | 20.59    |
| Total =                      | 34               | 100.00   |

<sup>\*</sup>It is office policy in SIDS-like cases to certify the manner of death as undetermined rather than natural unless another manner of death is identified. "Stressor" indicates some risk factor was present such as soft bedding. "Disease" means that disease was present but significance in causing death is unknown. "Both" means that disease and a stressor were present. "Classic" means that neither disease nor a stressor was identified. "Not SIDS" means that the circumstances were not consistent with SIDS but a specific cause of death was not determined.

### **SECTION VIII. MANNER OF DEATH: NATURAL**

Figure 19. Number and percentage of certified deaths by Sex (n=761) for Natural Deaths

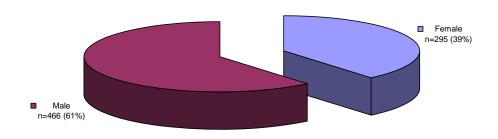


Figure 20. Number of certified deaths by Age group (n=761) for Natural Deaths

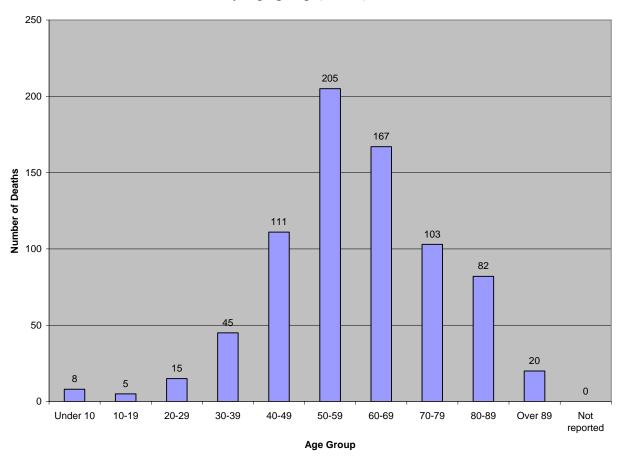


Table 26. Race by Sex cross-tabulation of certified deaths (n=761) for Natural Deaths

|                            | SE     |      |       |
|----------------------------|--------|------|-------|
| RACE                       | Female | Male | Total |
| Black or African- American | 221    | 311  | 532   |
| White                      | 69     | 146  | 215   |
| Asian                      | 3      | 5    | 8     |
| Some other race            | 1      | 4    | 5     |
| Not reported               | 1      | 0    | 1     |
| Total =                    | 295    | 466  | 761   |

Table 27. Race by Ethnicity cross-tabulation of certified deaths (n=761) for Natural Deaths

|                            |     | HISPANIC |              |       |
|----------------------------|-----|----------|--------------|-------|
| RACE                       | YES | NO       | Not Reported | Total |
| Black or African- American | 0   | 532      | 0            | 0     |
| White                      | 2   | 213      | 0            | 0     |
| Asian                      | 0   | 8        | 0            | 0     |
| Some other race            | 5   | 0        | 0            | 0     |
| Not reported               | 0   | 0        | 1            | 1     |
| Total =                    | 7   | 753      | 1            | 761   |

Table 28. Number of certified deaths for each Zip code (Incident) (n=761) for Natural Deaths

| ZIP<br>CODE | Number of<br>Deaths | Percent |
|-------------|---------------------|---------|
| 30004-      | 18                  | 2.37    |
| 30005-      | 6                   | 0.79    |
| 30009-      | 1                   | 0.13    |
| 30022-      | 11                  | 1.45    |
| 30024-      | 1                   | 0.13    |
| 30028-      | 1                   | 0.13    |
| 30030-      | 1                   | 0.13    |
| 30069-      | 1                   | 0.13    |
| 30075-      | 14                  | 1.84    |
| 30076-      | 15                  | 1.97    |
| 30097-      | 4                   | 0.53    |
| 30213-      | 9                   | 1.18    |
| 30229-      | 1                   | 0.13    |
| 30268-      | 5                   | 0.66    |
| 30291-      | 23                  | 3.02    |
| 30296-      | 1                   | 0.13    |
| 30303-      | 18                  | 2.37    |
| 30305-      | 13                  | 1.71    |
| 30306-      | 7                   | 0.92    |
| 30307-      | 2                   | 0.26    |
| 30308-      | 17                  | 2.23    |
| 30309-      | 9                   | 1.18    |
| 30310-      | 56                  | 7.36    |
| 30311-      | 26                  | 3.42    |
| 30312-      | 36                  | 4.73    |
| 30313-      | 6                   | 0.79    |
| 30314-      | 31                  | 4.07    |

| ZIP     | Number of | Doroont |
|---------|-----------|---------|
| CODE    | Deaths    | Percent |
| 30315-  | 50        | 6.57    |
| 30316-  | 7         | 0.92    |
| 30317-  | 1         | 0.13    |
| 30318-  | 77        | 10.12   |
| 30319-  | 1         | 0.13    |
| 30324-  | 16        | 2.1     |
| 30326-  | 3         | 0.39    |
| 30327-  | 12        | 1.58    |
| 30328-  | 16        | 2.1     |
| 30330-  | 1         | 0.13    |
| 30331-  | 48        | 6.31    |
| 30334-  | 2         | 0.26    |
| 30335-  | 1         | 0.13    |
| 30336-  | 8         | 1.05    |
| 30337-  | 15        | 1.97    |
| 30338-  | 1         | 0.13    |
| 30342-  | 13        | 1.71    |
| 30344-  | 52        | 6.83    |
| 30345-  | 1         | 0.13    |
| 30349-  | 48        | 6.31    |
| 30350-  | 9         | 1.18    |
| 30354-  | 30        | 3.94    |
| 30365-  | 1         | 0.13    |
| 30378-  | 1         | 0.13    |
| 30380-  | 1         | 0.13    |
| Unknown | 13        | 1.71    |
| Total = | 761       | 100     |

Table 29. Number of certified deaths for each cause of natural death investigated in 2004 (n=761)

| Case Code                     | Number of<br>Deaths | Per cent |
|-------------------------------|---------------------|----------|
| Aneurysm Rupture              | 3                   | 0.39     |
| Aorta Dissection              | 5                   | 0.66     |
| Bone disease                  | 1                   | 0.13     |
| Cardiac                       | 47                  | 6.18     |
| Cardiac-Anomaly               | 3                   | 0.39     |
| Cardiac-ASCVD-IHD             | 203                 | 26.68    |
| Cardiac-Cardiomyopathy        | 21                  | 2.76     |
| Cardiac-Endocarditis          | 1                   | 0.13     |
| Cardiac-Hypertension          | 192                 | 25.23    |
| Dementia-Alzheimers           | 3                   | 0.39     |
| Dementia-NOS                  | 1                   | 0.13     |
| Diabetes                      | 9                   | 1.18     |
| Diabetes-IDDM                 | 6                   | 0.79     |
| Diabetes-Ketoacidosis         | 6                   | 0.79     |
| Diabetes-NIDDM                | 1                   | 0.13     |
| Drug Death-Poisoning+Injury   | 1                   | 0.13     |
| Drug-Death-Chronic Abuse      | 42                  | 5.52     |
| Endocrine Disease             | 2                   | 0.26     |
| Fracture-Pathologic           | 1                   | 0.13     |
| GI Tract Disease              | 9                   | 1.18     |
| Hematologic Disorder          | 2                   | 0.26     |
| Hepatobiliary Disease         | 2                   | 0.26     |
| Heritable-Genetic-Congenital  | 8                   | 1.05     |
| Infection                     | 2                   | 0.26     |
| Infection-HIV-AIDS            | 15                  | 1.97     |
| Infection-Lung                | 20                  | 2.63     |
| Infection-Nervous System      | 3                   | 0.39     |
| Infection-TB                  | 1                   | 0.13     |
| Neoplasm                      | 26                  | 3.42     |
| Nervous System                | 5                   | 0.66     |
| Nervous System- Stroke        | 1                   | 0.13     |
| Nervous System-Hemorrhage     | 4                   | 0.53     |
| Nervous System-Hemorrhage-HBP | 4                   | 0.53     |
| Nonspecific Natural           | 28                  | 3.68     |
| Obesity                       | 2                   | 0.26     |
| Pancreatitis                  | 1                   | 0.13     |
| Pregnancy-Complication        | 2                   | 0.26     |
| Prematurity                   | 1                   | 0.13     |
| Psychiatric Disorder          | 7                   | 0.92     |
| Pulmonary                     | 2                   | 0.26     |
| Pulmonary-Asthma              | 5                   | 0.66     |
| Pulmonary-COPD                | 11                  | 1.45     |
| Renal Disease                 | 14                  | 1.84     |
| Sarcoidosis                   | 2                   | 0.26     |
| Seizure Disorder              | 2                   | 0.26     |
| Seizure Disorder-Idiopathic   | 5                   | 0.66     |
| Skeletal Disorder             | 1                   | 0.13     |
| Thromboemboli                 | 23                  | 3.02     |
| Treatment Complication        | 5                   | 0.66     |
| Total =                       | 761                 | 100      |

# **SECTION IX: Special Topics**

**Table 30: Deaths Among the Homeless** 

Certified (AJ) deaths among the homeless, manner and cause code by sex and race\*, 2006 (n=32)

|              |                                  | Total Female |       | Male |           |   | Total<br>Male |       | All<br>Cases |           |   |       |
|--------------|----------------------------------|--------------|-------|------|-----------|---|---------------|-------|--------------|-----------|---|-------|
|              |                                  | •            | Cilia |      | Temale    |   |               | viaic |              | IVICIC    |   | All   |
| MANNER       | Cause Code                       | В            | W     | 0    | All Races |   | В             | W     | 0            | All Races |   | Races |
|              | I =                              |              |       |      | _         |   |               | _     | _            |           |   | _     |
| ACCIDENT     | Burn-Clothing Fire               | 0            | 0     | 0    | 0         |   | 1             | 0     | 0            | 1         |   | 1     |
|              | Cardiac-Hypertension             | 0            | 0     | 0    | 0         |   | 1             | 0     | 0            | 1         |   | 1     |
|              | Drug Death-Poisoning             | 0            | 0     | 0    | 0         |   | 3             | 0     | 0            | 3         |   | 3     |
|              | Drug Death-<br>Poisoning+Disease | 0            | 0     | 0    | 0         | - | 3             | 1     | 0            | 4         | _ | 4     |
|              | Hypothermia-Exogenous            | 0            | 0     | 0    | 0         |   | 2             | 0     | 0            | 2         |   | 2     |
|              | Total =                          | 0            | 0     | 0    | <b>0</b>  |   | 10            | 1     | 0            | 11        |   | 11    |
|              | 10.01 =                          | U            | U     | U    | •         |   | .0            | •     | U            | • •       |   | • •   |
| ACCIDENT (T) | MVA-Pedestrian                   | 1            | 0     |      | 0         |   | 1             | 0     |              | 0         |   | 2     |
|              | Total =                          | 1            | 0     |      | 0         |   | 1             | 0     |              | 0         |   | 2     |
|              |                                  |              |       |      |           |   |               |       |              |           |   |       |
| HOMICIDE     | Asphyxia-Strangulation           | 1            | 0     |      | 1         |   | 0             | 0     | 0            | 0         |   | 1     |
|              | Sharp Instrument                 | 0            | 0     | 0    | 0         |   | 1             | 0     |              | 1         |   | 1     |
|              | Total =                          | 1            | 0     | 0    | 1         |   | 1             | 0     | 0            | 1         |   | 2     |
|              |                                  |              |       |      |           |   |               |       |              |           |   |       |
| NATURAL      | Cardiac-ASCVD-IHD                | 0            | 0     | 0    | 0         |   | 1             | 0     | 0            | 1         |   | 1     |
|              | Cardiac-Hypertension             | 0            | 0     | 0    | 0         |   | 2             | 1     | 0            | 3         |   | 3     |
|              | Drug-Death-Chronic Abuse         | 0            | 0     | 0    | 0         |   | 1             | 0     | 0            | 1         |   | 1     |
|              | GI Tract Disease                 | 0            | 0     | 0    | 0         |   | 1             | 0     | 0            | 1         |   | 1     |
|              | Infection-HIV-AIDS               | 0            | 0     | 0    | 0         |   | 3             | 0     | 0            | 3         |   | 3     |
|              | Infection-Lung                   | 0            | 0     | 0    | 0         |   | 1             | 1     | 1            | 3         |   | 3     |
|              | Total =                          | 0            | 0     | 0    | 0         |   | 9             | 2     | 1            | 12        |   | 12    |
|              |                                  |              | l     |      |           |   |               | 1     |              | T :       |   |       |
| SUICIDE      | Jump from Height                 |              | 1     |      | 1         |   | 0             | 0     | 0            |           |   | 1     |
|              | Poisoning-CO with no fire        | 0            | 0     |      | 0         |   | 0             | 1     | 0            | 1         |   | 1     |
|              | Train-Commercial                 |              |       |      |           |   | 0             | 1     | 0            | 1         |   | 1     |
|              | Total =                          | 0            | 1     | 0    | 1         |   | 0             | 2     | 0            | 2         |   | 3     |
|              | l Oct and Bismalla Day           |              |       |      |           |   |               |       |              |           |   |       |
| UNDETERMINED | Seizure Disorder-Post-<br>Trauma | 0            | 0     |      | 0         |   | 1             |       |              | 1         |   | 1     |
| UNDETERMINED | Undetermined                     | 0            | 0     |      | 0         |   | 1             |       |              | 1         |   | 1     |
|              | Total =                          | 0            | 0     | 0    | <b>0</b>  |   | 2             | 0     | 0            | 2         |   | 2     |
|              | iotai =                          | U            | U     | U    | U         |   |               | U     | U            |           |   |       |

<sup>\*</sup>Race: B=Black or African-American; W=White; O=Some other race

Table 31: Deaths Among Persons of Old Age

Certified deaths among persons of old age: manner of death by sex and race, >= 75 years old, 2006 (n=215)

| Manner   Age   Group   B   W   A/P   O   All Races   B   W   A/P   O   All Races   B   W   A/P   O   All Races   Accident*   75-79   1   1   0   0   2   0   0   2   0   0   9  | All<br>Cases |
|---|--------------|
| 80-84   | All<br>Races |
| 80-84   |              |
| S5-89   | 4            |
| 90-94   | 17           |
| 95-99   | 16           |
| 100-104   | 15           |
| Total =   12   24   0   0   36   5   17   0   0   22  | 5            |
| Accident (T)         75-79         1         1         0         0         2         0         0         0         0           (MVA)         80-84         0         0         0         0         0         0         1         0         0         0         1         0         0         1         0         0         0         1         0 <td><u>1</u></td>      | <u>1</u>     |
| (MVA)         80-84         0         0         0         0         0         1         0         0         1         0         0         1         0         0         1         0         0         1         0         0         1         0         0         1         0                               | <b>58</b>    |
| S5-89   | 1            |
| 90-94   | 2            |
| 95-99   | 0            |
| 100-104   | 0            |
| Total =   1   | 0            |
| Homicide  | 5            |
| 80-84         0 <td>0</td>              | 0            |
| S5-89   | 0            |
| 90-94   | 0            |
| 100-104   0   0   0   0   0   0   0   0   0   | 2            |
| Natural         Total =         1         0         0         1         1         0         0         1           Natural         75-79         9         10         0         0         19         19         6         0         0         25           80-84         14         7         1         0         22         11         5         1         0         17           85-89         12         11         0         0         23         11         9         0         0         20           90-94         4         4         0         0         8         6         2         0         0         8           95-99         0         1         1         0         2         1         1         0         0         2           100-104         0  | 0            |
| Natural         75-79         9         10         0         0         19         19         6         0         0         25           80-84         14         7         1         0         22         11         5         1         0         17           85-89         12         11         0         0         23         11         9         0         0         20           90-94         4         4         0         0         8         6         2         0         0         8           95-99         0         1         1         0         2         1         1         0         0         2           100-104         0<   | 0            |
| 80-84       14       7       1       0       22       11       5       1       0       17         85-89       12       11       0       0       23       11       9       0       0       20         90-94       4       4       0       0       8       6       2       0       0       8         95-99       0       1       1       0       2       1       1       0       0       2         100-104       0 <td>2</td>   | 2            |
| 85-89         12         11         0         0         23         11         9         0         0         20           90-94         4         4         0         0         8         6         2         0         0         8           95-99         0         1         1         0         2         1         1         0         0         2           100-104         0 <td>44</td>                            | 44           |
| 90-94         4         4         0         0         8         6         2         0         0         8           95-99         0         1         1         0         2         1         1         0         0         2           100-104         0   | 39           |
| 95-99         0         1         1         0         2         1         1         0         0         2         1         1         0         0         2         1         1         0         0         2         1         1         0         0         2         0 <td>43</td>             | 43           |
| 100-104         0 </td <td>16</td>      | 16           |
| Total =         39         33         2         0         74         48         23         1         0         72           Suicide         75-79         0         2         0                         | 4            |
| Suicide         75-79         0         2         0         0         2         0 <th< td=""><td>0</td></th<> | 0            |
| 80-84       0 <td>146</td>  | 146          |
| 85-89       0       0       0       0       0       2       0       0       2         90-94       0       0       0       0       0       0       0       0       0       0         95-99       0       0       0       0       0       0       0       0       0       0         100-104       0       0       0       0       0       0       0       0       0         Total =       0       2       0       2       0       2       0       0       2   | 2            |
| 90-94 0 0 0 0 0 0 0 0 0 0 0 0 0 0 0 0 0 0 0   | 0            |
| 95-99         0 <td>2</td>              | 2            |
| 100-104 0 0 0 0 0 0 0 0 0 0 0 0 0 0 0 0 0 0   | 0            |
| Total = 0 2 0 0 2 0 2 0 0 2   | 0            |
|   | 0            |
| Undetermined 7F70   0   0   0   0   0   0   0   0   0   | 4            |
| Undetermined         75-79         0         0         0         0         0         0         0         0         0         0         0           80-84         0                            | 0            |
|   | 0            |
|   |              |
| 90-94 0 0 0 0 0 0 0 0 0 0 0<br>95-99 0 0 0 0 0 0 0 0 0 0  | 0            |
| 100-104 0 0 0 0 0 0 0 0 0   | 0            |
| Total = 0 0 0 0 0 0 0 0 0 0 0   | 0            |

<sup>\* 54</sup> of the 58 Accidental Deaths involved a fall, usually while ambulating

# **Table 32: Deaths Among Children**

Certified (AJ) deaths among children by age group, cause & manner of death, 15 years old and younger, 2006 (n=46)

| Age Group<br>(years) | CaseCode                     | MANNER       | Number of cases |
|----------------------|------------------------------|--------------|-----------------|
| < 1                  | Blunt Force                  | HOMICIDE     | 1               |
|                      | Infection                    | NATURAL      | 1               |
|                      | Infection-Nervous System     | NATURAL      | 1               |
|                      | MVA-Occupant                 | ACCIDENT (T) | 1               |
|                      | Pregnancy-Complication       | ACCIDENT     | 1               |
|                      | Pregnancy-Complication       | NATURAL      | 1               |
|                      | Prematurity                  | NATURAL      | 1               |
|                      | SIDSOID-Classic              | UNDETERMINED | 2               |
|                      | SIDSOID-Disease              | UNDETERMINED | 1               |
|                      | SIDSOID-Not SIDS             | UNDETERMINED | 1               |
|                      | SIDSOID-Stressor             | UNDETERMINED | 11              |
|                      | Stillbirth                   | STILLBORN    | 1               |
|                      |                              | Total =      | 23              |
|                      |                              | _            |                 |
| 1-5                  | Blunt Force                  | HOMICIDE     | 3               |
|                      | Drug Death-Poisoning         | HOMICIDE     | 1               |
|                      | Heritable-Genetic-Congenital | NATURAL      | 2               |
|                      | Infection-Lung               | NATURAL      | 2               |
|                      | MVA-Bicyclist                | ACCIDENT (T) | 1               |
|                      | MVA-Pedestrian               | ACCIDENT (T) | 1               |
|                      | SIDSOID-Disease              | UNDETERMINED | 1               |
|                      | Undetermined                 | UNDETERMINED | 3               |
|                      |                              | Total =      | 14              |
|                      |                              |              |                 |
| 6-9                  | Blunt Force-Chop             | HOMICIDE     | 1               |
|                      | MVA-Occupant                 | ACCIDENT (T) | 2               |
|                      | MVA-Pedestrian               | ACCIDENT     | 1               |
|                      |                              | Total =      | 4               |
|                      | T                            | T            |                 |
| 10-15                | Fall-From moving object      | ACCIDENT     | 1               |
|                      | Heritable-Genetic-Congenital | NATURAL      | 2               |
|                      | Infection                    | NATURAL      | 1               |
|                      | MVA-Occupant                 | ACCIDENT (T) | 1               |
|                      |                              | Total =      | 5               |

# **Table 33: Deaths Caused by Drugs and Poisons**

Certified (AJ) deaths caused by drugs and poisons among accident and suicide deaths, 2006 (n=130)

| MANNER OF<br>DEATH | DRUGS/POISONS INVOLVED                                   | NUMBER OF<br>DEATHS |
|--------------------|--|---------------------|
| ACCIDENT           | Acetaminophen  | 1                   |
|                    | Acetaminophen and Alcohol                                | 1                   |
|                    | Alcohol and Oxycodone                                    | 1                   |
|                    | Alprazolam, Citalopram, and Hydrocodone                  | 1                   |
|                    | Amitriptyline, Nortriptyline, and Alprazolam             | 1                   |
|                    | Amitriptyline, Oxycodone and Morphine                    | 1                   |
|                    | Amphetamines   | 1                   |
|                    | Amphetamines, Opiates, Alcohol, and Cocaine              | 1                   |
|                    | Barbiturate, Benzodiazepines, and Opioids                | 1                   |
|                    | Carbon Monoxide  | 1                   |
|                    | Cocaine  | 51                  |
|                    | Cocaine and Ethanol                                      | 9                   |
|                    | Cocaine and Opiate                                       | 2                   |
|                    | Cocaine, Hydrocodone and Oxycodone                       | 1                   |
|                    | Cocaine, Methadone, and Benzodiazepines                  | 1                   |
|                    | Cocaine, Methamphetamine, and Alprazolam                 | 1                   |
|                    | Cocaine, Morphine and Ethanol                            | 1                   |
|                    | Cocaine, Opiates, Ethanol, and Amitriptyline             | 1                   |
|                    | Combined Toxic Effects of Prescription Medications       | 1                   |
|                    | Diazepam, Methylenedioxymethamphetamine, Paroxetine, and |                     |
|                    | Fentanyl   | 1                   |
|                    | Ethanol  | 4                   |
|                    | Ethanol and Multiple Prescription Medications            | 1                   |
|                    | Ethanol, Citalopram and Quetiapine                       | 1                   |
|                    | Meprobamate, Benzodiazepines, and Opiate                 | 1                   |
|                    | Methadone and Alprazolam                                 | 1                   |
|                    | Methadone and Benzodiazepines                            | 1                   |
|                    | Methadone and Morphine                                   | 1                   |
|                    | Methadone, Cocaine, and Alprazolam                       | 1                   |
|                    | Methamphetamine  | 2                   |
|                    | Methamphetamine and Ketamine                             | 1                   |
|                    | Mixed drug poisoning                                     | 1                   |
|                    | Morphine and Cocaine                                     | 1                   |
|                    | Morphine and Fluoxetine                                  | 1                   |
|                    | Morphine and Oxycodone                                   | 1                   |
|                    | Morphine, Methadone and Cocaine                          | 1                   |
|                    | Opiate   | 2                   |
|                    | Opiate and Ethyl Alcohol                                 | 2                   |
|                    | Opiates and Alprazolam                                   | 1                   |
|                    | Opiates and Citalopram                                   | 1                   |
|                    | Opiates and Cocaine                                      | 1                   |
|                    | Opiates and Ethanol                                      | 1                   |
|                    | Oxycodone  | 1                   |
|                    | Oxycodone, Hydrocodone, and Tramadol                     | 1                   |
|                    | Oxycodone, Hydrocodone, and Zolpidem                     | 1                   |
|                    | Oxycodone, Sertraline and Quetiapine                     | 1                   |
|                    | Prescription Medication Drug Reaction                    | 1                   |
|                    | Propoxyphene and Diazepam                                | 1                   |
|                    | Propoxyphene and Fluoxetine                              | 1                   |
|                    | Total =  | ·                   |

| SUICIDE | Amitriptyline   | 1  |
|---------|---|----|
|         | Automobile exhaust inhalation, Opiates and Alprazolam     | 1  |
|         | Carbon Monoxide   | 3  |
|         | Diphenhydramine   | 1  |
|         | Diphenhydramine and Acetaminophen                         | 1  |
|         | Ethylene Glycol Poisoning                                 | 3  |
|         | Ethylene glycol, Cocaine, and Ethanol                     | 1  |
|         | Hydrocodone, Oxycodone, Diazepam, Alprazolam, Quetiapine, |    |
|         | Cocaine and Ethanol                                       | 1  |
|         | Mixed drug overdose                                       | 1  |
|         | Mixed drug overdose (Temazepam and probably Insulin)      | 1  |
|         | Multiple opioids  | 1  |
|         | Oxycodone   | 1  |
|         | Probable Insulin Toxicity                                 | 1  |
|         | Total =   | 17 |

### Summary, Trends, and Emerging Issues

A brief summary of basic operational data for 2006 is as follows:

| nei | summary of basic operational data for 2006 is as follows.     |      |              |
|-----|---|------|--------------|
| •   | Total case reports received                                   | 2212 |              |
| •   | Non-human cases   | 8    |              |
| •   | Duplicate reports   | 3    |              |
| •   | Relics  | 3    |              |
| •   | Total human deaths reported                                   | 2198 |              |
| •   | Cased declined, natural death with certifier, or other county | 799  |              |
| •   | Cases accepted for full investigation and certification       | 1399 |              |
| •   | Natural deaths  | 761  |              |
| •   | Homicides   | 149  |              |
| •   | Suicides  | 77   |              |
| •   | Accidents (excluding traffic fatalities)                      | 245  |              |
| •   | Road-traffic related Accidental Deaths                        | 132  |              |
| •   | Undetermined manner of death                                  | 34   |              |
| •   | Stillborn   | 1    |              |
| •   | On-scene death investigations                                 | 890  | )            |
| •   | Bodies transported to the office                              | 1385 | ;            |
| •   | Cases certified without bodily examination by MD              | 130  | 1            |
| •   | External examination (Views + External Exams) by MD           | 436  | i            |
| •   | Complete autopsies by MD                                      | 921  |              |
| •   | Partial (Limited) Autopsies by MD                             | 0    | 1            |
| •   | Bodies examined by investigator, not MD                       | 138  |              |
| •   | Total bodies examined by MD or investigator                   | 1495 |              |
| •   | Certified death but autopsy performed at hospital             | 6    |              |
| •   | Cases submitted to GBI for toxicology                         | 1129 |              |
| •   | 2006 cases remaining unidentified as of 6/2007                | 2    |              |
| •   | Unclaimed bodies/remains                                      | 20   |              |
| •   | County burials on year 2005 cases                             | 32   |              |
| •   | Exhumations   | 0    |              |
| •   | Organ and tissue donations                                    | 7    | organ cases, |

7 organ cases, 50 tissue cases

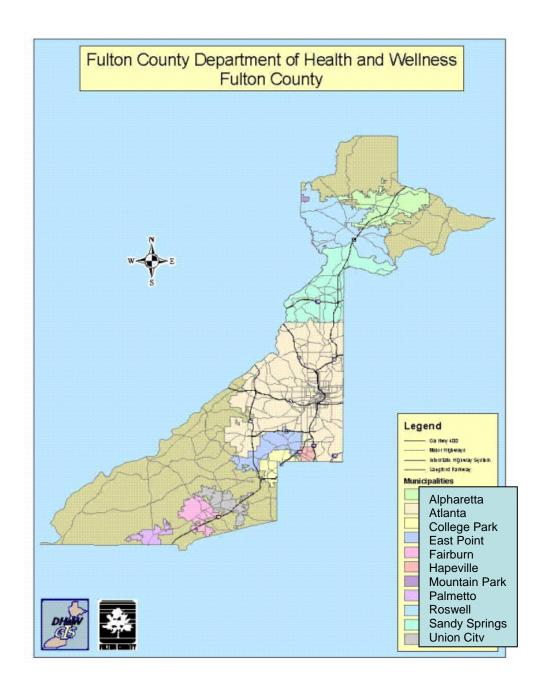
Starting in January 2006, FCMEO implemented the FCMED-X project (Appendix D) in collaboration with the Georgia Division of Public Health (GDPH). Fulton County MED-X was designed to track the investigation and status of deaths that may be due to potential bioterrorism agents or unusual emerging infectious diseases that may have public health importance. For routine bacteriologic laboratory tests, specimens were submitted to Grady Memorial Hospital; for other special tests, specimens were sent to the Georgia Public Health Laboratory and/or the Centers for Disease Control and Prevention - Infectious Disease Activity Branch. There were 5 FCMED-X cases identified in 2006.

The number of homicides and the homicide rate in 2006 remained relatively low compared with the past. For 2006 data, there were 149 homicide deaths. Consistent with past years, most homicides (76%) involve guns. The number and rate of suicide has remained more constant although other studies show in increasing rate in young people including minorities. Prior to the 1990s, suicides were committed with guns in about 65% of cases and by hanging or jumping in about 15% of cases, while in 2006, only 43% involved guns and 26% involved hanging or jumping. Most accidental deaths in the elderly are due to falls while ambulating or form other low places such as beds or chairs. Nearly one-half (46%) of accidental deaths that are not related to traffic accidents result from intoxications with prescribed drugs, illicit drugs, or poisons.

### **SECTION X: Appendices**

# APPENDIX A Map of Fulton County

(Source: Department of Health & Wellness, Fulton County Department of Health)



# APPENDIX B Fulton County Demographic Characteristics: 2005

United States | Georgia | Fulton County

**Fulton County, Georgia** 

Narrative Profile | Reference Map 2005 American Community Survey

**Data Profile Highlights:** 

**Note**: The 2005 American Community Survey universe is limited to the household population and excludes the population living in institutions, college dormitories, and other group quarters.

| General Characteristics - show more >>                             | Estimate     | Percent    | U.S.         | Margin of Error                         |
|--|--------------|------------|--------------|---|
| Total population   | 884,079      |            |              | ****                                    |
| Male   | 433,560      | 49.0       | 49.0%        | +/-383                                  |
| Female   | 450,519      | 51.0       | 51.0%        | +/-383                                  |
| Median age (years)   | 34.8         | (X)        | 36.4         | +/-0.1                                  |
| Under 5 years  | 69,441       | 7.9        | 7.0%         | +/-275                                  |
| 18 years and over  | 657,204      | 74.3       | 74.6%        | +/-402                                  |
| 65 years and over  | 65,796       | 7.4        | 12.1%        | +/-913                                  |
| One <u>race</u>  | 872,568      | 98.7       | 98.1%        | +/-2,499                                |
| White  | 427,951      | 48.4       | 74.7%        | +/-6,636                                |
| Black or African American  | 373,933      | 42.3       | 12.1%        | +/-2,772                                |
| American Indian and Alaska Native                                  | 2,017        | 0.2        | 0.8%         | +/-1,060                                |
| Asian<br>Native Hawaiian and Other Pacific Islander                | 36,434<br>83 | 4.1<br>0.0 | 4.3%<br>0.1% | +/-788<br>+/-138                        |
| Some other race  | 32,150       | 3.6        | 6.0%         | +/-6,512                                |
| Two or more races  | 11,511       | 1.3        | 1.9%         | +/-2,499                                |
| Hispanic or Latino (of any race)                                   | 66,252       | 7.5        | 14.5%        | ****                                    |
| Household population   | 884,079      | 7.0        | 14.070       | ****                                    |
| Group quarters population  | (X)          | (X)        | (X)          | (X)                                     |
| Average household size   | 2.54         | (X)        | 2.60         | +/-0.04                                 |
| Average family size  | 3.34         | (X)        | 3.18         | +/-0.07                                 |
| Total housing units  | 405,173      |            |              | ****                                    |
| Occupied housing units   | 348,350      | 86.0       | 89.2         | +/-4,812                                |
| Owner-occupied housing units                                       | 193,629      | 55.6       | 66.9         | +/-4,700                                |
| Renter-occupied housing units                                      | 154,721      | 44.4       | 33.1         | +/-6,444                                |
| Vacant housing units   | 56,823       | 14.0       | 10.8         | +/-4,812                                |
| Social Characteristics - show more >>                              | Estimate     | Percent    | U.S.         | Margin of Error                         |
| Population 25 years and over                                       | 584,042      |            |              | +/-511                                  |
| High school graduate or higher                                     | (X)          | 88.1       | 84.2%        | (X)                                     |
| Bachelor's degree or higher  | (X)          | 47.3       | 27.2%        | (X)                                     |
| Civilian veterans (civilian population 18                          | 52,024       | 7.9        | 10.9%        | +/-4,076                                |
| years and over)  | 0=,0= :      |            | . 0.0 70     | ,,,,,,,,,,,,,,,,,,,,,,,,,,,,,,,,,,,,,,, |
| Disability status (population 5 years and over)                    | 81,674       | 10.0       | 14.9%        | +/-6,019                                |
| Foreign born   | 103,360      | 11.7       | 12.4%        | +/-6,808                                |
| Male, Now married, except separated (population 15 years and over) | 155,453      | 46.3       | 55.9%        | +/-6,189                                |
| Female, Now married, except separated                              |              |            |              |   |
| (population 15 years and over)                                     | 151,008      | 42.4       | 51.0%        | +/-5,859                                |
| Speak a language other than English at                             | 404 770      | 110        | 40 40/       | . / 7 477                               |
| home (population 5 years and over)                                 | 121,770      | 14.9       | 19.4%        | +/-7,177                                |
| Economic Characteristics - show more >>                            | Estimate     | Percent    | U.S.         | Margin of Error                         |
| In labor force (population 16 years and over)                      | 484,652      | 71.3       | 65.9%        | +/-5,638                                |
| Mean travel time to work in minutes (workers                       | 28.0         | (X)        | 25.1         | +/-0.8                                  |

| Not mortgaged (dollars)                                  | 528      | (X)     | 369     | +/-35           |  |
|--|----------|---------|---------|-----------------|--|
| With a mortgage (dollars)                                | 1,694    | (X)     | 1,295   | +/-43           |  |
| Median of selected monthly owner costs                   | •        | ` ,     | •       | ,               |  |
| Median value (dollars)                                   | 243,600  | (X)     | 167,500 | +/-7,046        |  |
| Owner-occupied homes                                     | 193,629  |         |         | +/-4,700        |  |
| Housing Characteristics - show more >>                   | Estimate | Percent | U.S.    | Margin of Error |  |
| individuals below poverty level                          | (^)      | 13.4    | 13.3    | (X)             |  |
| Individuals below poverty level                          | (X)      | 15.4    | 13.3    | (X)             |  |
| Families below poverty level                             | (X)      | 12.4    | 10.2    | (X)             |  |
| dollars)   | 35,795   | (X)     | 25,035  | +/-1,199        |  |
| Per capita income (in 2005 inflation-adjusted            |          |         |         |                 |  |
| Median family income (in 2005 inflationadjusted dollars) | 66,091   | (X)     | 55,832  | +/-2,663        |  |
| adjusted dollars)  | •        | ( )     | ,       | ,               |  |
| Median household income (in 2005 inflation-              | 52,465   | (X)     | 46,242  | +/-2,490        |  |
| 16 years and over)                                       |          |         |         |                 |  |

Source: U.S. Census Bureau, 2005 American Community Survey

Census Bureau Links: Home · Search · Subjects A-Z · FAQs · Data Tools · Catalog · Census 2000 · Quality · Privacy Policy · Contact Us

### USCENSUSBUREAU

Helping You Make Informed Decisions

#### Source:

http://factfinder.census.gov/servlet/ACSSAFFFacts? event=Search&geo id=& geoContext=& street=& county=fulton& cityTown =fulton& state=04000US13& zip=& lang=en& sse=on&pctxt=fph&pgsl=010 May 3, 2007

Explanation of Symbols:

| \*\*\*\*\* - The median falls in the lowest interval or upper interval of an open-ended distribution. A statistical test is not appropriate.

| \*\*\*\*\*\*\* - The estimate is controlled. A statistical test for sampling variability is not appropriate.

<sup>&#</sup>x27;N' - Data for this geographic area cannot be displayed because the number of sample cases is too small.

<sup>&#</sup>x27;(X)' - The value is not applicable or not available.

### APPENDIX C FCME VISION AND MISSION STATEMENT



### The Fulton County Government Vision, Mission, and Values are:

Vision: People, Families, Neighborhoods

Mission: To serve, protect, and govern in concert with local municipalities.

Values: People, customer service, ethics, innovation, resource management, equal opportunity.

### The Fulton County Medical Examiner Mission is:

To serve the citizens of Fulton County, the public, and the justice system, and to foster public health, safety, and well-being by conducting death investigation in accordance with the law and professional standards.

### The Fulton County Medical Examiner Vision is:

Guiding Philosophy: Death Investigation uses knowledge, experience, skill, and technology, and when performed with intellectual honesty, fosters truth, justice, health, and safety.

*Purpose*: We strive to safeguard personal liberty and public well-being.

Goals: Relying upon knowledge, experience, skill, professionalism, technology, and evidentiary principles, we will conduct death investigation that is above reproach and worthy of the public trust. Judges, attorneys, and juries will understand our work and testimony and will use it to find the truth. Our work will assist in bringing the culpable to appropriate and expedient justice; in vindicating the wrongly accused; in advancing knowledge; and in safeguarding the public. The public will be informed and educated through our work. The courts, media, and public will understand and appreciate the value of our work. Every person affected by our work will know that it is done with integrity and that outcomes based on our work will be fair, just, and appropriate.

### APPENDIX D FCMED-X

FCMED-X is the Fulton County Medical Examiner's version of MED-X, a program developed in New Mexico and advocated by the CDC for use by medical examiners and coroners. MED-X is designed to track the investigation and status of deaths that may be due to potential bioterrorism agents or unusual or emerging infectious diseases that may have public health importance. In short, MED-X cases would qualify for investigation because they are "suspicious" or "unusual."

Investigators (in conjunction with pathologists) determine whether a case qualifies as a MED-X case by evaluating whether certain symptoms (abdominal pain) or signs (such as bloody diarrhea) existed, or whether a certain pathologic syndrome (such as diffuse alveolar damage) is present.

The symptoms and signs that result in a case qualifying as a MED-X case are:

- <u>Fever of 100.4 degrees or higher</u> without a known cause, or a subjective perception of high fever voiced by the decedent or a caretaker. Usually, high fevers such as this are caused by bacterial infectious agents.
- <u>Acute onset of encephalopathy or new onset seizures</u>. This involves acute mental status changes such as lethargy, confusion, disorientation, delirium, or coma that is unexplained or acute onset of tonic-clonic seizures associated with the fatal illness. Meningitis may be one explanation for these findings.
- Acute onset of flaccid paralysis or polyneuropathy. This involves loss of voluntary symmetric power in muscles or symptoms that seem to involve many nerves. Especially if the paralysis is descending (starts in upper body and works downward), this may involve unusual viral infections or botulism.
- Acute respiratory symptoms such as productive cough associated with fever. These include shortness of breath, chest pain when breathing, coughing up blood, coughing up sputum with foul odor. These may be caused by bronchitis, bronchiolitis, pneumonia, or other upper airway infections caused by bacteria, viruses, and other infectious agents.
- New onset of jaundice. This involves conditions in which the skin or whites of the eyes suddenly turn yellow or yell-green. It usually indicates liver damage, which may be caused by infectious agents such as hepatitis viruses.
- <u>Acute watery or bloody diarrhea.</u> This involves acute onset of watery diarrhea or grossly bloody stools without evidence of longstanding blood in the stools (melena). E coli, anthrax, clostridia, and other bacterial agents may be involved.
- New rash or soft tissue infection. This may involve any type of rash that may be flat (macular), bumpy (papular), blister like (vesicular), pimple like (pustular), hemorrhagic (pethechial or purpura-like), or unexplained soft tissue lesion that is scab-like, abscess-like, or red and inflamed and extending deep into skin or soft tissue. A variety of viral and bacterial agents can cause these findings.
- <u>Unexplained death in person less than 50 years of age with pre-autopsy information suggestive of infectious disease.</u>

It is <u>not</u> the goal of MED-X for FCME to investigate all deaths possibly resulting from infections, but rather, only those that meet the specific criteria designed to evaluate possible bioterrorism agents and important emerging infections (such as bird flu, perhaps). It is also <u>not</u> the intent of MED-X for FCME to conduct investigations and autopsies on cases that could and should be managed by performance of an autopsy by the hospital.

Thus, a FCMED-X case will be investigated as an "accept jurisdiction" case by FCME and be brought in as a "suspicious" or "unusual" case if:

- Case investigation discloses that one or more of the FCMED-X symptoms, signs, or syndromes exists in the case, and
- Death occurs outside of medical care or in an emergency room **before** necessary diagnostic specimens have been obtained, and
- A specific diagnosis has not been made by at the hospital/health care facility

For all other deaths possibly qualifying as a MED-X case but occurring under medical care in a hospital or other medical care facility, it would be the operating policy of the FCME to recommend to the institution that they approach the family to seek permission to perform an autopsy and perform one if needed to determine the cause of death. When possible, we would decline jurisdiction in such cases unless we really suspect a bioterrorism agent which would make the case a possible homicide. When dilemmas occur regarding such cases, the case medical examiner should be consulted to assist in decision making.

A case may be determined to be a MED-X case in one of two ways:

- An investigator and/or pathologist recognizes that one more of the symptoms or signs existed in the decedent, or
- The pathologist recognizes at or after autopsy that one of the pathologic syndromes (such as diffuse alveolar damage) existed in the decedent.

The FCME Medical Epidemiologist is responsible for working with the case medical examiner to ensure appropriate specimen collection, transport to appropriate labs, and follow up on lab testing results and public health reporting.