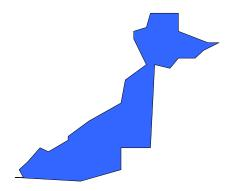
# 2015 Annual Report



# Fulton County Medical Examiner



Prepared by:

Michele T. Stauffenberg, MD Deputy Chief Medical Examiner

March 2016

## **Preface**

This Annual Report would not be possible without the dedication and professionalism of the employees who worked for the Fulton County Medical Examiner in Atlanta, Georgia during the time period covered by this report. They are:

#### Administrative and Support Personnel

John M. Cross, Chief Administrative and Investigative Officer Paul Desamours, Operations Manager Barbara Pringle-Smalls, Administrative Coordinator Simone Murphy, Medicolegal Transcriptionist Lynnette Redding, Medicolegal Transcriptionist Karleshia Bentley, Records and Documents Supervisor Genavieve Howard, Customer Service Sharon Cooper, Customer Service Shirley Gleaton, Administrative Assistant

#### **Medical Examiners**

Randy Hanzlick, MD, Chief Medical Examiner
Michele T. Stauffenberg, MD, Deputy Chief Medical Examiner
Michael M. Heninger, MD, Associate Medical Examiner
Karen E. Sullivan, MD, Associate Medical Examiner
Melissa A. Pasquale, MD, Associate Medical Examiner
Colin Hebert, MD, Forensic Pathology Fellow
Christy Cunningham, DO, Forensic Pathology Fellow

#### **Investigative Staff**

Mark Guilbeau, PhD, Senior ME Investigator/Forensic Anthropologist Tami Sedivy-Schroder, Senior ME Investigator
Mike Alsip, ME Investigator
Mary Beth Hauptle, DDS, ME Investigator, Forensic Odontologist
Betty Honey, ME Investigator
Julie Magee, ME Investigator
Mark Ruffin, ME Investigator
Jon Hager, ME Investigator
Laura Salm, ME Investigator
Dumonder "Reda" Dawson, ME Investigator
Clinton Harbin, ME Investigator
James Bartlett, ME Investigator

#### Forensic Technical Support

Charles Love, Forensic Technician Supervisor
Angie McCray, Forensic Technician Assistant Supervisor
Carlos Evans, Forensic Technician Assistant Supervisor
Kathy Robinson, Forensic Technician
Filomena Fernandes, Forensic Technician
Candice Dalton, Forensic Technician
Artemus Barnes, Forensic Technician
Glenda Washington, Forensic Histotechnologist
Mary Burgess, Medicolegal Photographer
Chefrene Gory, Medicolegal Photographer
Michael Parks, Morgue Attendant

#### Facility Assistant

Carlo Harper

Without the above individuals, quality investigation of deaths in Fulton County would not occur, and neither would professional communication with the many agencies and members of the public who are impacted when a death occurs. These employees also care for and maintain a modern facility in which death investigations may be professionally conducted with respect for the dead and at which members of the public, legal, and law enforcement communities can effectively conduct their business.

I thank the Fulton County Medical Examiner employees— each and every one— for their dedication, excellence, and professional quality death investigations conducted for the citizens of Fulton County. We are proud to be a death investigation center fully accredited by the National Association of Medical Examiners, and one which also has a fully-accredited forensic pathology fellowship training program for physician pathologists.

It is hoped that the information in this report may be useful to public health, public safety, and other policy and program planners who strive to improve the safety and quality of life. Additional data may be available for specialized studies that go beyond the general data presented in this report.

The medical examiner's office and its personnel "speak for the dead" and our office is a place where "death delights to serve the living." It is with a true sense of civic duty and public service that we conduct our death investigations for the community.

It is now 2016 and this Annual report is for calendar year 2015. It is not uncommon for some death cases to take many months to finalize because of extensive testing or the need for investigative information that takes time to obtain. The Report itself takes time to prepare, and must be done while we carry on our usual activities and death investigations, which also take the time of our staff.

Michele T. Stauffenberg, MD Deputy Chief Medical Examiner March 30, 2016

# **TABLE OF CONTENTS**

Preface	2
Section I. Introduction	5
Section II. All Reported Cases	8
Section III. Manner of Death: Homicide	10
Section IV. Manner of Death: Suicide	11
Section V. Manner of Death: Accident	13
Section VI. Manner of Death: Motor Vehicle Accident	15
Section VII. Manner of Death: Undetermined	16
Section VIII. Manner of Death: Natural	17
Section IX. Graphic Depictions of Basic Case Load and Case Type	19
Section X. Special Topics	20
Deaths among Children20Deaths caused by Drugs and Poisons22Deaths among the Homeless22Deaths among the Elderly23Procedural Summary23Comparisons with the Past24General Trends and Comments25	
Ocherar Frences and Comments	

NOTE: Rather than providing large numbers of Tables, Graphs, and Figures, data are presented with overall summary tables. These lists can be used to identify data which may be of interest for more in-depth study. More detailed data can be provided by FCME if release of such data is compliant with applicable laws, policies, and procedures.

## SECTION I. INTRODUCTION

The Fulton County Medical Examiner (FCME) serves all non-federal, incorporated and unincorporated areas within Fulton County. In 2015, these areas include nearly all of the City of Atlanta, Alpharetta, Chattahoochee Hills, College Park, East Point, Fairburn, Hapeville, Johns Creek, Milton, Mountain Park, Palmetto, Roswell, Sandy Springs, Union City, Unincorporated Fulton County, and other areas served by special law enforcement agencies such as MARTA and college police forces. The FCME does not serve the few areas of Federal property within the county such as the Federal Penitentiary which arranges for its own investigations. Some deaths occurring on state property are investigated by the GBI. Under the provisions of the Georgia Death Investigation Act, FCME investigates deaths that are suspected or known to have resulted from external causes such as injury or poisoning, and deaths that are sudden, unexpected, and not explained with a reasonable degree of medical probability. Other selected types of death are also investigated such as those occurring while a person is in custody of law enforcement agencies.

The County covers 529 square miles and has an estimated population of about 996,319. Countywide, the population is about 46.7% white, 44.3% black, 6.7% Asian, and 7.6% Hispanic/Latino (estimates for July 1, 2014 www.census.gov).

The laws describing the duties of medical examiners in Georgia are contained mostly in Official Code of Georgia Annotated, Title 45, Chapter 16, The "Georgia Death Investigations Act." The types of death required to be reported to the medical examiner include:

- Violence (injury)
- Casualty (accident)
- Suicide
- Suddenly when in apparent good health
- When unattended by physician (no doctor who can sign the death certificate)
- Suspicious or unusual
- Children under 7 if death is unexpected or unexplained
- Executions pursuant to death penalty (these do not occur in Fulton County)
- Inmate of state hospital or state, county, or city penal institution
- Admitted to hospital unconscious and dying within 24 hours without regaining consciousness

Decisions about autopsies are not mandated and are left to the discretion of the medical examiner. As can be seen, the laws are general enough that jurisdiction may be accepted in a wide variety of cases that are not otherwise specified in law, such as sudden death while under anesthesia, which may be considered to be "sudden and unexpected" or "unusual."

When a death is reported to FCME, the case is either **accepted** (AJ) or **declined** (DJ). If a case is accepted, it means that the medical examiner will be signing the death certificate (certifying the death). A case is **declined** for one of two reasons:

- The incidents leading to death did not occur in Fulton County
- The death need not have been reported and there is a physician who is willing to sign the death certificate.

#### A case is **accepted** if:

- It meets the criteria specified by law as described above, and
- The incident leading to death occurred in Fulton County, or
- If the place of incident or onset of fatal events is unknown, the death occurred or the dead body was found in Fulton County

The case medical examiner (forensic pathologist) generally uses one of four approaches to certify a death (obtain information to complete the death certificate):

- **Signout**. The death certificate is signed without examining the body.
- **View**. A cursory examination is performed to further evaluate the case and rule out trauma or the need for further in-depth examination. A few simple case notes may be prepared.
- External examination. Formal external examination with a dictated report of the examination, usually including toxicology or chemistry tests as well.
- **Autopsy**. Complete autopsy with dictated report. A **limited dissection** (partial autopsy) is sometimes performed if:
  - -there is expressed objection to autopsy or significant health or safety risks exist for staff, and,
  - -a complete autopsy need not be performed.

There are basic general "rules" for classifying manner of death:

- Natural deaths are due solely or nearly totally to disease and/or the aging process.
- Accident applies when an injury or poisoning causes death and there is little or no evidence that the injury or poisoning occurred with intent to harm or cause death. In essence, the fatal outcome was unintentional.
- **Suicide** results from an injury or poisoning as a result of an intentional self-inflicted act committed to do self harm or cause the death of one's self.
- **Homicide** occurs when death results from a volitional act committed by another person to cause fear, harm, or death. Intent to cause death is a common element but is not required for classification as homicide (more below). It is to be emphasized that the classification of homicide for the purposes of death certification is a "neutral" term and neither indicates nor implies *criminal* intent, which remains a determination within the province of legal processes.
- **Undetermined** or "could not be determined" is a classification used when the information pointing to one manner of death is no more compelling than one or more other competing manners of death, in thorough consideration of all available information.

In general, when death involves a combination of natural processes and external factors, such as injury or poisoning, preference is given to the non-natural manner of death.

#### **Budget and Staff**

The current operating budget is \$4.1 million for year 2016. The FCME staff consists of 36 employees including 5 full-time physician medical examiners, 11 investigators, 6 administrative support staff, 3 administrators, 10 forensic technicians and morgue support staff, and 1 facility support staff. We also have two forensic pathology physicians in training positions funded by Emory University School of Medicine.

## **General Response**

When a death is reported to FCME, the case is assigned a sequential case number. Basic information is obtained on all cases reported. Investigators, in consultation with the on-call medical examiner as needed, make decisions about whether the case should be accepted or declined, if death scene investigation is required, and whether or not the body need be transported to the Fulton County Medical Examiner's Center. The on-call medical examiner then makes decisions about the type of examination to be conducted and the extent of additional testing to be performed. Usually, bodies transported to FCME are returned to the family and funeral home within 24 hours or less if the body has been officially identified.

For further information about FCME, please see our website at http://www.fultoncountyga.gov/fcme-home.

For further information about medical examiners and death investigation, please see the website of the National Association of Medical Examiners at <a href="https://netforum.avectra.com/eweb/DynamicPage.aspx?Site=NAME">https://netforum.avectra.com/eweb/DynamicPage.aspx?Site=NAME</a>

## **Data Source and Analyses**

The data herein are derived from the HOMER (<u>Holds Our Medical Examiner Records</u>) Access database. In 2015, there were 2546 deaths reported to the office. Seven of these records were non-human remains. Thus, after excluding these 7 records from data analysis, there were a total of 2539 unique human death cases for this report.

## **Race/Ethnicity Categories**

Categorizing Race/Ethnicity of decedents has become more difficult because of a growing mixed-race population and because of personal preferences in how Race/Ethnicity is reported by family members.

For our database purposes, we assign race as follows:

B = Black or African American

W = White/Caucasian

WH = White Hispanic/Latino BH = Black Hispanic/Latino

H = Hispanic/Latino

AS = Asian

PI = Pacific Islander

NA = Native American/Eskimo

Thus, for tabulation of Hispanic/Latino decedents, cases coded as WH, BH, or H would be used.

# SECTION II. ALL REPORTED CASES

**Table 1**. Number of cases Accepted (AJ) and Declined (DJ) by Manner of death (n=2,546)

Jurisdiction	Manner of Death	Frequency	Percent
	ACCIDENT		
AJ	(Not Traffic Fatalities)	337	21.1
	ACCIDENT		
	(Traffic Fatalities)	105	6.6
	HOMICIDE	157	9.8
	NATURAL	854	53.5
	SUICIDE	115	7.2
	UNDETERMINED	28	1.8
	STILLBORN*	6	
	Total =	1596	100
DJ		950	37.3
AJ		1596	62.7
TOTAL		2546	100

<sup>\*</sup>Six stillborn cases were reported to the office or examined by our office. The manner of death is generally not determined by our office, and the total number of cases accepted does not reflect these cases.

**Table 2**. Manner of death by Procedure, cross-tabulated for Accepted (Certified) Cases only (n=1,596)

		Total			
MANNER	Autopsy	External PM Exam	Signout	View	
ACCIDENT*	256	41	39	1	337
ACCIDENT (T)**	89	10	5	1	105
HOMICIDE	155	0	2	0	157
NATURAL***	415	265	84	90	854
SUICIDE	114	1	0	0	115
UNDETERMINED	27	0	1	0	28
Total =	1056	317	131	92	1596

<sup>\*</sup> Non traffic-related accidents, includes 2 Limited Examinations

<sup>\*\*</sup> Traffic-related accidents

<sup>\*\*\*</sup> Includes 2 Limited Examinations

**Table 3.** Police Jurisdiction for Non-Natural Manners of death (n=742)

Police Jurisdiction	TOTAL Non- Natural	ACCIDENT	ACCIDENT (Traffic)	HOMICIDE	SUICIDE	UNDETERMINED
Alpharetta	21	16	1		4	
Atlanta	444	209	47	115	56	17
College Park	30	9	7	9	2	3
Chattahoochee Hills	4	2			1	1
East Point	17	7	2	4	4	
Fairburn	11	6	3	2		
Fulton County	59	15	21	14	7	2
Hapeville	4	2	1		1	
Johns Creek	20	10			10	
Milton	10	4	3		2	1
Palmetto	4	2		2		
Roswell	46	24	9	1	11	1
Sandy Springs	44	21	4	3	14	2
Union City	13	1	3	6	2	1
Total Above	727	328	101	156	114	28
Other or Unspecified *	15	9	4	1	1	
All Cases =	742	337	105	157	115	28

<sup>\*</sup> Includes other police jurisdictions such as MARTA, College Campus Police, other states, and nearby counties.

# **SECTION III. Homicides (n= 157)**

Homicides	
Case Code	Number
Asphyxia-Blunt	1
Asphyxia-Compression	1
Asphyxia-Strangulation	3
Blunt Force	7
Fire death	2
Gun-Handgun	23
Gun-Not Specified	93
Gun-Pistol	9
Gun-Revolver	4
Gun-Rifle	2
Gun-Shotgun	1
Jump from Height	1
Malnourishment-Neglect	1
Sharp Instrument	3
Sharp Instrument-Knife	4
Treatment Complication	1

# Homicides: Age, Race, Sex

	<=10	11-20	21-30	31-40	41-50	51-60	61-70	71+	?	Total
WM		1	1	3	1	2				8
WF	1					1				2
BM	3	19	45	23	20	11	2	2		125
BF	1	3	6	3	2		2	1	1	19
HM			1	1					1	3
HF										
AM										
AF										
Other										
Total	5	23	53	30	23	14	4	3	2	157

<sup>(1)</sup> Age was unknown in 2 cases

- Guns are involved in 84% of homicides
- 92% of homicide victims were black/African American
- 87% of homicide victims were male
- 80% of homicide victims were black males, 72% of which were 40 years of age or younger, and 36% of which were in their 20s
- Although the type of gun was not specified in 93 cases, most of those involved handguns

# SECTION IV. Suicides (n= 115)

Suicides	
Case Code	Number
Multiple	1
Asphyxia-Compression	1
Asphyxia-Hanging	34
Asphyxia-Hanging-Decapitation	1
Asphyxia-Strangulation	1
Asphyxia-Suffocation	5
Drug Death-Poisoning	5
Drug Death-Poisoning+Disease	5
ETOH/RX	1
Gun-Handgun	16
Gun-Not Specified	1
Gun-Pistol	16
Gun-Revolver	12
Gun-Rifle	3
Gun-Shotgun	3
Hemorrhage-Cather removal	1
Jump from Height	4
MVA-Pedestrian	2
Poisoning-CO with no fire	1
Sharp Instrument	1
Sharp Instrument-Scissors	1

# Suicides: Age, Race, Sex

	<=10	11-20	21-30	31-40	41-50	51-60	61-70	71+	?	Total
WM		2	9	8	7	10	6	2		44
WF		1	1	1	4	5	3	2		17
BM		3	10	9	3	2	3	3		33
BF		1	4	2	2	1	1	1		12
НМ		2		1		1				4
HF						1	1			2
AM						1				1
AF		1						1		2
Other										
Total		10	24	21	16	21	14	9		115

- 44% of suicides involved guns (the most common method)
- Suicide by hanging or other asphyxia was the next most common method (37%)
- 9% of suicides were in persons 20 years of age or younger
- 53% of suicides involved white decedents and 39% involved black decedents
- 71% of suicide victims were male

# SECTION V. Non-Vehicular Accidents (n= 337)

Accidents (Non-Traffic)							
Case Code	Number						
Asphyxia-Blunt-Mechanical	2						
Asphyxia-Café Coronary	3						
Asphyxia-Compression	1						
Asphyxia-Hanging	2						
Asphyxia-Overlaying	2						
Asphyxia-Positional	4						
Asphyxia-Suffocation	2						
Blunt Force	3						
Burn-ClothingFire	1						
Burn-Mattress Fire	1						
Cardiac-ASCVD-IHD	5						
Cardiac-Hypertension	2						
Drowning-Pool/Spa	2						
Drowning-Tub	3						
Drug Death-Adverse Effect	1						
Drug Death-Poisoning	119						
Drug Death-Poisoning+Disease	67						
Drug Death-Poisoning+Injury	2						
Electrical	2						
Explosion	1						
Fall	1						
Fall- Down Steps	8						
Fall-From Height	8						
Fall-Standing Height	66						
Fire death	5						
Gun-Handgun	1						
Hyperthermia-Exogenous	1						
Hypothermia-Exogenous	10						
Illicit/ETOH	1						
Infection-Lung	1						
MVA-MotorcyclistDriver	1						
MVA-Occupant	1						
MVA-OffRoad-GolfCart	1						
Penetrating Injury NOS	1						
Poisoning-CO with no fire	2						
Train-Commercial	4						

# Non-Vehicular Accidents: Age, Race, Sex

	<=10	11-20	21-30	31-40	41-50	51-60	61-70	71+	?	Total
WM		3	29	23	20	21	8	14	1	119
WF	1		5	5	2	14	7	24		58
BM	4	1	10	14	21	23	19	9		101
BF	7		3	3	5	9	5	11		43
HM	2		2	1	2	1	1			9
HF								1		1
AM	1		1	1						3
AF								2		2
Other						1				1
Total	15	4	50	47	50	69	40	61	1	337

- The most common cause of accidental deaths was drugs and poisons which accounted for 56% of accidental deaths. Many of these deaths are due to overdose/poisoning with heroin or other opiates.
- Falls from standing height, usually among elderly persons, was the second most common cause of accidental death (25%)
- 18% of accidental deaths were among persons 71 years of age or older.
- In general, the number of accidental deaths rose with age, and the rate is higher in males than females.
- Heroin is the leading cause of drug-related accidental death in Fulton County in 2015.

# **SECTION VI. Motor Vehicle Accidents (n= 105)**

Motor Vehicle Accidents								
Case Code	Number							
Asphyxia-Compression	1							
MVA-Bicyclist	4							
MVA-Driver	44							
MVA-MoPedDriver	1							
MVA-MotorcyclistDriver	11							
MVA-Occupant	14							
MVA-Pedestrian	29							
Train-Commercial	1							

# Motor Vehicle Accidents: Age, Race, Sex

	<=10	11-20	21-30	31-40	41-50	51-60	61-70	71+	?	Total
WM	1	1	3	1	3	5	3	4		21
WF	1	2				2	3	2		10
BM		2	11	13	9	5	6	5		51
BF		1	6	4	1	2	2	1		17
НМ		1	3	1						5
HF				1						1
AM										
AF										
Other										
Total	2	7	23	20	13	14	14	12		105

- Drivers were the most common type of traffic fatality, followed by pedestrians
- 23% of drivers were intoxicated with alcohol
- 21% of pedestrians were intoxicated with alcohol
- In 2010 through 2012, there were less than 90 traffic fatalities per year in Fulton County. In 2013 through 2015, the number per year has been between 100 and 110. The largest number in the past 25 years was 157 (in 1998). The population has increased during that time so the rate of traffic fatalities has decreased significantly.

# SECTION VII. Undetermined Manner of Death (n= 28)

Undetermined					
Case Code	Number				
Asphyxia-Compression-MVA	1				
Blunt Force	1				
Cardiac-ASCVD-IHD	1				
Drowning-Tub	1				
Drug Death-Poisoning	2				
Drug Death-Poisoning+Disease	1				
SIDSOID-Both	1				
SIDSOID-Stressor	9				
Train-Commercial	1				
Undetermined	10				

# **Undetermined Manner of Death: Age, Race, Sex**

	<=10	11-20	21-30	31-40	41-50	51-60	61-70	71+	?	Total
WM	1			1	1		1			4
WF			1	1		2	1			5
BM	6					1	1		1	9
BF	4		1	1	1			1		8
НМ										
HF										
AM										
AF										
Other									2	2
Total	11		2	3	2	3	3	1	3	28

- 36% of deaths with undetermined manner are sudden unexplained deaths among infants
- 36% of deaths with undetermined manner are classified that way because a cause of death could not be determined, such as in cases with decomposed or skeletal remains
- The other 28% are cases in which differentiation between two or more possible manners of death could not be made (such as suicide versus accident)
- SIDSOID deaths are sudden, unexplained infant deaths. "Stressor" means that there was
  possibly some contributing external factor such as bed sharing. "Classic" means that there
  were no possible contributory causes identified. "Not SIDS" means that a cause was not
  clearly identified but the circumstances were inconsistent with "sudden infant death syndrome."
  "Both" means that there was a stressor and some evidence of a disease condition, but one that
  would not normally be fatal.

- Of the 11 deaths in the under age 10 category, all were infants (< age 12 months or 1 year).
- The number of SIDSOID deaths has decreased in the last few years, and the number of asphyxia deaths in infants has increased, likely due to the classification of some of these infant deaths as accidental when there is suspicion of overlay.

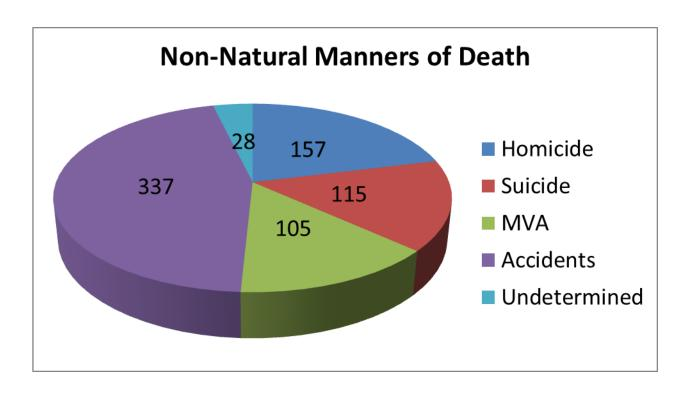
# **SECTION VIII.** Deaths due to Natural Causes (n=854)

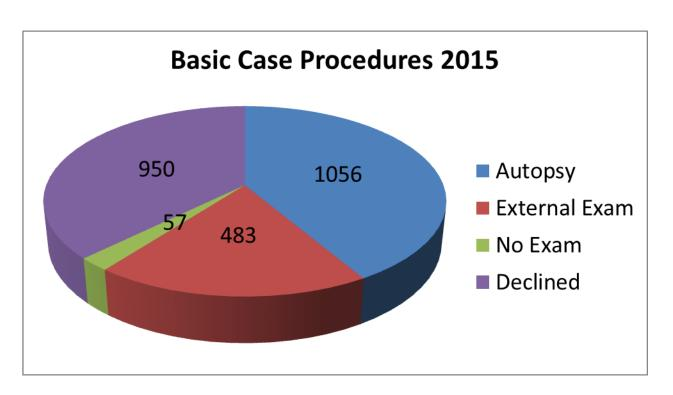
Natural Causes					
Case Code	Number				
Aneurysm Rupture	5				
Aorta Dissection	3				
Asphyxia-Cyst	1				
Autoimmune Disease	3				
Cardiac	21				
Cardiac-Anomaly	6				
Cardiac-ASCVD-IHD	172				
Cardiac-Cardiomyopathy	7				
Cardiac-Hypertension	286				
Cardiac-Infarct NOS	1				
Cardiac-Valvular	1				
Dementia-NOS	4				
Diabetes	18				
Diabetes-IDDM	4				
Diabetes-Ketoacidosis	22				
Diabetes-NIDDM	2				
Drug-Death-Chronic Abuse	46				
Endocrine Disease	1				
Fall-Standing Height	1				
Fracture-Pathologic	1				
GI Tract Disease	10				
Hematologic Disorder	2				
Hepatobiliary Disease	5				
Heritable-Genetic-Congenital	6				
Infection	4				
Infection-Genitourinary	1				
Infection-HIV-AIDS	10				
Infection-Lung	16				
Infection-Nervous System	1				
Infection-TB	1				
Neoplasm	40				
Nervous System	4				

Natural Causes					
Case Code	Number				
Nervous System- Stroke	5				
Nervous System-Hemorrhage	6				
Nervous System-Hemorrhage-HBP	13				
Nonspecific Natural	39				
Obesity	3				
Pancreatitis	1				
Pregnancy-Complication	1				
Psychiatric Disorder	5				
Pulmonary	1				
Pulmonary-Asthma	9				
Pulmonary-COPD	18				
Renal Disease	4				
Sarcoidosis	2				
Seizure Disorder	4				
Seizure Disorder-Idiopathic	9				
Skeletal Disorder	2				
Stillbirth	3				
Thromboemboli	18				
Treatment Complication	6				

- 494 (58%) of natural deaths were due to heart disease and/or hypertension
- These 854 deaths represent about 10% of all natural deaths occurring in the county and typically include deaths which occur outside of health care facilities, deaths due to previously undiagnosed conditions, and deaths in which there is no physician to certify the death. Contrary to what many people think, the most common type of death investigated by the medical examiner is sudden natural death, not homicide or suicide. In fact, natural deaths outnumber homicides, suicides, and accidental deaths combined.

**SECTION IX.** Graphic Depictions of Basic Case Load and Case Type



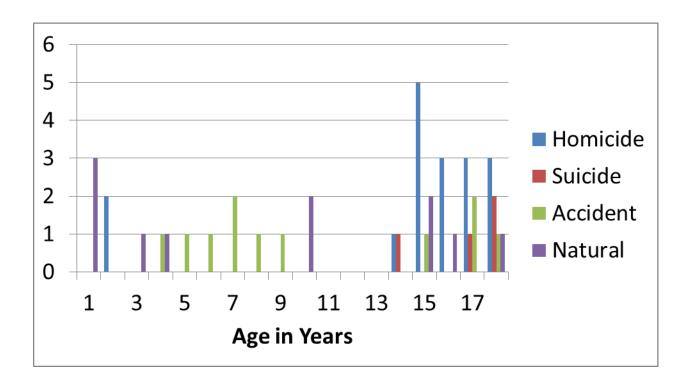


# **SECTION X. Special Topics**

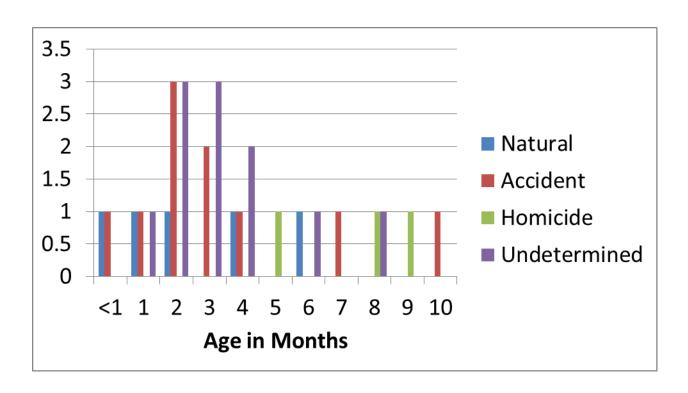
# Deaths of Children Age 1 through 18 years

	<= 10 years old	Cause	11-18 years old	Cause
Homicide	2	Blunt Force (1) Asphyxia (1)	15	Gun (15)
Suicide			4	Hanging (1) Gun (2) Asphyxia (1)
Accident	5	Hanging (1) Drowning (2) Drug/poison (1) Gun (1)		
MV Accident	2	Passenger (2)	4	Driver (3) Pedestrian (1)
Natural	7	Cardiac disease (1) Inherited or Congenital (2) Lung disease (2) Nervous system disease (1) Treatment complication (1)	4	GI tract disease (1) Lung infection (1) Diabetes (1) Seizure disorder (1)
Undetermined				
Total	16		27	Total 43

# Childhood Deaths, Age Distribution and Manner of Death



# Infant Deaths, Age Distribution and Manner of Death



# **Drug-Caused Deaths**

In 2015, there were 337 accidental deaths and 190 (56%) of these were due to alcohol and/or drugs. The numbers of cases involving some of these drugs are shown in the Table below. The numbers do not add to 190 because often times, more than one drug is involved in causing the death of a given person. Ethanol is often present with other drugs. 73 deaths were due, at least in part, to prescription or controlled drugs.

Drug	Number of Cases
Heroin	81
Cocaine	67
Fentanyl	57
Ethanol	55
Amphetamine/amphetamines	28
Oxycodone	26
Morphine/opiates (some of these may be heroin)	25
Alprazolam	25
Methamphetamine	23
Methadone	10
Hydrocodone	10
Diazepam	9
Diphenhydramine	3
Quetiapine	3
Acetaminophen	2
Sertraline	1
Citalopram	1

#### Comments:

- Heroin remains a serious concern and is currently responsible for the highest number of substance-related deaths. It may be detected alone or with fentanyl.
- Cocaine remains the second most common substance implicated in deaths caused by drugs.
- Methamphetamine continues to be seen in deaths in Fulton County, although traditionally it has been more of a problem in rural areas.
- Drug deaths result not only from use of illicit substances, but prescription and over-thecounter drugs as well.

# **Deaths Among the Homeless**

There were 48 deaths among persons reported to be homeless, for which jurisdiction was accepted. 14 deaths were due to natural causes, 27 deaths were accidental, 2 were homicides, 1 was a suicide, and the manner of death was undetermined in 4 cases. Eight (8) accidental deaths involved cold exposure. The other accidental deaths involved drugs or alcohol (11) and motor vehicle accidents (8). Age ranged from 26 to 76 years with an average of 53 years, although one individual had an unknown age. 41 (85%) were males and 37 (77%) were black.

# **Deaths Among the Elderly**

Of the 1596 deaths certified by the medical examiner in 2015, 414 (26%) were persons age 66 years or older. 71 were accidental (mostly falls), and there were 6 homicides, 12 suicides, 20 traffic fatalities, and 1 case of undetermined manner. The most common manner of death was natural (304 cases) which amounted to 73% of deaths in the elderly age group.

# **Procedural Summary**

A brief summary of basic operational data for 2015 is as follows:

וסווכ	summary of basic operational data for 2013 is as follows.	
•	Total case reports received	2546
•	Non-human cases	7
•	Duplicate reports	0
•	Relics	0
•	Total human deaths reported	2539
•	Cased declined, natural death with certifier, or other county	950
•	Cases accepted for full investigation and certification	1596
•	Natural deaths	854
•	Homicides	157
•	Suicides	115
•	Accidents (excluding traffic fatalities)	337
•	Road-traffic related Accidental Deaths	105
•	Undetermined manner of death	28
•	Stillborn	6
•	On-scene death investigations	995
•	Bodies transported to the office	1548
•	Cases certified without bodily examination by MD	57
•	External examination (Views + External Exams) by MD	483
•	Complete autopsies by MD	1052
•	Partial (Limited) Autopsies by MD	4
•	Bodies examined by investigator, not MD	83
•	Total bodies examined by MD or investigator	1622
•	Certified death but autopsy performed at hospital	3
•	Cases submitted for toxicology	1346
•	2015 cases remaining unidentified	5
•	County burials on year 2015 cases	23
•	Exhumations	0
•	Cornea/eye donor cases	37
•	Tissue donor cases	31
•	Organ donor cases	16

# **Comparison with the Past, Manners of Death 1988-2015**

			Traffic	Other
Year	Homicides	Suicides	Fatalities	Accidents
1988	243	76	147	182
1989	275	98	149	193
1990	252	85	130	159
1991	237	87	104	161
1992	219	105	109	156
1993	244	86	128	171
1994	233	86	151	170
1995	211	78	124	171
1996	235	99	139	190
1997	185	81	122	170
1998	188	73	157	222
1999	183	100	127	207
2000	172	76	143	192
2001	171	87	125	265
2002	203	83	125	221
2003	181	79	113	276
2004	159	90	137	240
2005	145	78	130	262
2006	149	77	132	245
2007	182	86	121	275
2008	156	84	119	255
2009	129	86	111	233
2010	146	101	80	266
2011	126	98	76	239
2012	135	102	89	234
2013	141	119	102	268
2014	154	106	101	332
2015	157	115	105	337

## Comparisons with the Past, Examinations Performed 1997-2015

Year	Total Cases	Certified	Autopsies	External Exams*	Scenes**	Total Bodies Examined***
1997			•			
	2109	1380	812	160	776	1180
1998	2234	1497	966	248	888	1424
1999	2199	1407	885	304	842	1357
2000	2098	1349	784	331	832	1331
2001	2014	1361	831	355	885	1406
2002	2063	1326	843	302	930	1322
2003	2298	1312	860	412	960	1554
2004	2254	1324	874	310	883	1312
2005	2171	1322	887	369	896	1427
2006	2212	1401	921	436	890	1495
2007	2238	1403	1002	365	921	1482
2008	2271	1386	940	303	894	1420
2009	2371	1418	893	456	856	1441
2010	2477	1416	910	367	848	1414
2011	2337	1299	868	338	780	1321
2012	2241	1315	832	391	825	1313
2013	2429	1454	952	442	1032	1511
2014	2594	1583	1027	525	1084	1635
2015	2545	1596	1052	483	995	1622

For additional information, go to <a href="http://www.fultoncountyga.gov/fcme-statistical-information">http://www.fultoncountyga.gov/fcme-statistics</a>. Go to <a href="http://www.fultoncountyga.gov/fcme-special-reports-and-registries">http://www.fultoncountyga.gov/fcme-special-reports-and-registries</a> for previous years' annual reports.

#### **General Trends**

- The homicide rate is highest among the black population, vs. other populations
- The suicide rate is highest among males, vs. females
- Most homicides are committed with guns, usually handguns
- Nearly half of suicides are committed with guns
- Most accidental deaths are due to drug overdoses or falls (mainly in the elderly)
- Nearly half of cases of undetermined manner of death involve children under the age of 10. This number has
  decreased in recent years. Many cases that used to be certified as due to SIDS or SUID with undetermined
  manner are now being certified with asphyxia as cause of death, manner accident.
- More than half of natural deaths are due to hypertension and/or coronary artery disease
- The most common drug that causes death is heroin. Cocaine and alcohol deaths are also seen frequently.
- Prescription drugs are implicated in many drug-caused deaths in addition to illicit drugs

<sup>\*</sup> Indicates external exams plus views \*\* Indicates on-site scene investigation

<sup>\*\*\*</sup> Indicates cases in which body was examined by an investigator and/or medical examiner

#### **Comments**

The services provided by the Fulton County Medical Examiner go far beyond the routine duties of conducting death investigations. Some of these other services include:

- Testifying in Court Cases
- Participating on Child Fatality Review Teams
- · Giving Lectures and Training Sessions
- Providing a Forensic Pathology Fellowship Training Program
- Providing Death Investigation Internships and Clerkships
- Instructing Pathology Residents in Forensic Pathology
- Serving on State and National Committees and Advisory Boards
- Reporting Notifiable Conditions to the Health Department
- Reporting Applicable Deaths to Federal Agencies such as the Consumer Product Safety Commission and FDA
- Reporting drug-caused deaths to the DEA High Intensity Drug Trafficking Area (HIDTA) program
- Reporting applicable deaths to the Georgia Violent Death Reporting System (GVDRS)
- Reporting childhood deaths to the Child Fatality Review Team and District Attorney
- Reporting traffic fatalities to the Fulton County Solicitor
- Reporting homicide victims to the Fulton County District Attorney
- Preparing Scientific Articles and Research Papers for publication in medical and scientific journals
- Participating in National Organizations and their Activities
- Preparing Press Releases
- Maintaining an Office Website
- Developing In-house Databases
- Reporting Unidentified Decedents to NCIC and the NamUs Unidentified Decedent Reporting System
- Providing Forensic Pathology and Death Investigation Experience to Medical Students at Morehouse School of Medicine, Emory University School of Medicine, and other Medical Institutions
- Participating in Studies and Programs Conducted by the Centers for Disease Control and Prevention
- Participating with federal entities, such as the National Commission on Forensic Science